# **User instructions**

## **ArcSource Outdoor 16 MC**

The product generates coloured light by means of high power LEDs. The product was designed for exterior use and it is ideal for locations where signaling, directional or effect lighting is required.



## 1.Attention

#### Consider the respective national norms during installation of the unit!

Do not install the unit near an open flame.

Avoid using the unit in locations subject to possible impacts.

Do not attempt to dismantle or modify the unit.

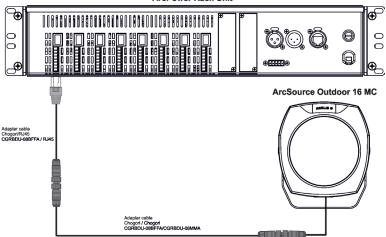
Do not install the module in badly ventilated location

Avoid looking directly into the LED light beam at close range.

## 2.Installation

The ArcSource Outdoor unit can be connected to the ArcPower Rack Unit, ArcPower 24 Outdoor, ArcPower 48 Outdoor, ArcPower 192 Outdoor, ArcZone DRS. See their user manuals for full details of mains power requirements and DMX operation.

Example of installation:



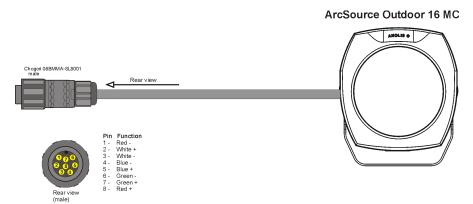
Number of connected ArcSource Outdoor 16 MC to the one LED output of the LED driver:

1 unit for ArcPower 24 Outdoor

3 units for ArPower 48 Outdoor, ArcPower 192 Outdoor, ArcZone DRS, ArcPower Rack Unit Note: Use the T-connector Chogori 8-pin (optional accessories) for multiply units installation.

#### **Connections:**

1. ArcSource Outdoor 16 MC



2. Adapter cable Chogori -RJ45 (it is not a standard part of delivery), for indoor use only

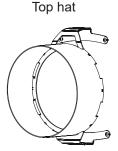
Chogon (temale) 08BFFA-SL8001		Rear view			Arc	Power
Rear view	Pin         Function           1 -         Red -           2 -         White +           3 -         White -           4 -         Blue -           5 -         Blue +           6 -         Green -           7 -         Green +           8 -         Red +	Wire Blue/white Brown/white Green/white Green Orange Orange	1 - 2 - 3 - 4 - 5 - 6 - 7 -	Function Red + Green + Blue + White + Red - Green - Blue - White -	Wire Orange/white Orange Blue/white Blue/white Green Brown/white Brown/white	

3. Adapter cable Chogori -Chogori (it is not a standard part of delivery)

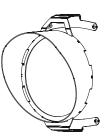


The ArcSource Outdoor unit can be arranged in any position orientation. LED module body is mounted on a steel "U" bracket for " tilt" adjustment, after adjusting desired inclination, secure the LED module bode by means of the Allen key 6. For fastening the unit on the wall (truss etc) serves 3 apertures in the U-bracket.

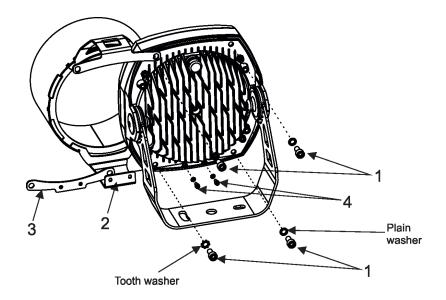
## Top hat (half top hat) installation



Half top hat



- 1. Unscrew the four socket head screws 6x10 (1) in the ArcSource Outdoor 16 MC housing and slide the top hat (2) onto ArcSource outdoor 16 MC.
- 2. Screw the holder (3) to the top hat (2) by means of the two screws (4) with tooth washers
- 3. Secure the top hat on the fixture with four socket head screws 6x10(1).



## **3.Technical specifications**

Max input current per colour: Maximum power consumption: Compatible power supplies :

Max. surface temperature: Operating ambient temp.range: Cooling system: LED device: Number of RGBW multichips: Beam angle: Typical Lumen maintenance: LED life expectancy: Protection factor: Construction: Body+ "U" bracket transparent cover Weight: Connection plug: Connection cable:

Dimensions (mm)

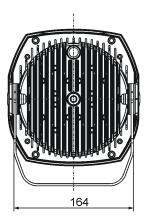
700 mA 36 Watts ArcPower 24 Outdoor, ArcPower 48 Outdoor, ArcZoneDRS ArcPower Rack Unit, ArcPower 192 Outdoor 70°C@+45°C -20°C/+45°C convection 4 x high power RGBW multichip LED 4 7°, 24°, 34°, 42°x7°, 7°x42° 70%@ 60,000 hours minimum 60,000 hours IP 67

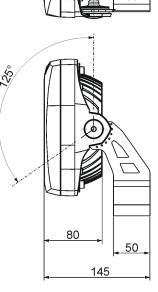
High-pressure die cast aluminium tempered glass 2.8 kg Chogori 08BMMA-SL8001 (male) LiYY 8xAWG22 UL Style 2517/CSA O.D. 6,70mm; L=0.5m

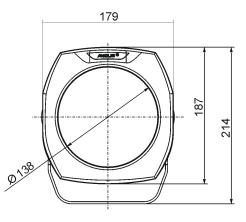
Ø27

Q<sub>13</sub>

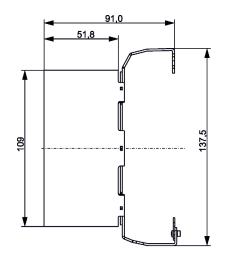
9

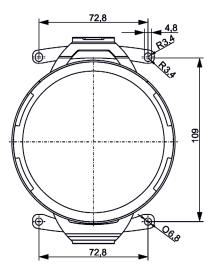




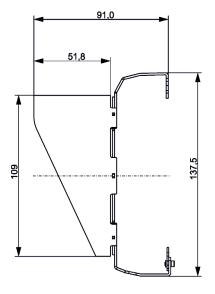


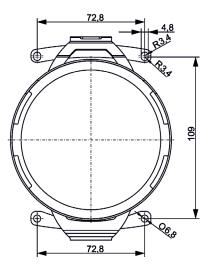
Top hat



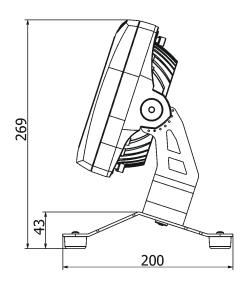


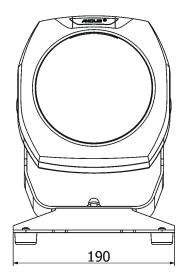
Half top hat





Floor stand





## 4. Accessories

1x Connector Chogori CGRBDU-08BFFA (female), IP67

## 5. Optional Accessories

(P/N 13051960) Adapter cable CGRBDU-08BFFA/ CGRBDU-08BMMA, L=3m, IP67
(P/N 13051966) Adapter cable CGRBDU-08BFFA/RJ45, L=0.25m, for indoor use only
(P/N 13051938) T-connector Chogori 8-pin, IP67
(P/N 10980290) Top Hat ArcSource Outdoor 16 MC
(P/N 10980291) Half Top Hat ArcSource Outdoor 16 MC
(P/N 10980279) Floor stand for ArcSource Outdoor 16 MC
(P/N 10980327) Pole Clamp for ASO 16/24/48MC, 63-80mm
(P/N 10980325) Pole Clamp for ASO 16/24MC, 63-80mm
(P/N 10980326) Pole Clamp for ASO 16/24MC, 63-80mm
(P/N 10980326) Pole Clamp for ASO 16/24MC, 80-105mm
(P/N 10980331) Tenon Adaptor for ASO 16/24/48MC 64-80mm
(P/N 10980329) Tenon Adaptor for ASO 16/24MC 64-80mm
(P/N 10980330) Tenon Adaptor for ASO 16/24MC 80-106mm
(P/N 10980334) Land Spike for ASO 16/24MC