


PRODUCT GUIDE 2018



ANOLIS was established to design and manufacture high-quality LED lighting products.

Since its conception, ANOLIS has gone from strength to strength, producing a constantly expanding range of products with a well balanced mix of innovation, imagination and experience. This, together with state-of-the-art lighting technology, has created a market leading range.

Reliability is the first priority. ANOLIS uses only the best components and precision manufacturing techniques, ensuring that the brand offers all the benefits associated with LED lighting: extreme efficiency, long life, low maintenance and low heat.

By combining these characteristics with industry-standard dimensions and flexible control options, true specifier-class lighting systems can be created.

ANOLIS products can be seen in a wide variety of applications worldwide, and is embraced by many market sectors including architectural, commercial, industrial, transport, retail, domestic and entertainment lighting.

From discreet white colour-controlled accent lighting to full RGBW building illumination, ANOLIS products present lighting designers and architects with creative solutions for the most demanding client requirements.

All ANOLIS products meet the relevant product directives and bear the CE mark. Most also bear the ETL mark, and approval for the remaining products is currently pending.

Maintaining a close working relationship with the leading component manufacturers ensures that ANOLIS stays at the forefront of the ever-evolving LED market. New technologies are constantly allowing higher output and greater efficiency which continues to open up new market opportunities.

ANOLIS is the professional choice - both now and for the future.



ANOLIS ADVANTAGES

As the global LED lighting market is currently growing at a phenomenal rate, there are many choices for today's lighting designers and installers. When considering LED lighting, it is important to choose a manufacturer who can provide the quality of both the product and level of service to ensure the required results are achieved. Anolis is able to offer the highest quality of product, supported by a global distribution network to ensure service levels to match.

- Anolis manufactures all of its LED products from the highest quality components available. Working closely with the world's leading component suppliers ensures the reliability and consistency required by today's wide range of lighting projects.
- Anolis LED products are designed, tested and manufactured at our state of the art European manufacturing facility in the Czech Republic. Complete control over all stages of the manufacturing process combined with a vigorous testing process ensures the highest level of quality control, giving designers and specifiers the confidence to choose Anolis.
- Keeping all stages of the manufacturing process in house allows Anolis to respond rapidly to custom products. The in-house Design and R&D team are able to work closely with clients to produce custom designed products for the most challenging projects.
- Anolis is able to offer a complete LED solution manufacturing both LED luminaries as well as the LED drivers and controllers ensuring
 a matched system is available for the widest range of applications.
- Anolis custom software is utilized in all Anolis drivers to constantly monitor LED performance, drive currents continually adjusted to ensure optimum performance of LEDs ensuring the maximum benefits of LED technology are achieved at all times.
- Anolis products are covered by all relevant technology patents, meaning they can be specified with the utmost confidence.
- Anolis products meet or exceed internationally recognized standards including CE, *ETL/UL, and SELV giving peace of mind to designers, specifiers and installers.
- * (Anolis is continually developing its product range therefore please check individual products for conformity)



ANOLIS LED GREEN STATEMENT

Governments and lighting professionals worldwide all agree that the recent advances in LED technology hold tremendous potential to conserve energy on a global scale.

Until recently LED light sources have been restricted to specialty applications, due to their poor overall light output however LEDs have progressed greatly and are now able to compete with conventional lighting technology in virtually all applications.

Today's advanced LED lamp sources are often capable of being five or more times as efficient than incandescent and halogen lamp sources, and exceed the efficiency of most fluorescent technologies. LED based technology continues to be the fastest developing technology within the lighting industry.

It is not only low power consumption that makes LED lighting environmentally acceptable. Generally they have much longer lifetimes than conventional sources which translates to lower maintenance and replacement costs meaning less waste as they are inherently free of mercury and other harmful elements. In short, low voltage energy efficient LED lighting systems help lighting professionals make ecologically-sound design choices today, while promising to have a greater positive impact on the future environment.

Currently it is estimated that up to 20% of global electricity production is consumed by lighting! LED lighting technology offers lighting specifiers, designers and architects the ability to make a real difference for tomorrow.

Government directives have already been introduced around the world effectively beginning the phasing out of inefficient incandescent and halogen light sources. NOW is the time to choose LED lighting solutions.





Divine ArcPad ArcSource Integral











- ArcPad[™] Xtreme ► **Pg. 10**
- ArcPad 94[™] Integral ► Pg. 11





ArcSource[™] 96 Integral ► **Pg. 14**









Divine[™] 160 RGBW, PW, SW

The Anolis Divine[™] 160 is a high-performance 440W luminaire with phenomenal light output that can be used for a variety of architectural lighting scenarios including the application of dynamic colour changing effects to building exteriors and façades, or illuminating complete areas with subtle CCT controllable white light. The Divine[™] is available in numerous configuration options including optics for flood or accent lighting. RGBW, SmartWhite or PureWhite in a variety of colour temperatures combined with different mounting options and accessories make Divine[™] a truly flexible solution.

E C E KOHS IP67

TECHNICAL SPECIFICATIONS:

ELECTRICAL

Input Voltage Typical Power Consumption In Rush Current

OPTICAL

Light Source Colour Variants

Beam Angle

Lumen Output Delivered Projected Lumen Maintenance

CONTROL

Display

Wireless DMX (Option) Interface Protocol Control System Operating Modes Programs / Functions / Features Settings / Addressing Power Supply

PHYSICAL

Width x Height x Depth Weight Housing

Finish Options Cables / Connections

Mounting Method Adjustability Protection Factor IK Rating Cooling System Operating Ambient Temperature Operating Temperature Total Heat Dissipation 100-277V AC 50/60 Hz 440W +/-10% 20A Cold start, 25 °C ambient, full load 115 VAC; 30A Cold start, 25 °C ambient, full load 230 VAC

40 x Multichip LEDs

RGBWW (WW-3200K), RGBNW (NW-4000K), RGBEW (CW-6500K), PW (2700K, 4000K, 6600K), SW (2700-8200K) Red/Green/Blue/White, Pure White, Smart White RGBW: 16°, 24°, 41° PW, SW: 13°, 25°, 39° 11836lm (RGBCW 16° CW-6500K, all LEDs on full) 60,000 hrs (L70@ 25°C / 77°F)

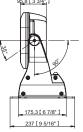
LCD Display (Inside Integrated Junction Box) Chassis Mounted LCD Display (optional) Lumen Radio CRMX Technology USITT DMX512, RDM, 0-10V (for Single Color Variants) ArcControl range or any Third Party Controllers DMX, Standalone Editable Program: 1 (up to 40 steps) Via LCD Display Integrated


463 x 314 x 175/237 mm (18.2 x 12.4 x 6.9/9.3 in) 14.5 kg / 32 lbs High Pressure Die-Cast Aluminium Body Tempered Glass Silver (Standard), Black/White/Custom RAL (cost option) Integrated Junction Box w/Terminal Block Recommended: Li9YC11Y Cable 3xAWG16+1x(2xAWG24) Surface Mount, Flush (J-Box), C-Clamp (for side connection only) +35°/ -90° IP67 / Suitable For Wet Locations IK10 Convection -20°C / +40°C (-4°F / +104°F) +75°C @ Ambient +40°C (+167°F @ Ambient +104°F) 1500 BTU/h (calculated)



DIMENSIONS mm (in):







CERTIFICATION Listings

ACCESSORIES

ETL / cETL, CE, RoHS

ORIES Surfa

Surface Mount Adaptor (included) Top Hat Half Top Hat Wire Guard/Anti-Glare C-Clamp Adaptor Barn Door Module Set of Rubber Feet

<u>Divine, ArcPad, ArcSource Integral</u>

Divine[™] 60 UV

The Anolis Divine[™] 60 UV is a breakthrough in true UV illumination - a 180 Watt all-LED luminaire providing superb UV output levels at 365nm. Precision UV-stable components are housed in an IP67 rated casing with flexible mounting options enabling rapid installation, making it perfect for themed environments and events of all types. Perfectly suited for both indoor and outdoor environments, the Divine[™] 60 UV is an ideal choice for theme parks, attractions, leisure facilities and entertainment events requiring a true UV 'black light' effect.



TECHNICAL SPECIFICATIONS:

ELECTRICAL

Input Voltage Typical Power Consumption In Rush Current

OPTICAL

Light Source Wave Length Beam Angle Projected Lumen Maintenance

CONTROL

Display

Wireless DMX (Option) Interface Protocol Control System Operating Modes Programs / Functions / Features Settings / Addressing Power Supply

PHYSICAL

Width x Height x Depth Weight Housing

Finish Options Cables / Connections

Mounting Method Adjustability Protection Factor IK Rating Cooling System Operating Ambient Temperature Operating Temperature Total Heat Dissipation

CERTIFICATION

Listings

100-277V AC 50/60 Hz 180W +/-10% 20A Cold start, 25 °C ambient, full load 115 VAC; 30A Cold start, 25 °C ambient, full load 230 VAC

60 x UV LEDs 365nm (peak) 38° 16,000 hrs (L70@ 25°C / 77°F)

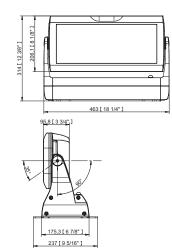
LCD Display (Inside Integrated Junction Box) Chassis Mounted LCD Display (optional) Lumen Radio CRMX Technology USITT DMX512, RDM, 0-10V ArcControl range or any Third Party Controllers DMX, Standalone Editable Program: 1 (up to 40 steps) Via LCD Display Integrated


463 x 314 x 175/237 mm (18.2 x 12.4 x 6.9/9.3 in) 14.5 kg / 32 lbs High Pressure Die-Cast Aluminium Body Tempered Glass Silver (Standard), Black/White/Custom RAL (cost option) Integrated Junction Box w/Terminal Block Recommended: Li9YC11Y Cable 3xAWG16+1x(2xAWG24) Surface Mount, Flush (J-Box), C-Clamp (for side connection only) +35°/ -90° IP67 / Suitable For Wet Locations IK10 Convection -20°C / +40°C (-4°F / +104°F) +75°C @ Ambient +40°C (+167°F @ Ambient +104°F] 680 BTU/h (calculated)

ETL / cETL, CE, RoHS



DIMENSIONS mm (in):





ACCESSORIES

Surface Mount Adaptor (included) Top Hat Half Top Hat Wire Guard/Anti-Glare C-Clamp Adaptor Set of Rubber Feet Adaptor Black Glass

ArcPad[™] Xtreme

ArcPad[™] Xtreme is a special fixture with two independent LED modules. LEDs are densely populated, providing extremely bright light output. The fixture is completely silent due to the convection cooling. The IP67 rating means it can be used for exterior installations.

ArcPad[™] Xtreme is an ideal fixture for illuminating large buildings and landscapes, thanks to the high light output of the LED modules. The unique combination of RGBW LED colours delivers a stunning light quality, not seen in other competitive products on the market.

E C C C A IP67

TECHNICAL SPECIFICATIONS:

ELECTRICAL

Input Voltage Typical Power Consumption

OPTICAL

Light Source Colour Variants

Beam Angle Lumen Output Delivered

Projected Lumen Maintenance

CONTROL

Display Wireless DMX (Option) Interface Protocol Control System Operating Modes Programs / Functions / Features Settings / Addressing Power Supply

PHYSICAL

Width x Height x Depth Weight Housing

Finish Options Cables / Connections Mounting Method Adjustability Protection Factor Cooling System Operating Ambient Temperature Operating Temperature

CERTIFICATION

Listings

100-240V AC 50/60 Hz (CE), 100-277V AC 50/60 Hz (US) 590W +/-10%

188 x High Power LEDs RGBWW (WW-3200K), RGBCW (CW-6500K), PW (3200K, 4300K, 6500K), SW (3200-6500K) Red/Green/Blue/White, Pure White, Smart White, Custom Array 10°, 23°, 44°, 14°x26° 16108Im (RGBCW 10° CW-6500K, all LEDs on full) 29354Im (PW 10° 3200K) 77.000 hrs (L70@ 25°C / 77°F)

No Display

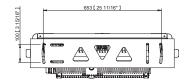
Lumen Radio CRMX Technology USITT DMX512, RDM ArcControl range or any Third Party Controllers DMX, Master/Slave, Standalone Editable Program: 3 (up to 68 steps each) Via RDM communicator or Robe Universal Interface (RUNIT) Integrated (standard), Extended (EPS optional, not for US)

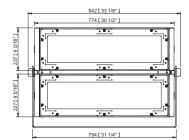
842 x 551 x 248 mm (33.15 x 21.7 x 9.76 in) 57 kg / 125.7 lbs High Pressure Die-Cast Aluminium Body Tempered Glass Silver (Standard), Black/White/Custom RAL (cost option) Li9YC11Y Cable 3xAWG16+1(2xAWG24), Junction Box Yoke +95°/ -5°, LED Modules and PSU +/-180° IP67 / Suitable For Wet Locations Convection -20°C / +40°C (-4°F / +104°F) +85°C @ Ambient +40°C [+185°F @ Ambient +104°F]

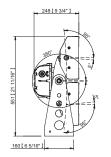
ETL / cETL, CE, RoHS



DIMENSIONS mm (in):







ACCESSORIES

Junction Box (included) Gasket Cable Grommet M2O (included) Barn Doors Top Hat Half Top Hat

PG 2018 | www.anolis.eu

ArcPad[™] 94 Integral

ArcPad[™] 94 Integral is an LED outdoor fixture, LEDs are densely populated producing a high light output. ArcPad[™] 94 Integral is an ideal fixture to illuminate tall buildings and structures. The RGBW LED configuration delivers stunning light quailty not seen in other competitive products on the market.



TECHNICAL SPECIFICATIONS:

ELECTRICAL

Input Voltage Typical Power Consumption

OPTICAL

Light Source Colour Variants

Beam Angle Lumen Output Delivered

Projected Lumen Maintenance

CONTROL

Display Wireless DMX (Option) Interface Protocol Control System Operating Modes Programs / Functions / Features Settings / Addressing Power Supply

PHYSICAL

Width x Height x Depth Weight Housing

Finish Options Cables / Connections Mounting Method Adjustability Protection Factor Cooling System Operating Ambient Temperature Operating Temperature

CERTIFICATION

Listings

100-240V AC 50/60 Hz (CE), 100-277V AC 50/60 Hz (US) 300W +/-10%

94 x High Power LEDs RGBWW (WW-3200K), RGBCW (CW-6500K), PW (3200K, 4300K, 6500K), SW (3200-6500K) Red/Green/Blue/White, Pure White, Smart White, Custom Array 10°, 23°, 44°, 14°x26° 8054Im (RGBCW 10° CW-6500K, all LEDs on full) 14677Im (PW 10° 3200K) 77,000 hrs (L70@, 25°C / 77°F)

No Display

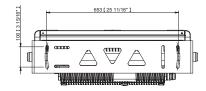
Lumen Radio CRMX Technology USITT DMX512, RDM ArcControl range or any Third Party Controllers DMX, Master/Slave, Standalone Editable Program: 3 (up to 68 steps each) Via RDM communicator or Robe Universal Interface (RUNIT) Integrated (standard), Extended (EPS optional, not for US)

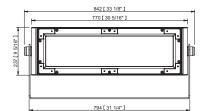
842 x 353 x 271 mm (33.15 x 13.9 x 10.67 in) 39 kg / 86 lbs High Pressure Die-Cast Aluminium Body Tempered Glass Silver (Standard), Black/White/Custom RAL (cost option) Li9YC11Y Cable 3xAWG16+1(2xAWG24), Junction Box Yoke +/-55°, LED Module and PSU +/-180° IP67 / Suitable For Wet Locations Convection -20°C / +40°C (-4°F / +104°F) +85°C @, Ambient +40°C [+185°F @, Ambient +104°F]

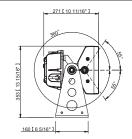
ETL / cETL, CE, RoHS



DIMENSIONS mm (in):







ACCESSORIES

Junction Box (included) Gasket Cable Grommet M2O (included) Barn Doors Top Hat Half Top Hat

ArcPad[™] 48

The ArcPad[™] 48 has been designed to produce a range of rich saturated colours and colour changing effects as well as the full range of white light for wall-washing, spot lighting, and many architectural lighting applications. Remote power and electronics mean ArcPad[™] 48 can be installed with confidence in the most inaccessible installations. With an extremely high output to physical size ratio and high IP rating ArcPad[™] 48 is a truly versatile lighting tool.

TECHNICAL SPECIFICATIONS:

ELECTRICAL

Input Voltage Typical Power Consumption

OPTICAL

Light Source Colour Variants

Beam Angle Lumen Output Delivered

Projected Lumen Maintenance

CONTROL

Display Power Supply

PHYSICAL

Width x Height x Depth Weight Housing

Finish Options

CERTIFICATION

Listings

ACCESSORIES

Cables / Connections Mounting Method Adjustability Protection Factor IK Rating Cooling System Operating Ambient Temperature Operating Temperature

IP67 IK10 Convection

48V DC

60W +/-10%

No Display

1.8 kg / 4 lbs

Tempered Glass

Mounting Plate

Pan +/-45°, Tilt +60°/ -90°

48 x High Power LEDs

13°, 26°, 45°, 13°x38°

2522lm (PW 13° 3000K)

60,000 hrs (L70@ 25°C / 77°F)

ArcPower 48, ArcPower Rack Unit, DRS

High Pressure Die-Cast Aluminium Body

243 x 140 x 120 mm (9.57 x 5.51 x 4.72 in)

SW (3000-6500K), R, G, B, A

2784Im (RGBCW 13° CW-6500K, all LEDs on full)

-20°C / +40°C (-4°F / +104°F) +70°C @ Ambient +25°C (+158°F @ Ambient +77°F)

Silver (Standard), Black/White/Eustom RAL (cost option)

LiYY 8xAWG22 - 0.5m Lona (1.64ft) - Choaori IP67 Connector

RGBWW (WW-3000K), RGBCW (CW-6500K), PW (3000K, 4000K, 6500K),

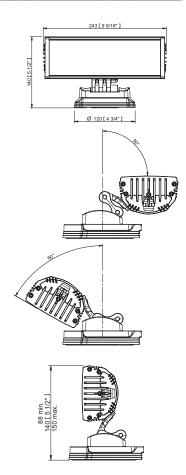
Red/Green/Blue/White, Pure White, Smart White, Red, Green, Blue, Amber

CE, RoHS

Connector Chogori 8-pin (Female) (included) Barn Doors Top Hat Half Top Hat



DIMENSIONS mm (in):



ArcPad[™] 48 Integral

All the features of the hugely successful ArcPad[™] 48 are combined with integral power and data in the ArcPad[™] 48 Integral, allowing replacement of existing lighting technology with dynamic LED fittings without the need or expense of installing data cables thanks to the wireless control option available. Extremely high output to physical size ratio and high IP rating of ArcPad[™] 48 allow for dramatic lighting schemes to be created with ArcPad[™] 48 Integral whether it be dynamic white lighting or full spectrum RGBW.



TECHNICAL SPECIFICATIONS:

ELECTRICAL

Input Voltage Typical Power Consumption In Rush Current

OPTICAL

Light Source Colour Variants

Beam Angle Lumen Output Delivered

Projected Lumen Maintenance

CONTROL

Display Wireless DMX (Option) Interface Protocol Control System Operating Modes Programs / Functions / Features Settings / Addressing Power Supply

PHYSICAL

Width x Height x Depth Weight Housing

Finish Options Cables / Connections Mounting Method Adjustability Protection Factor IK Rating Cooling System Operating Ambient Temperature Operating Temperature

CERTIFICATION

Listings

100-240V AC 50/60 Hz (CE), 100-277V AC 50/60 Hz (US) 60W +/-10% 40A Max - 10ms

48 x High Power LEDs RGBWW (VW-3000K), RGBCW (CW-6500K), PW (3000K, 4000K, 6500K), SW (3000-6500K), R, G, B, A Red/Green/Blue/White, Pure White, Smart White, Red, Green, Blue, Amber 13°, 26°, 45°, 13°x38° 2784lm (RGBCW 13° CW-6500K, all LEDs on full) 2522lm (PW 13° 3000K) 60,000 hrs (L70@ 25°C / 77°F)

No Display

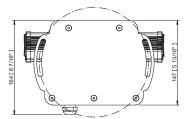
Lumen Radio CRMX Technology USITT DMX512, RDM ArcControl range or any Third Party Controllers DMX, Master/Slave, Standalone Editable Program: 3 (up to 68 steps each) Via RDM communicator or Robe Universal Interface (RUNIT) Integrated

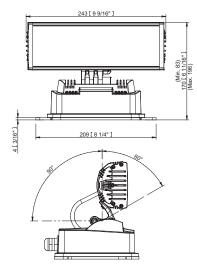
243 x 170 x 164 mm (9.57 x 6.69 x 6.46 in) 3 kg / 6.5 lbs High Pressure Die-Cast Aluminium Body Tempered Glass Silver (Standard), Black/White/Custom RAL (cost option) Li9YC11Y Cable 3xAWG16+1(2xAWG24), Junction Box Mounting Plate Pan +/-17°, Tilt +60°/ -90° IP67 / Suitable For Wet Locations IK10 Convection -20°C / +40°C (-4°F / +104°F) +80°C (a, Ambient +40°C (+176°F (a, Ambient +104°F)

ETL / cETL, CE, RoHS



DIMENSIONS mm (in):





ACCESSORIES

Junction Box (included) Gasket Cable Grommet M2D (included) Barn Doors Top Hat Half Top Hat

Divine, ArcPad, ArcSource Integral

ArcSource[™] 96 Integral

The Anolis ArcSource[™] 96 Integral uses the advanced technology of the highly successful ArcPad[™] 48 Integral while providing more power and light output as is often required by today's lighting projects. Housed in compact IP67 rated aluminum housing, the 96 high brightness LED provides unbelievable light output previously unavailable in an LED fixture of this size. Control is via DMX/RDM allowing for advanced programming options, up to date technology ensures stable white balance is achieved as well as a minimum life expectancy of 76,000 hours. Available in a variety of colour options including RGBWW, RGBCW, RGBA and a range of static white

as well as the popular Smart White dynamic white variant, the ArcSource[™] 96 Integral is a truly versatile fixture that can be specified in the most demanding of interior and exterior lighting schemes.



TECHNICAL SPECIFICATIONS:

ELECTRICAL

Input Voltage

Typical Power Consumption In Rush Current

OPTICAL

Light Source Colour Variants

Beam Angle Lumen Output Delivered

Projected Lumen Maintenance

CONTROL

Display Wireless DMX (Option) Interface Protocol Control System Operating Modes Programs / Functions / Features Settings / Addressing Power Supply

PHYSICAL

Width x Height x Depth Weight Housing

Finish Options Cables / Connections Mounting Method Adjustability Protection Factor IK Rating Cooling System Operating Ambient Temperature Operating Temperature 100-240V AC 50/60 Hz (CE) 100-277V AC 50/60 Hz (US) 200W +/-10% 40A Max - 10ms

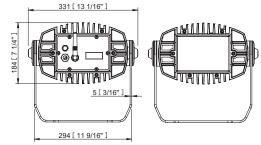
96 x High Power LEDs RGBWW (VW-3000K), RGBCW (CW-6500K), PW (3000K, 4000K, 6500K), SW (3000-6500K), R, G, B, A Red/Green/Blue/White, Pure White, Smart White, Red, Green, Blue, Amber 13°, Z5°, 12°x32°, 44° 7896Im (RGBCW 13° CW-6500K, all LEDs on full) 8920Im (PW 13° 6500K) 76,000 hrs (L70@, 25°C / 77°F)

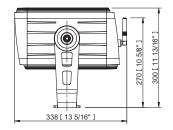
4-digit LED display w/ 4 control buttons Lumen Radio CRMX Technology USITT DMX512, RDM ArcControl range or any Third Party Controllers DMX, Master/Slave, Standalone Editable Program: 3 (up to 68 steps each) Via 4-digit LED display w/ 4 control buttons Integrated

331 x 300 x 338 mm (13.03 x 11.81 x 13.3 in) 11kg / 24.3lbs Cast Aluminium Tempered Glass Silver (Standard), Black/White/Custom RAL (cost option) Li9YC11Y Cable 3xAWG16+1(2xAWG24), Junction Box Yoke / Floor Stand (Optional) 360° IP67 / Suitable For Wet Locations IK07 Convection -20°C / +40°C (-4°F / +104°F) +80°C @ Ambient +40°C (+176°F @ Ambient +104°F)



DIMENSIONS mm (in):





CERTIFICATION

Listings

ETL / cETL, CE, RoHS

ACCESSORIES

Junction Box (included) Gasket Cable Grommet M2D (included) Barn Doors Top Hat Half Top Hat Floor Stand Anti-Glare/Guard

ArcPad[™] Zoom 48MC

The latest addition to the versatile Anolis ArcPad[™] range brings high output multichip technology and an electronic zoom to widen even further the number of applications for which it can be specified.

Beam angles can be electronically adjusted to give both dynamic effects for façade illumination as well as extremely accurate focusing for static lighting schemes. Combining a high IP rating of 67 with an Impact Rating of 10 the ArcPad[™] Zoom 48MC can withstand virtually all climatic conditions.



TECHNICAL SPECIFICATIONS:

ELECTRICAL

Input Voltage Typical Power Consumption In Rush Current

OPTICAL

Light Source Colour Variants

Beam Angle Lumen Output Delivered

Projected Lumen Maintenance

CONTROL

Display Wireless DMX (Option) Interface Protocol Control System Operating Modes Programs / Functions / Features Settings / Addressing Power Supply

PHYSICAL

Width x Height x Depth Weight Housing

Finish Options Cables / Connections Mounting Method Adjustability Protection Factor IK Rating Cooling System Operating Ambient Temperature Operating Temperature

CERTIFICATION

Listings

100-277V AC 50/60 Hz 150W +/-5% 15Apk max. at initial cycle @ 230V AC, 25°C ambient

12 x 15W Multichip LEDs RGBCW (CW-6300K), PW (6300K), SW (2700-7100K) Red/Green/Blue/White, Pure White, Smart White Linear motorized Zoom 8°-44° (via DMX) 2983Im (RGBCW 8° CW-6300K, all LEDs on full) 3682Im (SW 8°4900K, all LEDs on full) 60,000 hrs (L70@ 25°C / 77°F)

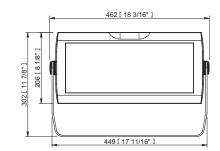
Two-row LCD display w/ 4 control buttons Lumen Radio CRMX Technology USITT DMX512, RDM ArcControl range or any Third Party Controllers DMX, Standalone Editable Program: 1 (up to 40 steps) Via Two-row LCD display w/ 4 control buttons Integrated

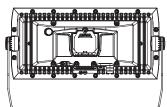
462 x 302 x 212 mm (18.19 x 11.89 x 8.35 in) 11.6 kg / 26.57 lbs High Pressure Die-Cast Aluminium Body Tempered Glass Silver (Standard), Black/White/Custom RAL (cost option) Li9YC11Y Cable 3xAWG16+1(2xAWG24), Junction Box Yoke / Floor Stand (optional) +50° / -90° IP67 / Suitable for wet locations IK10 Convection -20°C / +40°C (-4°F / +104°F) +65°C (a) Ambient +40°C [+149°F (a) Ambient +104°F]

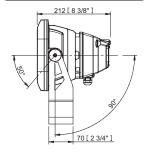
ETL / cETL, CE, RoHS



DIMENSIONS mm (in):








ACCESSORIES

Junction Box (included) Floor Stand Top Hat Half Top Hat



ArcSource Outdoor <u>& Inground</u>



ArcSource[™] Outdoor 16MC Integral ► Pg. 22



ArcSource[™] Outdoor 24MC ► **Pg. 23** ArcSource[™] Outdoor 48MC



ArcSource[™] Outdoor 24MC Integral ► **Pg. 24** ArcSource[™] Outdoor 48MC Integral



ArcSource[™] 24MC Submersible ► **Pg. 25**



- ArcSource[™] Inground 24MC Integral ► Pg. 26
- ArcSourceTM 1 \triangleright Pq. 18 ArcSource[™] 1MC ► **Pg. 19** ArcSource[™] Outdoor 4MC ► **Pg. 20**
- ArcSource[™] Outdoor 16MC ► Pg. 21

ArcSource[™] 1

The Anolis ArcSource[™] 1 is a single colour high powered LED fixture utilising the latest high output LED. Available in 4 optical formats, marker, beam, wide or shield, the ArcSource[™] 1 has integrated electronic control allowing the fixture to operate on a range of AC/DC input voltages; the onboard electronic control also ensures that constant output intensity is maintained through all fixtures no matter where they are located in relation to the power supply.



TECHNICAL SPECIFICATIONS:

ELECTRICAL

Input Voltage Typical Power Consumption

OPTICAL

Light Source Colour Variants

Beam Angle Lumen Output Delivered Projected Lumen Maintenance

CONTROL

Display Power Supply

PHYSICAL

Width x Height x Depth Weight Housing

Cables / Connections Mounting Method Protection Factor IK Rating Cooling System Operating Ambient Temperature

CERTIFICATION

Listings

9-35V DC or 6-24V AC 1.6 W

1 x High Power Single Colour LED PW (3200K, 6500K), R, G, B Pure White, Red, Green, Blue 9°, 25°, SuperWide, Shield 54lm (PW 9° 6500K) 50,000 hrs (L70@ 25°C / 77°F)

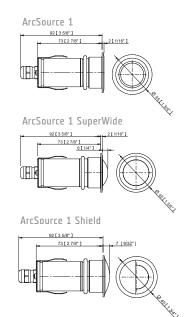
No Display ArcPower 12 or Third Party Power Supply

92 x Ø45 mm (3.62 x Ø1.77 in) 0.3 kg / 0.66 lbs Stainless Steel Top Flange, Brass Housing Tempered Glass Olflex Robust 210 Cable, 2x 0.5mm2 - 1m Long (3.3ft) Spring Clips IP68 IK10 Convection -20°C / +40°C (-4°F / +104°F)

CE, RoHS



DIMENSIONS mm (in):



ArcSource[™] 1MC

The Anolis ArcSource[™] 1MC provides seamless colour mixing and offers the best homogeneous colour output from a single point multichip LED source. The Anolis ArcSource[™] 1MC is powered by the Anolis ArcPower[™] range of drivers.



TECHNICAL SPECIFICATIONS:

ELECTRICAL

Typical Power Consumption Input Current

OPTICAL

Light Source Colour Variants

Beam Angle Lumen Output Delivered Projected Lumen Maintenance

CONTROL

Display Power Supply

PHYSICAL

Width x Height x Depth Weight Housing

Cables / Connections Mounting Method Protection Factor IK Rating Cooling System Operating Ambient Temperature Operating Temperature

CERTIFICATION

Listings

ACCESSORIES

4.4W 350mA (max. per channel)

1 x Multichip LED RGBNW (NW-4200K), RGBCW (CW-6500K), PW (3200K, 6500K), SW (2700-6500K) Red/Green/Blue/White, Pure White, Smart White 27°, 35° 126Im (RGBCW 27° CW-6500K, all LEDs on full) 60,000 hrs (L70@ 25°C / 77°F)

No Display ArcPower range

55.4 x Ø45 mm (2.18 x Ø 1.77 in) D.2 kg / 0.44 lbs Stainless Steel Top Flange, Brass Housing Tempered Glass LiYY 8xAWG22 - 0.5m Long (1.64ft) - Chogori IP67 Connector Rubber Seal, Spring Clips (optional) IP68 / Suitable for Wet Locations IK07 Convection -20°C / +40°C (-4°F / +104°F) +75°C @ Ambient +40°C (+167°F @ Ambient +104°F)

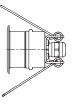
ETL / cETL, CE, RoHS

Cable Splitter 1 to 2, RJ45 (included) Connector Chogori 8-pin (Female) (included) Connector Chogori 8-pin (Male) Connector Chogori T Piece Connector Waterproof Cap (Male) Cable Chogori (Female) - RJ45 other lengths on request

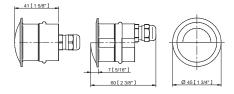


DIMENSIONS mm (in):

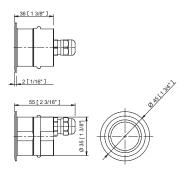




ArcSource 1 MC Shield



ArcSource 1 MC



ArcSource[™] Outdoor 4MC

The ArcSource[™] Outdoor 4MC offers a high light output from the latest LED multichip technology, along with a full range of precision optics. With an IP rating of 67 this product is ideal for outdoor lighting applications, offering solutions to many landscape lighting scenarios. With its stirrup mounting the product has a complete range of movement, which can easily be fixed to stop once product is in the ideal position. Landscape accessories such as the ground spike ensure a wide range of installation options.



TECHNICAL SPECIFICATIONS:

ELECTRICAL

Typical Power Consumption Input Current

OPTICAL

Light Source Colour Variants

Beam Angle Lumen Output Delivered Projected Lumen Maintenance

CONTROL

Display Power Supply

PHYSICAL

Width x Height x Depth Weight Housing

Finish Options Cables / Connections Mounting Method Adjustability Protection Factor Cooling System Operating Ambient Temperature Operating Temperature

CERTIFICATION

Listings

ACCESSORIES

6W (@ 350mA), 10W (@ 700mA) 350mA, 700mA (max. per channel)

1 x 10W Multichip LED RGBA, RGBNW (NW-4200K), RGBCW (CW-6500K), PW (3200K, 6500K), SW (2700-6500K) Red/Green/Blue/Amber, Red/Green/Blue/White, Pure White, Smart White 11°, 26°, 36° 364Im (RGBCW 11° CW-6500K, all LEDs on full, 700mA) 50,000 hrs (L70@ 25°C / 77°F)

No Display ArcPower range

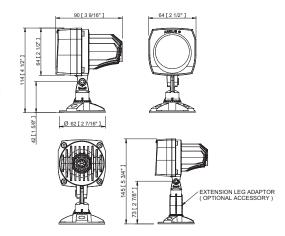
64 x 114 [145] x 90 mm [2.52 x 4.49 [5.71] x 3.54 in] 0.62 kg / 1.37 lbs High Pressure Die-Cast Aluminium Body Tempered Glass Silver [Standard], Black/White/Custom RAL [Cost Option] LiYY 8xAWG22 - 0.5m Long [1.64ft] - Chogori IP67 Connector Mounting Plate, Land Spike (optional) +/-60°, with Adaptor Stand +80°/ -90° IP67 / Suitable For Wet Locations Convection -20°C / +45°C [-4°F / +113°F] +75°C @ Ambient +50°C [+167°F @ Ambient +122°F]

ETL / cETL, CE, RoHS

Allen Key (Included) Screw M5x45 (Included) Connector Chogori 8-pin (Female) (included) Adaptor Stand (included)



DIMENSIONS mm (in):



ACCESSORIES

Adaptor Stand (10 cm) Land Spike Single (100mm) Land Spike Twin (100mm) Land Spike Twin (500mm) Land Spike Triple (500mm) Top Hat Half Top Hat Connector Chogori 8-pin (Male) Connector Chogori 7 Piece Connector Waterproof Cap (Male) Cable Chogori (Female) - RJ45 Cable Chogori (Female) - Chogori (Male) other lengths on request

PG 2018 | www.anolis.eu

ArcSource[™] Outdoor 16MC

ArcSource[™] Outdoor 16MC is that latest addition to the hugely successful ArcSource[™] Outdoor range. Perfectly complimenting the existing ArcSource[™] Outdoor range, the Outdoor 16MC offers the same high quality performance and finish, in a compact and versatile form factor. As expected from Anolis Outdoor luminaries, a high IP and IK rating come as standard.



TECHNICAL SPECIFICATIONS:

ELECTRICAL

Typical Power Consumption Input Current

OPTICAL

Light Source Colour Variants

Beam Angle

Lumen Output Delivered Projected Lumen Maintenance

CONTROL

Display Power Supply

PHYSICAL

Width x Height x Depth Weight Housing

Finish Options Cables / Connections Mounting Method Adjustability Protection Factor IK Rating Cooling System Operating Ambient Temperature Operating Temperature

CERTIFICATION

Listings

ACCESSORIES

36W 700mA (max. per channel)

4 x High Power Multichip LEDs RGBA, RGBNW (NW-4200K), RGBCW (CW-6300K), PW (6300K), SW (2700-7100K) Red/Green/Blue/Amber, Red/Green/Blue/White, Pure White, Smart White 7°, 24°, 34°, 42°x10°, 10°x42° (RGBCW, PW, SW) 11°, 26°, 36° (RGBNW, RGBA) 12°,11°, 26°, 36° (RGBNW, RGBA) 1271Im (RGBCW 7° CW-6300K, all LEDs on full, 700mA) 60,000 hrs (L70@ 25°C / 77°F)

No Display ArcPower Rack Unit, ArcPower range (700mA), DRS

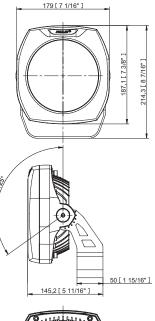
179 x 214 x 145 mm (7.0 x 8.4 x 5.7 in) 2.8 kg / 6.2 lbs High Pressure Die-Cast Aluminium Body Tempered Glass Silver [Standard], Black/White/Custom RAL (cost option) LiYY 8xAWG22 - 0.5m Long (1.64ft) - Chogori IP Connector Yoke, Floor Stand (optional) +35° / -90° IP67 / Suitable For Wet Locations IKO6 Convection -20°C / +45°C (-4°F / +113°F) +70°C @ Ambient +45°C (+158°F @ Ambient +113°F)

ETL / cETL, CE, RoHS

Connector Chogori 8-pin (Female) (included) Top Hat Half Top Hat Floor Stand Land Spike Tenon Adaptor Pole Clamp Connector Chogori T Piece Cable Chogori (Female) - RJ45 Cable Chogori (Female) - Chogori (Male) custom length on request



DIMENSIONS mm (in):





ArcSource[™] Outdoor 16MC Integral

ArcSource[™] Outdoor 16MC is available either as an Integral fitting or as a remote device powered and controlled by the ArcPower[™] range of intelligent LED drivers. Suitable for a variety of applications including landscape, facade and structural illumination, ArcSource[™] Outdoor 16MC can be supplied in various beam angles and colour configurations.



TECHNICAL SPECIFICATIONS:

ELECTRICAL

IInput Voltage Typical Power Consumption

OPTICAL

Light Source Colour Variants

Beam Angle

Lumen Output Delivered Projected Lumen Maintenance

CONTROL

Display Wireless DMX (Option) Interface Protocol Control System Operating Modes Programs / Functions / Features Settings / Addressing Power Supply

PHYSICAL

Width x Height x Depth Weight Housing

Finish Options Cables / Connections Mounting Method Adjustability Protection Factor IK Rating Cooling System Operating Ambient Temperature Operating Temperature Total Heat Dissipation

CERTIFICATION

Listings

100-240V AC 50/60 Hz (CE), 120-277V AC 50/60 Hz (US) 42W +/-10%

4 x High Power Multichip LEDs RGBA, RGBNW (NW-4200K), RGBCW (CW-6300K), PW (6300K), SW (2700-7100K) Red/Green/Blue/Amber, Red/Green/Blue/White, Pure White, Smart White 7°, 24°, 34°, 42°x10°, 10°x42° (RGBCW, PW, SW) 11°, 26°, 36° (RGBNW, RGBA) 127.1Im (RGBCW 7° CW-6300K, all LEDs on full, 700mA) 60,000 hrs (L70@ 25°C / 77°F)

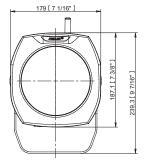
Two-row LCD display w/ control buttons Lumen Radio CRMX Technology USITT DMX512, RDM, 0-10V (for Single Color Variants, US only) ArcControl range or any Third Party Controllers DMX, Standalone Editable Program: 3 (up to 40 steps each) Via Two-row LCD display w/ control buttons or RDM communicator Integrated

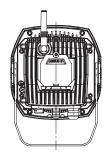
179 x 239 x 194 mm (7.0 x 9.4 x 7.6 inches) 5.4 kg / 11.9 lbs High Pressure Die-Cast Aluminium Body Tempered Glass Silver (Standard), Black/White/Custom RAL (cost option) Li9Y11Y 3xAWG16+1(2xAWG24), Junction Box Yoke, Floor Stand (optional) +35° / -90° IP67 / Suitable For Wet Locations IK06 Convection -20°C / +45°C (-4°F / +113°F) +80°C @, Ambient +45°C (+176°F @, Ambient +113°F) 140 BTU/h (calculated)

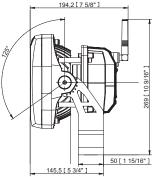
ETL / cETL, CE, RoHS



DIMENSIONS mm (in):







ACCESSORIES

Top Hat Half Top Hat Floor Stand Land Spike Tenon Adaptor Pole Clamp

PG 2018 | www.anolis.eu

ArcSource Outdoor[™] 24MC, 48MC

Both ArcSource[™] Outdoor 24MC and ArcSource[™] Outdoor 48MC offer a high lumen output from the latest LED technology, along with a wide range of optics. With its IP67 rating these products are ideal for outdoor lighting applications, benefiting from totally flushmounted "Watch Glass" frontage meaning the units are less likely to suffer a debris build-up resulting in greater performance and lower maintenance. The ArcSource[™] Outdoor 24MC incorporates 6 high output multichip LEDs in a compact aluminium housing. The ArcSource[™] Outdoor 48MC with its 12 high output multichip LEDs offers a larger lumen output. Both products offer a solution to a wide variety of lighting scenarios.



TECHNICAL SPECIFICATIONS:

ELECTRICAL

Input Voltage

Typical Power Consumption Input Current

OPTICAL

Light Source Colour Variants

Beam Angle Lumen Output Delivered

Projected Lumen Maintenance

CONTROL

Display Power Supply

PHYSICAL

Width x Height x Depth

Weight

Housing

Finish Options Cables / Connections Mounting Method Adjustability Protection Factor IK Rating Cooling System Operating Ambient Temperature Operating Temperature

CERTIFICATION

Listings

ACCESSORIES

24MC: 48V (CE) / 28V, 48V (US) 48MC: 48V DC 60W (24MC), 120W (48MC), +/- 10% 700mA (max, per channel)

6 x 10W Multichip LEDs (24MC), 12 x 10W Multichip LEDs (48MC) RGBA, RGBNW (NW-4200K), RGBCW (CW-6500K), PW (3200K, 6500K), SW (2700-6500K) Red/Green/Blue/Amber, Red/Green/Blue/White, Pure White, Smart White 11°, 26°, 36° 24MC: 1951lm (RGBCW 11° CW-6500K, all LEDs on full, 700mA) 48MC: 3978lm (RGBCW 11° CW-6500K, all LEDs on full, 700mA) 120,000 hrs (L70@, 77°F / 25°C)

No Display ArcPower Range

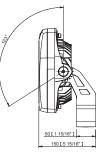
24MC: 216 x 261 x 150 mm (8.5 x 10.28 x 5.91 in) 48MC: 310 x 348 x 170 mm (12.21 x 13.7 x 6.69 in) 24MC: 4.3 kg / 9.48 lbs 48MC: 8.3 kg / 18.29 lbs High Pressure Die-Cast Aluminium Body Tempered Glass Silver (Standard), Black/White/Custom RAL (cost option) LiYY 8xAWG22 - 0.5m Long (1.64ft) - Chogori IP Connector Yoke, Floor Stand (optional) +35° / -90° IP67 / Suitable For Wet Locations 24MC: IK09, 48MC: IK10 Convection -20°C / +40°C (-4°F / +104°F) +75°C @ Ambient +40°C [+167°F @ Ambient +104°F]

ETL / cETL, CE, RoHS

Connector Chogori 8-pin (Female) (included) Top Hat Half Top Hat Floor Stand

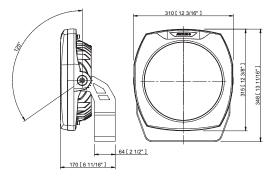
DIMENSIONS mm (in):

ArcSource Outdoor 24MC





ArcSource Outdoor 48MC



ACCESSORIES

Land Spike Tenon Adaptor Pole Clamp Cable Chogori (Female) - RJ45 (Indoor only) Cable Chogori (Female) - Chogori (Male) custom length on request

ArcSource[™] Outdoor 24MC Integral, 48MC Integral

The Anolis ArcSource[™] Outdoor 24MC and 48MC Integral range offers all the benefits of the standard product – high lumen output and range of optics, while also incorporating an integral power supply, for when remote power supplies are not an option. Both ArcSource[™] Outdoor 24 Integral and 48 Integral have an IP rating of 67. There is a wireless option available minimizing the installation process and associated costs.

E C E KOHS IP67

TECHNICAL SPECIFICATIONS:

ELECTRICAL

Input Voltage

Typical Power Consumption

OPTICAL

Light Source Colour Variants

Beam Angle Lumen Output Delivered

Projected Lumen Maintenance

CONTROL

Display Wireless DMX (Option) Interface Protocol Control System Operating Modes Programs / Functions / Features Settings / Addressing Power Supply

PHYSICAL

Width x Height x Depth

Weight

Housing

Finish Options Cables / Connections Mounting Method Adjustability Protection Factor IK Rating Cooling System Operating Ambient Temperature Operating Temperature Total Heat Dissipation 100-240 VAC 50/60 Hz (CE), 24MC: 120-277VAC 50/60 Hz (US) 48MC: 100-277VAC 50/60 Hz (US) 70W (24MC), 130W (48MC) +/- 10%

6 x 10W Multichip LEDs (24MC), 12 x 10W Multichip LEDs (48MC) RGBA, RGBNW (NW-4200K), RGBCW (CW-6500K), PW (3200K, 6500K), SW (2700-6500K) Red/Green/Blue/Amber, Red/Green/Blue/White, Pure White, Smart White 11°, 26°, 36° 24MC: 1951Im (RGBCW 11° CW-6500K, all LEDs on full, 700mA) 48MC: 3978Im (RGBCW 11° CW-6500K, all LEDs on full, 700mA) 120,000 hrs (L70@ 77°F / 25°C)

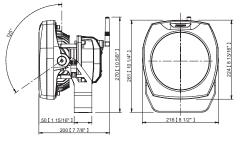
Two-row LCD display w/ control buttons Lumen Radio CRMX Technology USITT DMX512, RDM, 0-10V (for Single Color Variants, US only) ArcControl range or any Third Party Controllers DMX, Standalone Editable Program: 3 (up to 40 steps each) Via Two-row LCD display w/ control buttons or RDM communicator Integrated

24MC: 216 x 261 x 200 mm (8.5 x 10.28 x 7.87 in) 48MC: 310 x 348 x 230 mm (12.21 x 13.7 x 9.06 in) 24MC: 5.7 kg / 12.6 lbs 48MC: 10.8 kg / 23.8 lbs High Pressure Die-Cast Aluminium Body Tempered Glass Silver (Standard). Black/White/Eustom RAL (cost option) Li9Y11Y 3xAWG16+1(2xAWG24). Junction Box Yoke, Floor Stand (optional) +35° / -90° IP67 / Suitable For Wet Locations 24MC: IK09. 48MC: IK10 Convection -20°C / +40°C (-4°F / +104°F) +80°C @ Ambient +40°C (+176°F @ Ambient +104°F) 24MC: 240 BTU/h (calculated), 48MC: 443 BTU/h (calculated)

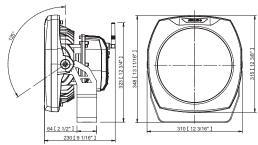


DIMENSIONS mm (in):

ArcSource Outdoor 24MC Integral



ArcSource Outdoor 48MC Integral



CERTIFICATION

Listings

ACCESSORIES

Top Hat Half Top Hat Floor Stand Land Spike Tenon Adaptor Pole Clamp

ETL / cETL, CE, RoHS

ArcSource[™] 24MC Submersible

Following the success for the Anolis ArcSource[™] Outdoor 24MC, the ArcSource[™] 24MC Submersible has a housing crafted from the highest quality Marine Grade Bronze meaning it is able to withstand the very harshest environmental conditions. With an IP rating of 68 at 10 meters ArcSource[™] 24MC Submersible can be specified with confidence for a wide variety of underwater applications.



TECHNICAL SPECIFICATIONS:

ELECTRICAL

Input Voltage Typical Power Consumption Input Current

OPTICAL

Light Source Colour Variants

Beam Angle Lumen Output Delivered

Projected Lumen Maintenance

CONTROL

Display Power Supply

PHYSICAL

Width x Height x Depth Weight Housing

Cables / Connections Mounting Method Adjustability Protection Factor IK Rating Cooling System Operating Ambient Temperature Operating Temperature

CERTIFICATION

Listings

ACCESSORIES

24V DC 35W (@ 350mA), 75W (@ 700mA) 700mA (max. per channel)

6 x 10W Multichip LEDs RGBCW (CW-6300K), PW (6300K), SW (2700-7100K) Red/Green/Blue/White, Pure White, Smart White 7°, 24°, 34° 1433Im (RGBCW 7° CW-6300K, all LEDs on full, 700mA) 938Im (RGBCW 7° CW-6300K, all LEDs on full, 350mA) 60,000 hrs (L70@, 77°F / 25°C)

No Display ArcPower 24MC (24V)

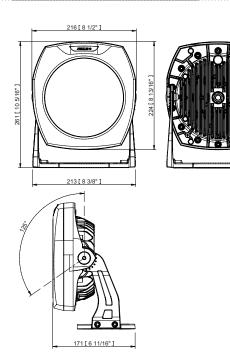
216 x 261 x 171 mm (8.5 x 10.28 x 6.73 in) 10.5 kg / 23.1 lbs Marine Bronze Tempered Glass Paige P7342-SP cable - custom length Yoke, Floor Stand (optional) +35° / -90° IP68 - 10m IK10 Convection -20°C / +40°C (-4°F / +104°F) +70°C @ Ambient +40°C [+158°F @ Ambient +104°F]

ETL / cETL, CE, RoHS

Floor Stand Installation Sleeve



DIMENSIONS mm (in):



ArcSource[™] Inground 24MC Integral

The brand new ArcSource[™] Inground 24MC Integral is packed with exciting new features to simplify inground installations. High light output is achieved via 6 x 10 Watt High Power multichip LEDs. A variety of optics is available from narrow to wide as well as an asymmetrical option. The light source can be remotely tilted +/- 15° from the horizontal position, insuring accurate illumination of the selected surface, with both power supply and control built-in, retro-fitting to existing installations becomes possible. With use of the wireless control option only mains power is required at the fitting location.



TECHNICAL SPECIFICATIONS:

ELECTRICAL

Input Voltage Typical Power Consumption

OPTICAL

Light Source Colour Variants

Beam Angle Lumen Output Delivered Projected Lumen Maintenance

CONTROL

Display Wireless DMX (Option) Interface Protocol Control System Operating Modes Programs / Functions / Features Settings / Addressing Power Supply

PHYSICAL

Width x Height x Depth Weight

Housing

Cables / Connections Mounting Method Adjustability Protection Factor IK Rating Static Load Resistance Cooling System Operating Ambient Temperature Operating Temperature

CERTIFICATION

Listings

100-277V AC 50/60 Hz 65W @ 230V, +/- 10%

6 x 10W Multichip LEDs RGBCW (CW-6300K), PW (6300K), SW (2700-7100K) Red/Green/Blue/White, Pure White, Smart White 7°, 24°, 34°, 7°x 42°, 42°x 7° 1540lm (RGBCW 7° CW-6300K, all LEDs on full) 60,000 hrs (L70@ 25°C / 77°F)

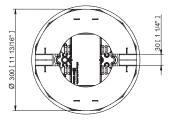
No Display

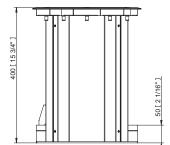
Lumen Radio CRMX Technology USITT DMX 512, RDM ArcControl range or any Third Party Controllers DMX, Master/Slave, Standalone Editable Program: 3 (up to 40 steps each) Via RDM communicator or Robe Universal Interface (RUNIT) Integrated

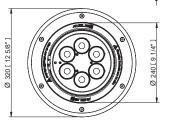
ø320 x 400 mm (ø12.6 x 15.75 in) 18.2 kg / 40.1 lbs (9 kg / 19.8 lbs ArcSource Inground, 9.2 kg / 20.3 lbs Sleeve) High Pressure Die-Cast Aluminium Body - Stainless Steel Flange Tempered Glass Integral Junction Box External Sleeve Motorized Tilt +/-15° IP68 (1m/3.28ft) / Suitable For Wet Locations IK10 35kN Convection -20°C / +40°C (-4°F / +104°F) +55°C @, Ambient +40°C (+131°F @, Ambient +104°F)



DIMENSIONS mm (in):








PG 2018 | www.anolis.eu





Ambiane ArcSource Indoor



- Ambiane[™] RGBW ► Pg. 30
- Ambiane[™] TD, TW, PW **▶ Pg. 29**
- ArcSource[™] 24MC Recessed ► **Pg. 30**
- ArcSource[™] 140 COB Recessed ▶ Pg. 31



ArcSource[™] 4MC ► **Pg. 32**



ArcSource[™] 12, ArcSource[™] 12 SmartWhite ► **Pg. 33**

Ambiane[™] RGBW

The first in a range of high performance specialist luminaires, the Anolis Ambiane[™] downlight is suitable for ambient lighting applications, wall washing and accent lighting. Available in RGBW and tunable white CCT versions with a variety of beam angles, the Ambiane[™] has no UV or IR output and is cool running, therefore appropriate for the widest range of applications. With both DMX and DALI control options, combined with a super-efficient LED source and high quality reflectors for optimum light output, the Ambiane[™] can produce truly dramatic results! This versatile product is ideal for theatres, concert halls, auditoriums, ballrooms, hotel and commercial building foyers, lounges, restaurants, retail environments, offices, meeting rooms, multiplex and home cinemas.

CE SOHS

TECHNICAL SPECIFICATIONS:

ELECTRICAL

Input Voltage Typical Power Consumption

OPTICAL

Light Source Colour Variants

Beam Angle (w/anti-glare ring) Lumen Output Delivered

Projected Lumen Maintenance

CONTROL

Interface Protocol Control System Address Setting Power Supply

PHYSICAL

Width x Height x Depth Weight Housing Finish Options (Front Frame) Cables / Connections Mounting Method Protection Factor IC Rating Cooling System Operating Ambient Temperature Operating Temperature Total Heat Dissipation

CERTIFICATION

Listings

ACCESSORIES

24V DC 40W +/- 10%

24 x High Power Single Chip LEDs RGBW (W=6500K) Red/Green/Blue/CoolWhite 67°, 80° 1669 Im (RGBW at 67°, with anti-glare ring, 5000K) 1521. Im (RGBW at 80°, with anti-glare ring, 5000K) 50,000 hrs (L70@ 25°C / 77°F)

USITT DMX512, RDM, DALI

ArcControl range or any Third Party Controllers DIP Switch ArcPower for Ambiane or Third Party Constant Voltage 24V/60W Power Supply

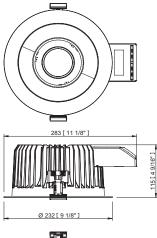
232 x 115 x 283 mm / 9.1 x 4.53 x 11.1 in 1,8 kg / 4.0 lbs High Pressure Die-Cast Aluminium, Plastic Cover White (Standard), Black/Silver/Custom RAL (Cost Option) Terminal Block Recessed, Via Two Spring Clips. Cut-out Diameter: 212mm /8.34 in IP20 (Option: IP54 with attached front diffuser glass) Non-IC Rated Convection -20°C / +40°C (-4°F / +104°F) 75°C @, Ambient +35°C (167°F @, Ambient +95°F) 136 BTU/h (calculated)

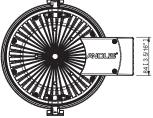
ETL / cETL, CE, RoHS

Anti-Glare Ring (detachable) Diffuser Glass - for IP54 version (Optional) Adaptor Ring + Spring Clip Set (Optional)



DIMENSIONS mm (in):





PG 2018 | www.anolis.eu

Ambiane[™] TD, TW, PW

The New Ambiane[™] range of white and tunable white downlights offers various performance options, creating the perfect white light environment for the widest range of applications. Adjusting the colour temperature can change the mood of any environment. AmbianeTM is available in an assortment of beam angles and controllable by DMX, DALI or 0-10V. **Ambiane[™] TD (Tungsten Dim)** has ultra-smooth 18-bit dimming and variations in warm white light from 3200K down to 1000K are achievable giving Ambiane[™] TD the true feel of a traditional incandescent dimming curve. **Ambiane[™] TU (Tunable White)** also with 18-bit dimming, delivers impressive output with a CCT range from a warm 2700K to a clean, bright 6500K. **Ambiane[™] PW (Pure White)** is the perfect solution when a fixed colour temperature is required. Available in a variety of colour temperatures (2700K, 3200K, 4000K, 5000K).



TECHNICAL SPECIFICATIONS:

ELECTRICAL

Input Voltage Typical Power Consumption

OPTICAL

Light Source Colour Variants Beam Angle (w/anti-glare ring) Lumen Output Delivered

Projected Lumen Maintenance

CONTROL

Interface Protocol Control System Address Setting Power Supply

PHYSICAL

Width x Height x Depth Weight Housing Finish Options (Front Frame) Cables / Connections Mounting Method Protection Factor IC Rating Cooling System Operating Ambient Temperature Operating Temperature Total Heat Dissipation 24V DC 40W +/- 10%

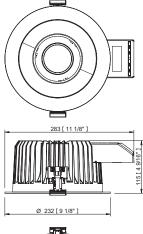
24x/30x High Power Single Chip LEDs TW (Tunable White), TD (Tungsten Dimming), PW (Pure White) 67°, 80° 17421m (TW 2700K, at 67°, with anti-glare ring) 24631m (TW 6500K, at 67°, with anti-glare ring) 15891m (TW 2700K, at 80°, with anti-glare ring) 23431m (TW 6500K, at 80°, with anti-glare ring) 18391m (TD 3200K, at 67°, with anti-glare ring) 16701m (TD 3200K, at 80°, with anti-glare ring) 18171m (PW 3200K, at 80°, with anti-glare ring) 16571m (PW 3200K, at 80°, with anti-glare ring) 50,000 hrs (L70@ 25°C / 77°F)

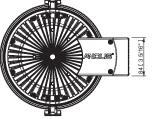
DMX512, DALI, O-10V, (TD, PW) ArcControl range or any Third Party Controller DIP Switch ArcPower for Ambiane or Third Party Constant Voltage 24V/60W Power Supply

232 x 115 x 283 mm / 9.1 x 4.53 x 11.1 in 1,8 kg / 4.0 lbs High Pressure Die-Cast Aluminium, Plastic Cover White (Standard), Black/Silver/Custom RAL (Cost Option) Terminal Block (Power In, DMX In/Dut, DALI In/Dut, Back-up Power) Recessed, Via Two Spring Clips. Cut-out Diameter: 212mm /8.34 in IP20 (Option: IP54 with attached front diffuser glass) Non-IC Rated Convection -20°C / +40°C (-4°F / +104°F) 75°C @, Ambient +35°C (167°F @, Ambient +95°F) 136 BTU/h (calculated)



DIMENSIONS mm (in):





CERTIFICATION Listings

ACCESSORIES

Anti-Glare Ring (detachable) Diffuser Glass - for IP54 version (Optional) Adaptor Ring + Spring Clip Set (Optional)

ETL / cETL, CE, RoHS

ArcSource[™] 24MC Recessed

Following the industry standard AR1-11 footprint, the ArcSource[™] 24MC Recessed brings the greater flexibility of a dynamic LED source to a conventional downlight. With various colour combinations available, as well as a range of beam angles controlled by high quality optics, the ArcSource[™] 24MC Recessed adds a different dimension for a downlight installation. Hospitality, retail and commercial applications can all benefit from the flexibility of ArcSource[™] 24MC Recessed.

CE Sches

TECHNICAL SPECIFICATIONS:

ELECTRICAL

Max. Input Current Typical Power Consumption

OPTICAL

Light Source Colour Variants

Beam Angle Lumen Output Delivered

Projected Lumen Maintenance

CONTROL

Interface Protocol Control System Power Supply

PHYSICAL

Width x Height x Depth Weight Housing

Finish Options

Cables / Connections Mounting Method Cut-out Diameter Adjustability Protection Factor IC Rating Cooling System Operating Ambient Temperature Max. Surface Temperature

CERTIFICATION

Listings

ACCESSORIES

350mA or 500mA (per channel) 28W (@350mA), 36W (@500mA)

6x High Power MultichipLEDs Red/Green/Blue/White, Pure White, Smart White RGBCW (W-6500K), RGBNW (W-4000K), RGBWW (W-3200K), PW (2700K, 4000K, 6500K), SW (2700-6500K) 24°, 31°, 37°, 60° 1272Im (RGBCW at 37°, 350mA), 1654Im (RGBCW at 37°, 500mA) 60,000 hrs (L70@ 25°C / 77°F)

DMX512

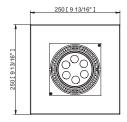
ArcControl range or any Third Party Controller ArcPower Range (350mA only), DRS, ArcPower Rack Unit (350mA/500mA)

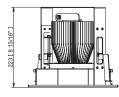
250 x 223 x 250 mm (9.84 x 8.8 x 9.84 inches) Incl. Trim Kit 3 kg (6.6 lb) Including Mounting Trim Kit Precision Turned Aluminium Glass Cover LED module: Black Mounting Trim Kit: Silver/Black/White, Custom RAL (upcharge option) 24 AWG x 4P Cat5 cable - 1.3m (4.26ft) - RJ45 Mounting Trim Kit (Included) 230mm, +2/-0mm (9.05, +0.08/-0 in) 15° Tilt (From Vertical Axis) IP20 / Suitable For Dry Locations Non-IC Rated Convection -20°C / +45°C (-4°F / +113°F) 70°C (158°F)

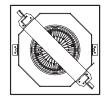
ETL / cETL, CE, RoHS pending Mounting Trim Kit (included)



DIMENSIONS mm (in):







32

ArcSource[™] 140 COB Recessed

When conventional LED down lighters are unable to deliver the performance often required for retail showroom, exhibition and hospitality specifications, the ArcSourceTM 140 COB comes into its own. Utilizing the latest chip-on-board technology, this 140 watt downlight is able to achieve light output in excess of 8000 lumens. A unique combination of collimator and reflector optics produces the highest quality light output with an extremely flat field, with various CCT variants available. ArcSourceTM 140 COB offers performance levels not previously achievable in a traditional downlight form factor.

CE Sches

TECHNICAL SPECIFICATIONS:

ELECTRICAL

Input Voltage Typical Power Consumption

OPTICAL

Light Source Colour Variants

CRI Beam Angle Lumen Output Delivered

Projected Lumen Maintenance

CONTROL

Interface Protocol Control System Power Supply

PHYSICAL

Width x Height x Depth Weight Finish Options

Power/DMX/DALI Connections Power and Data Cable Mounting Method Cut-out Diameter Adjustability Protection Factor IC Rating Cooling System Operating Ambient Temperature Max. Surface Temperature

CERTIFICATION

Listings

48V DC 150W (CE) / 100W (US), +/- 5%

1x 130W COB LED Pure White PW (2700K, 3000K, 4000K, 6000K) 96 (2700K), 93 (3000K), 80 (4000K), 82 (6000K) 23°, 35° 6747lm (2700K @ 23°, CE-150W), 10880lm (5800K @ 23°, CE-150W) 4900lm (2700K @ 23°, US-100W), 7091lm (5800K @ 23°, US-100W) 60,000 hrs (L70@ 25°C / 77°F)

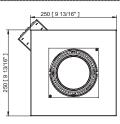
USITT DMX512, RDM, DALI, 0-10V ArcControl range or any Third Party Controller Third Party Constant Voltage Power Supply 48V/150W (CE)/48V/100W(US), ArcPower 150-48 (CE), ArcPower 100-48 (US), DRS (Pixel Zone), ArcPower Rack Unit Pixel, ArcPixel Power

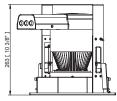
250 x 263 x 250 mm (9.84 x 10.35 x 9.84 inches) Incl. Trim Kit 4 kg (8.8 lb) Including Mounting Trim Kit LED module: Black Mounting Trim Kit: Silver/Black/White, Eustom RAL (upcharge option) Terminal Blocks (Screw) Li9Y11Y, 2xAWG16+1xAWG 20 (Recommended) Mounting Trim Kit (Included) 230mm, +2/-0mm (9.05, +0.08/-0 in) 10° Tilt (From Vertical Axis) IP20 / Suitable For Dry Locations Non-IC Rated Fan Cooled, Protection Against Overheating -20°C / +45°C (-4°F / +113°F) 60°C (140°F)

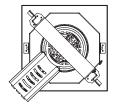
ETL / cETL, CE, RoHS



DIMENSIONS mm (in):







ACCESSORIES Mounting Trim Kit (included) Anti-Glare Louvre (optional) Diffuser 28° (optional) Diffuser 40° (optional) Diffuser 50° (optional) Diffuser Holder (optional)

ArcSource[™] 4MC

ArcSource[™] 4MC - with spectacular performance and seamless colour mixing, ArcSource[™] 4MC renders the best homogeneous colour output and most precise single-point-of-colour emission. Advanced cooling and driving technologies have been optimized to give maximum light output, and together with the longevity of the LEDs, this is a very energy efficient architectural fixture.

TECHNICAL SPECIFICATIONS:

ELECTRICAL

Typical Power Consumption Max. Input Current

OPTICAL

Light Source Colour Variants

Beam Angle Lumen Output Delivered Projected Lumen Maintenance

CONTROL

Power Supply

PHYSICAL

Width x Height x Depth

Weight

Housing Cables / Connections Mounting Method Adjustability Protection Factor Cooling System Operating Ambient Temperature Operating Temperature

CERTIFICATION

Listings

ACCESSORIES

4.4W 350mA (per channel)

1 x 4W Multichip LED RGBW (W=CW-6500K, NW-4200K), PW (3200K, 6500K), SW (2700-6500K) Red/Green/Blue/White, Pure White, Smart White 16°, 29° (23°, 33° With Diffuser) 200Im (RGBCW at 16°) 60,000 hrs (L70@ 25°C / 77°F)

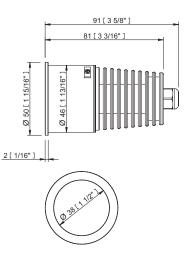
ArcPower Range

Inches: 3.58 x ø1.97 mm: 91 x ø50 lbs: 0.55 kg: 0.25 Precision Turned Aluminium 24 AWG x 4P Cat 5 - 1.5m (4.92ft) - RJ45 MR16 Trim with Spring Clip N/A IP20 Convection -20°C / +40°C (-4°F / +104°F) 58°C @ Ambient +40°C (+136°F @ Ambient +104°F)

ETL / cETL, CE, RoHS

Splitter 1pcs (included) Diffuser 1pc (included) MR16 Trim With Spring Clip, Chrome (included) Tiltable MR16 Trim, White

DIMENSIONS mm (in):



ACCESSORIES:

MR16 Trim with Spring Clip, Chrome (included)



ArcSource 12[™], ArcSource[™] 12 SmartWhite

The Anolis ArcSource[™] 12 combines state of the art lighting technology within an industry standard AR-111 size fitting to create a truly specifier class lighting product. The highest quality optical system ensures that the desired effect can be achieved in the widest range of applications possible. Utilising high powered LEDs the Anolis ArcSource[™] 12 RGB is unsurpassed in performance, reliability and quality.



TECHNICAL SPECIFICATIONS:

13.6W

350mA (per channel)

RGBW (W=WW-3200K, CW-6500K), RGB, R, G, B, A,

Red/Green/Blue/White, Red, Green, Blue, Amber, Pure White,

PW (3200K, 4300K, 6500K), SW (3200-6500K)

12 x 1W LEDs

Smart White

10°.18°.29°.32°

ArcPower Range

mm: 54 x ø111

lbs: 1.32 ka: 0.6

Glass Cover

Convection

N/A

IPZO

Inches: 2.13 x ø4.37

Precision Turned Aluminium

-20°C / +40°C (-4°F / +104°F)

515lm (RGB at 10°)

14º.23º.31º.36º SmartWhite

50,000 hrs (L70@ 25°C / 77°F)

ELECTRICAL

Typical Power Consumption Max. Input Current

OPTICAL

Light Source Colour Variants

Beam Angle

Lumen Output Delivered Projected Lumen Maintenance

CONTROL

Power Supply

PHYSICAL

Width x Height x Depth

Weight

Housing

Fixture Cables and Connections Mounting Method Adjustability Protection Factor Cooling System Operating Ambient Temperature Operating Temperature

CERTIFICATION

Listings

CE, RoHS

ACCESSORIES

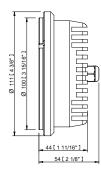
Splitter 1pcs (See Splitter Technical Guide)

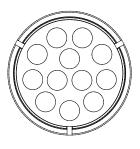
24 AWG x 4P Cat 5 - 1.5m (4.92ft) - RJ45


AR111 Housing and Spring Clip (NOT SUPPLIED)

+60°C @ Ambient +25°C (+140°F @ Ambient +77°F)

DIMENSIONS mm (in):







ArcLine Outdoor & Mini Outdoor



ArcLine[™] Outdoor Optic 20MC, 40MC ▶ **Pg. 38**



ArcLine Outdoor[™] Optic 20MC SW, 40MC SW ► **Pg. 39**



ArcLine[™] Outdoor Optic 6, 12, 18, 24, 36 ► **Pg. 40**



ArcLine[™] Double Outdoor Optic 24, 36, 48, 72 **▶ Pg. 41**



ArcLine[™] Mini Outdoor 9, 12, 18, 27, 36 ▶ **Pg. 43**

ArcLine Outdoor & Mini Outdoor

ArcLine[™] Outdoor Optic 20MC, 40MC

Utilizing the latest research for the design and manufacturing process, the ArcLine[™] Outdoor Optic MC brings the supreme reliability and quality of the ArcLine[™] range to the outdoor world. Smooth colour mixing is ensured by using a new generation of high-powered LED multichips, combined with the best homogeneous colour distribution system and precise single-point-ofcolour emission. Combined with the high light output and longevity of the LEDs and user-definable colour variants, the Anolis ArcLine[™] Outdoor sets the standard for all types of contemporary exterior lighting schemes.

TECHNICAL SPECIFICATIONS:

ELECTRICAL

Typical Power Consumption Max. Input Current

OPTICAL

Light Source Colour Variants

Beam Angle Lumen Output Delivered

Projected Lumen Maintenance

CONTROL

Control System Power Supply

PHYSICAL

Width x Height x Depth

Weight

Housing

Finish Options Cables / Connections Mounting Method Adjustability Protection Factor IK Rating Cooling system Operating Ambient Temperature Operating Temperature

CERTIFICATION

Listings

22W (20MC), 44W (40MC) 350mA (per channel)

5 x (20MC) , 10 x (40MC) High Power LEDs RGBW (W=CW-6500K, NW-4200K) Red / Green / Blue / White 27°, 36°, 21°x36° 20MC: 1114lm (RGBCW at 27°, 350mA) 40MC: 2208lm (RGBCW at 27°, 350mA) 60,000 hrs (L70g, 25°C / 77°F)

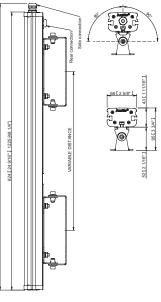
ArcControl range or any Third Party Controllers ArcPower Range

Inches: 25.28, 49.01 x 3.74 x 2.6 mm: 642, 1245 x 95 x 66 Ibs: 7.06, 12.8 kg: 3.2, 5.8 Extruded Aluminium Glass cover Silver (STD), Black/White/custom RAL (cost option) LiYY 8xAWG22 - 0.5m Long (1.64ft) - Chogori IP67 Connector Mounting Brackets +/-90° IP65 IK08 Convection -20°C / +40°C (-4°F / +104°F) +50°C @ Ambient +40°C (+122°F @ Ambient +104°F)

ETL / cETL, CE, RoHS



DIMENSIONS mm (in):



ACCESSORIES

42 [25 1/4"] 1245 [49"]

Allen Key (Included) Chogori Connector, 8-Pin Female IP67 (Included) Chogori Connector, 8-Pin Male IP67 Chogori Vaterproof Cap, Male Chogori Waterproof Cap, Female Chogori Extension Cable, 8-Pin, (M-F) Chogori Female to RJ45 Adaptor Cable (Various cable lengths available: 3m, 7m, 15m, 20m, and as specified)

ArcLine[™] Outdoor Optic 20MC SW, 40MC SW

With all the benefits of the ArcLineTM Outdoor 20/40MC including supreme reliability, high IP rating and quality optics, the ArcLineTM Outdoor Optic 20/40MC SW allows dramatic dynamic white effects for building washing in a wide range of colour temperatures to suit a variety of architectural applications.

Precise DMX control allows the output to smoothly fade from rich warm whites to clean crisp cool white transforming the surrounding environment.



TECHNICAL SPECIFICATIONS:

ELECTRICAL

Typical Power Consumption Max. Input Current

OPTICAL

Light Source Colour Variants

Beam Angle Projected Lumen Maintenance

CONTROL

Control System Power Supply

PHYSICAL

Width x Height x Depth

Weight

Housing

Finish Options Cables / Connections Mounting Method Adjustability Protection Factor IK Rating Cooling system Operating Ambient Temperature Operating Temperature

CERTIFICATION

Listings

22W (20MC), 44W (40MC) 350mA (per channel)

5 x (20MC) , 10 x (40MC) High Power LEDs SW (2700-6500K), PW (3200K, 6500K) Smart White, Pure White 27°, 36°, 21°x36° 60,000 hrs (L70@ 25°C / 77°F)

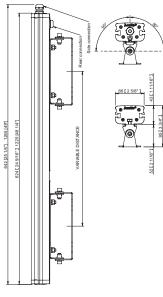
ArcControl range or any Third Party Controllers ArcPower Range

Inches: 25.28, 49.01 x 3.74 x 2.6 mm: 642, 1245 x 95 x 66 Ibs: 7.06, 12.8 kg: 3.2, 5.8 Extruded Aluminium Glass cover Silver (STD), Black/White/custom RAL (cost option) LiYY 8xAWG22 - 0.5m Long (1.64ft) - Chogori IP67 Connector Mounting Brackets +/-90° IP65 IK08 Convection -20°C / +40°C (-4°F / +104°F) +50°C @ Ambient +40°C (+122°F @ Ambient +104°F)

ETL / cETL, CE, RoHS



DIMENSIONS mm (in):



ACCESSORIES

Allen Key (Included) Chogori Connector, 8-Pin Female IP67 (Included) Chogori Connector, 8-Pin Male IP67 Chogori T-Connector, 8-Pin Chogori Waterproof Cap, Male Chogori Waterproof Cap, Female Chogori Extension Cable, 8-Pin, (M-F) Chogori Female to RJ45 Adaptor Cable (Various cable lengths available: 3m, 7m, 15m, 20m, and as specified)

ArcLine[™] Outdoor Optic 6, 12, 18, 24, 36

With a balanced design profile and by using the highest quality materials, the ArcLine[™] Outdoor Optic brings the flexibility of the ArcLine[™] range to the outdoor world.

Available in either single or double configurations and using the latest high-powered LEDs the ArcLine[™] Outdoor is the perfect solution for both landscape and building illumination. With an IP rating of 65 the ArcLine[™] Outdoor will be suitable for the toughest exterior installations. Power and control is provided by the ArcPower[™] 36, 72, 144, 360.



TECHNICAL SPECIFICATIONS:

ELECTRICAL

Typical Power Consumption Max. Input Current

OPTICAL

Light Source Colour Variants

Beam Angle

Lumen Output Delivered Projected Lumen Maintenance

CONTROL

Control System Power Supply

PHYSICAL

Width x Height x Depth

Weight

Housing

Finish Options Cables / Connections Mounting Method Adjustability Protection Factor IK Rating Cooling system Operating Ambient Temperature Operating Temperature

CERTIFICATION

Listings

6.8W, 13.6W, 20.4W, 27.2W, 40.8W 350mA/700mA (per channel)

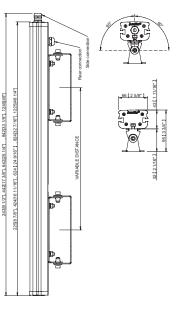
6, 12, 18, 24, 36, x High Power LEDs RGBW (W=WW-3200K, CW-6500K), RGB, R, G, B, A, PW (3200K, 4300K, 6500K), SW (3200-6500K) Red/Green/Blue/White, Red, Green, Blue, Amber, Pure White, Smart White RGB/RGBW: 12°, 19°, 25°, 31°, 47°x11° PW/SW: 16°, 25°, 28°, 35°, 45°x18° 36: 1738Im (RGB at 13°, 350mA), 3534Im (PW 3000K at 16°, 350mA) 50,000 hrs (L70@ 25°C / 77°F)

ArcControl range or any Third Party Controllers ArcPower Range

Inches: 9.57, 17.4, 25.28, 33.15, 49.01 x 3.74 x 2.6 mm: 243, 442, 642, 842, 1245 x 95 x 66 lbs: 2.43, 4.41, 7.72, 8.82, 11.91 kg:11, 2, 3.5, 4, 5.4 Extruded Aluminium Glass cover Silver (STD), Black/White/custom RAL (cost option) LiYY 8xAWG22 - 0.5m Long (1.64ft) - Chogori IP67 Connector Mounting Brackets +/-90° IP65 IK08 Convection -20°C / +40°C (-4°F / +104°F) +50°C @ Ambient +40°C (+122°F @ Ambient +104°F)

ETL / cETL , CE, RoHS

DIMENSIONS mm (in):



ACCESSORIES

Allen Key (Included) Chogori Connector, 8-Pin Female IP67 (Included) Chogori Connector, 8-Pin Male IP67 Chogori T-Connector, 8-Pin Chogori Waterproof Cap, Male Chogori Waterproof Cap, Female Chogori Extension Cable, 8-Pin, (M-F) Chogori Female to RJ45 Adaptor Cable (Various cable lengths available: 3m, 7m, 15m, 20m, and as specified)

ArcLine[™] Double Outdoor Optic 24, 36, 48, 72

With a balanced design profile and by using the highest quality materials the ArcLine[™] Outdoor Optic brings the flexibility of the ArcLine[™] range to the outdoor world.

Available in either single or double configurations and using the latest high-powered LEDs the ArcLine[™] Outdoor is the perfect solution for both landscape and building illumination. With an IP rating of 65 the ArcLine[™] Outdoor will be suitable for the most demanding exterior installations. Power and control provided by the ArcPower[™] 36, 72, 144, 360.



TECHNICAL SPECIFICATIONS:

ELECTRICAL

Typical Power Consumption Max. Input Current

OPTICAL

Light Source Colour Variants

Beam Angle

Lumen Output Delivered Projected Lumen Maintenance

CONTROL

Control System Power Supply

PHYSICAL

Width x Height x Depth

Weight

Housing

Finish Options Cables / Connections Mounting Method Adjustability Protection Factor Cooling system Operating Ambient Temperature Operating Temperature

CERTIFICATION

Listings

27.2W, 40.8W, 54.4W, 81.6W 350mA (per channel)

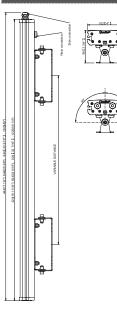
24, 36, 48, 72 High Power LEDs RGBW (W=WW-3200K, CW-6500K), RGB, R, G, B, A, PW (3200K, 4300K, 6500K), SW (3200-6500K) Red/Green/Blue/White, Red, Green, Blue, Amber, Pure White, Smart White RGB/RGBW: 13°, 21°, 26°, 28°, 47°x12° PW/SW: 16°, 25°, 28°, 30°, 45°x18° 72: 3476Im (RGB at 13°, 350mA), 6816Im (PW 3200K at 16°, 350mA) 50,000 hrs (L70@ 25°C / 77°F)

ArcControl range or any Third Party Controllers ArcPower Range

Inches: 17.48, 25.35, 33.23, 49.01 x 3.78 x 4.02 mm: 444, 644, 844, 1245 x 96 x 102 Ibs: 4.9, 10.3, 12.13, 18.12 kg: 3.21, 4.6, 5.8, 8.5 Extruded Aluminium Glass cover Silver (STD), Black/White/custom RAL (cost option) LiYY 8xAWG22 - 1x[2x] 0.5m Long (1.64ft) - Chogori IP67 Connector Mounting Brackets +/-60° IP65 Convection -20°C / +40°C (-4°F / +104°F) +50°C @ Ambient +40°C (+122°F @ Ambient +104°F)

CE, RoHS, ETL / cETL

DIMENSIONS mm (in):



ACCESSORIES

Allen Key (Included) Chogori Connector, 8-Pin Female IP67 (Included) Chogori Connector, 8-Pin Male IP67 Chogori T-Connector, 8-Pin Chogori Waterproof Cap, Male Chogori Waterproof Cap, Female Chogori Extension Cable, 8-Pin, (M-F) Chogori Female to RJ45 Adaptor Cable (Various cable lengths available: 3m, 7m, 15m, 20m, and as specified)

<u>ArcLine Outdoor & Mini Outdoor</u>

ArcLine[™] Mini Outdoor 9, 12, 18, 27, 36

ArcLine[™] Mini Outdoor combines the latest high output Luxeon Rebel LEDs with extremely compact custom extruded housing, with a diameter of only 27 mm allowing a high-powered linear LED solution for areas previously inaccessible for traditionally larger linear fittings.

Suitable for indoor applications as well as exterior due to a high IP rating, Arcline™ Mini Outdoor provides a wide range of static white and various colour configurations bringing dynamic lighting schemes to life.

In/Out version for daisy chain connection.



TECHNICAL SPECIFICATIONS:

ELECTRICAL

Typical Power Consumption Max. Input Current

OPTICAL

Light Source Colour Variants

Beam Angle Lumen Output Delivered Projected Lumen Maintenance

CONTROL

Control System Power Supply

PHYSICAL

Width x Height x Depth

Weight

Housing

Cables / Connections

Mounting Method Adjustability Protection Factor Cooling system Operating Ambient Temperature Operating Temperature

CERTIFICATION

Listings

10.2W, 13.1W, 20.4W, 30.6W, 41W 350mA (per channel)

9, 12, 18, 27, 36 High Power LEDs R6B, R, G, B, PW (3000K, 4000K, 6500K), SW (3000-6500K) Red/Green/Blue, Red, Green, Blue, Pure White, Smart White Non-Optic; RGB 127°x119°, White 115°x113 36: 1023Im (R6B at 13°), 1431Im (PW 3000K, non-optic) 60,000 hrs (L70@ 25°C / 77°F)

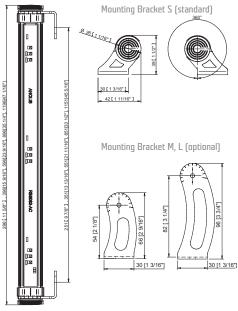
ArcControl range or any Third Party Controllers ArcPower Range

Inches: 11.67. 15.59. 23.46. 35.28. 47.08 mm: 296, 396, 596, 896, 1196 lbs: 0.42, 0.57, 0.84, 1.26, 1.70 ka: 0.19. 0.26. 0.38. 0.57. 0.77 Extruded Aluminium Silicone cover Igus CF9.03.04 - 0.5m Long - Chogori IP67 Connector In/Out version: Igus CF9.03.04 - 2x0.5m Long (2x1.64ft) - Chogori **IP67** Connectors In/Out version For Daisy Chain Connection Mounting Brackets 360° IP67 Convection -20°C / +40°C (-4°F / +104°F) +65°C @ Ambient +40°C (+149°F @ Ambient +104°F)

ETL / cETL, CE, RoHS

Line and the second filling and the

DIMENSIONS mm (in):




ACCESSORIES

Connector Chogori CGRBDU-08BFFA (Female) IP67 (Included) Connector Chogori CGRBDU-08BMMA (Male) IP67 Connector Waterproof Cap (Male) Cable Chogori (Female) - RJ45 3m Cable Chogori (Female) - RJ45 15m Cable Chogori (Female) - RJ45 20m other lengths on request

PG 2018 | www.anolis.eu





ArcLine Indoor ArcLink ArcCove



ArcLine Indoor, ArcLink, ArcCove

- ArcLine[™] 20MC, 40MC ▶ **Pg. 46**
- ArcLine[™] Optic 20MC, 40MC **▶ Pg. 47**
 - ArcLine[™] 6, 12, 18, 24, 36 **▶ Pg. 48**



- ArcLine[™] Optic 6, 12, 18, 24, 36 **▶ Pg. 49**
- ArcLine[™] 6 SW, 12 SW, 18 SW, 24 SW, 36 SW ► **Pg. 50** ArcLine[™] Optic 6 SW, 12 SW, 18 SW, 24 SW, 36 SW



ArcLink[™] 3, 4 **▶ Pg. 51** ArcLink[™] Optic 3, 4




ArcCove[™] Standard, Rail Mount, Low Profile ► **Pg. 52**



ArcCove[™] DataBox, ArcCove[™] Power MW **▶ Pg. 53**

ArcLine[™] 20MC, 40MC

Spectacular combinations of smooth colour mixing is ensured by a new generation of Cree multichip LED technology that allows the best homogeneous colour distribution and precise single point of colour emission for enhanced viewing perception. Combined with high light output and long lumen maintenance together with customizable colour variant, pixel pitch and length of the line, the Anolis ArcLine[™] redefines the standard for any modern lighting specifications.



CE SALA

TECHNICAL SPECIFICATIONS:

ELECTRICAL

Typical Power Consumption Max. Input Current

OPTICAL

Light Source Colour Variants

Beam Angle Lumen Output Delivered Projected Lumen Maintenance

CONTROL

Control System Power Supply

PHYSICAL

Width x Height x Depth

Weight

Housing

Finish Options Cables / Connections Mounting Method Adjustability Protection Factor Cooling system Operating Ambient Temperature Operating Temperature

CERTIFICATION

Listings

22W (20MC), 44W (40MC) 350mA/700mA (per channel)

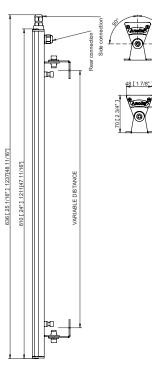
5 x (20MC) , 10 x (40MC) High Power LEDs RGBW (W=CW-6500K, NW-4200K), PW (3200K, 6500K), SW (2700-6500K) Red/Green/Blue/White, Pure White, Smart White Non-optic 20MC: 1025Im (RGBEW, non optic), 40MC: 2047Im (RGBEW, non optic) 60,000 hrs (L70@ 25°C / 77°F)

ArcControl range or any Third Party Controllers ArcPower Range

Inches: 25.04, 48.70 x 2.76 x 1.89 mm: 636, 1237 x 70 x 48 Ibs: 1.99, 3.75 kg: 0.9, 1.7 Extruded Aluminium Frosted Glass cover Silver (STD), Black/White/custom RAL (cost option) 24 AWG x 4P Cat 5 - 1.5m (4.92ft) - RJ45 Mounting Brackets +/-90° IP20 Convection -20°C / +40°C (-4°F / +104°F) +50°C @ Ambient +25°C (+122°F @ Ambient +77°F)

ETL / cETL , CE, RoHS

DIMENSIONS mm (in):



ACCESSORIES

Allen Key (Included) Splitter 1pcs (See Splitter Technical Guide) (Included) Splitter (n/a for ArcLine 40)

ArcLine[™] Optic 20MC, 40MC

This precision high quality optical system combined with a variety of lens options, ranging from the narrowest to the widest angles makes ArcLine[™] Optic MC suitable for a broad range of architectural applications. A combination of superior colour mixing and smooth light dispersion results in superior uniform colour output. The spectacular performance of the colour mixing system is ensured utilizing the new generation of Cree multichip LEDs. This allows the best homogeneous colour distribution and most precise single-point-of-colour emission. High light output and longevity of the LEDs together with customizable colour variants sees the Anolis ArcLine[™] redefining standards for any modern lighting specification.



TECHNICAL SPECIFICATIONS:

ELECTRICAL

Typical Power Consumption Max. Input Current

OPTICAL

Light Source Colour Variants

Beam Angle Lumen Output Delivered Projected Lumen Maintenance

CONTROL

Control System Power Supply

PHYSICAL

Width x Height x Depth

Weight

Housing

Finish Options Cables / Connections Mounting Method Adjustability Protection Factor Cooling system Operating Ambient Temperature Operating Temperature

CERTIFICATION

Listings

22W (20MC), 44W (40MC) 350mA/700mA (per channel)

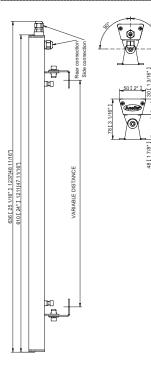
5 x (20MC) , 10 x (40MC) High Power LEDs RGBW (W=CW-6500K, NW-4200K), PW (3200K, 6500K), SW (2700-6500K) Red/Green/Blue/White, Pure White, Smart White 27°, 36°, 21°x36° 20MC: 1114lm (RGBCW at 27°), 40MC: 2222lm (RGBCW at 27°) 60,000 hrs (L70@ 25°C / 77°F)

ArcControl range or any Third Party Controllers ArcPower Range

Inches: 25.04, 48.70 x 3.07 x 1.97 mm: 636, 1237 x 78 x 50 Ibs: 2.43, 4.19 kg: 1.1, 1.9 Extruded Aluminium Glass cover Silver (STD), Black/White/custom RAL (cost option) 24 AWG x 4P Cat 5 - 1.5m (4.92ft) - RJ45 Mounting Brackets +/-9D° IP20 Convection -20°C / +40°C (-4°F / +104°F) +50°C @ Ambient +25°C (+122°F @ Ambient +77°F)

CE, RoHS, ETL/cETL





ACCESSORIES

Allen Key (Included) Splitter 1pcs (See Splitter Technical Guide) (Included) Splitter (n/a for ArcLine Optic 40)

ArcLine[™] 6, 12, 18, 24, 36

The Anolis ArcLine[™] combines state of the art lighting technology with a balanced design profile to create truly specifier-class lighting systems. Using only the finest materials and precision manufacturing techniques the Anolis ArcLine[™] provide the professional solution for your lighting requirements. The highest quality wide angle LEDs ensure that a constant effect is delivered in the widest range of application possibilities. Utilizing high-powered LEDs the Anolis ArcLine[™] is unsurpassed in performance, reliability and quality.



CE SALES

TECHNICAL SPECIFICATIONS:

ELECTRICAL

Typical Power Consumption Max. Input Current

OPTICAL

Light Source Colour Variants

Beam Angle Lumen Output Delivered Projected Lumen Maintenance

CONTROL

Control System Power Supply

PHYSICAL

Width x Height x Depth

Weight

Housing

Finish Options Cables / Connections Mounting Method Adjustability Protection Factor Cooling system Operating Ambient Temperature Operating Temperature

CERTIFICATION

Listings

6.8W, 13.6W, 20.4W, 27.2W, 40.8W 350mA/700mA (per channel)

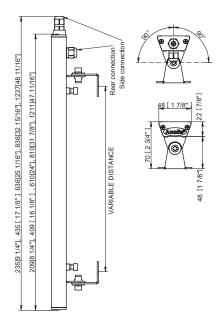
6, 12, 18, 24, 36, x High Power LEDs RGBW (W=WW-3200K, CW-6500K), RGB, R, G, B, A Red / Green / Blue / Red, Amber, Green, Blue, White Non-optic 36: 1595lm (RGB, non-optic), 3370lm (PW 3200K, non-optic) 50,000 hrs (L70@, 25°C / 77°F)

ArcControl range or any Third Party Controllers ArcPower Range

Inches: 9.25, 17.13, 25.04, 32.91, 48.70 x 2.76 x 1.89 mm: 235, 435, 636, 836, 1237 x 70 x 48 lbs: 0.66, 1.32, 1.76, 2.21, 3.31 kg: 0.3, 0.6, 0.8, 1, 1.5 Extruded Aluminium Glass cover Silver (STD), Black/White/custom RAL (cost option) 24 AWG x 4P Cat 5 - 1.5m (4.92ft) - RJ45 Mounting Brackets +/-90° IP20 Convection -20°C / +40°C (-4°F / +104°F) +50°C @ Ambient +25°C (+122°F @ Ambient +77°F)

ETL / cETL , CE, RoHS

DIMENSIONS mm (in):



ACCESSORIES

Allen Key (Included) Splitter 1pcs (See Splitter Technical Guide) (Included) Splitter (n/a for ArcLine 36)

ArcLine[™] Optic 6, 12, 18, 24, 36

The Anolis ArcLine[™] Optic range combines state of the art lighting technology with a balanced design profile to create truly specifier-class lighting systems. Using only the finest materials and precision manufacturing techniques the Anolis ArcLine[™] provides the professional solution for your lighting requirements.

The highest quality optics ensure that a constant effect is delivered in the widest range of application possibilities. Utilizing high-powered LEDs the Anolis ArcLine™ Optic range is unsurpassed in performance, reliability and quality.



TECHNICAL SPECIFICATIONS:

ELECTRICAL

Typical Power Consumption Max. Input Current

OPTICAL

Light Source Colour Variants

Beam Angle Lumen Output Delivered Projected Lumen Maintenance

CONTROL

Control System Power Supply

PHYSICAL

Width x Height x Depth

Weight

Housing

Finish Options Cables / Connections Mounting Method Adjustability Protection Factor Cooling System Operating Ambient Temperature Operating Temperature

CERTIFICATION

Listings

6.8W, 13.6W, 20.4W, 27.2W, 40.8W 350mA/700mA (per channel)

6, 12, 18, 24, 36, x High Power LEDs RGBW (W=WW-3200K, CW-6500K), R6B, R, G, B, A Red / Green / Blue / Red, Amber, Green, Blue, White 10°, 20°, 30°, 47°x11° 36: 1624Im (RGB at 10°) 50,000 hrs (L70@ 25°C / 77°F)

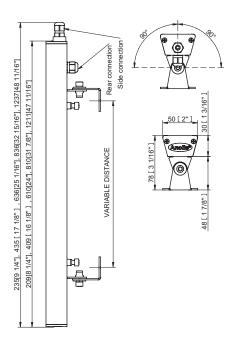
ArcControl range or any Third Party Controllers ArcPower Range

Inches: 9.25, 17.13, 25.04, 32.91, 48.70 x 3.07 x 1.97 mm: 235, 435, 636, 836, 1237 x 78 x 50 lbs: 1.06, 1.66, 2.32, 2.9, 4.2 kg:0.48, 0.75, 1.05, 1.3, 1.9 Extruded Aluminium Glass cover Silver (STD), Black/White/custom RAL (cost option) 24 AWG x 4P Cat 5 - 1.5m (4.92ft) - RJ45 Mounting Brackets +/-90° IP20 Convection -20°C / +40°C [-4°F / +104°F] +50°C @ Ambient +25°C (+122°F @ Ambient +77°F]

ETL / cETL, CE, RoHS



DIMENSIONS mm (in):



ACCESSORIES

Allen Key (Included) Splitter 1pcs (See Splitter Technical Guide) (Included) Splitter (n/a for ArcLine Optic 36)

ArcLine[™] 6 SW, 12 SW, 18 SW, 24 SW, 36 SW ArcLine[™] Optic 6 SW, 12 SW, 18 SW, 24 SW, 36 SW

When colour rendering is of utmost importance the ArcLine[™] Optic Smart White provides the solution. By combining warm white and cool white high powered LEDs with Anolis digital control, a full range of white light from 3200K to 6500K can be achieved.

All this technology is combined with the balanced design profile of the Anolis ArcLine[™] Optic along with the highest quality optics to create a truly versatile linear lighting system whenever the environment demands.



TECHNICAL SPECIFICATIONS:

ELECTRICAL

Typical Power Consumption Max. Input Current

E C E Solts

OPTICAL

Light Source Colour Variants

Beam Angle Lumen Output Delivered Projected Lumen Maintenance

CONTROL

Control System Power Supply

PHYSICAL

Width x Height x Depth

Weight

Housing

Finish Options Cables / Connections Mounting Method Adjustability Protection Factor Cooling System Operating Ambient Temperature Operating Temperature

CERTIFICATION

Listings

6.8W, 13.6W, 20.4W, 27.2W, 40.8W 350mA/700mA (per channel)

6, 12, 18, 24, 36, x High Power LEDs PW (WW-3200K, NW-4300K, CW-6500K), SW (3200-6500K) Pure White, Smart White Non-optic, 15°,25°,31°,37°, 44°x17° Optic 36: 3408Im (WW at 15°) 50,000 hrs (L70@ 25°C / 77°F)

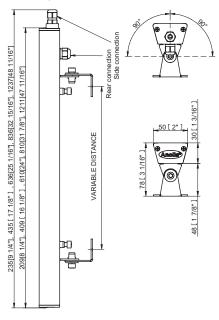
ArcControl range or any Third Party Controllers ArcPower Range

Inches: 9.25, 17.13, 25.04, 32.91, 48.70 x 2.76, 3.07 x 1.89, 1.97 mm: 235, 435, 636, 836,1237 x 70, 78 x 48, 50 lbs: 1.06, 1.66, 2.32, 2.9, 4.2 kg: 0.48, 0.75, 1.05, 1.3, 1.9 Extruded Aluminium Glass cover Silver (STD), Black/White/custom RAL (cost option) 24 AWG x 4P Cat 5 - 1.5m (4.92ft) - RJ45 Mounting Brackets +/-90° IP20 Convection -20°C / +40°C (-4°F / +104°F) +50°C @ Ambient +25°C (+122°F @ Ambient +77°F)

ETL / cETL, CE, RoHS

DIMENSIONS mm (in):

ArcLine Optic SW



ACCESSORIES

Allen Key (Included) Splitter 1pcs (See Splitter Technical Guide) (Included) Splitter (n/a for ArcLine 36/ArcLine Optic 36)

ArcLink[™] 3, 4 ArcLink[™] Optic 3, 4

The perfect companion to the ArcLine[™] range, ArcLink[™] adds a flexible dimension to linear LED lighting combining the latest high-powered LEDs with simple CAT 5 connection and complete with heat sink for thermal management. The compact ArcLink[™] can be installed virtually anywhere, including curved alcove lighting and even concealed within furniture or fittings.



TECHNICAL SPECIFICATIONS:

ELECTRICAL

Typical Power Consumption Max. Input Current

OPTICAL

Liaht Source Colour Variants

Beam Angle Lumen Output Delivered Projected Lumen Maintenance

CONTROL

Control System Power Supply

PHYSICAL

Width x Height x Depth

Weight

Housing Cables / Connections Mounting Method Protection Factor Coolina System Operating Ambient Temperature **Operating Temperature**

CERTIFICATION

Listings

ACCESSORIES

3.4W. 4.5W 350mA/700mA (per channel)

3 x. 4 x High Power LEDs RGBW (W=WW-3200K, CW-6500K), R, G, B, A, PW (3200K, 4300K, 6500K), SW (3200-6500K) Red/Green/Blue/White, Red. Green, Blue, Amber, Pure White, Smart White 10°, 22°, 30°, 34°, 46°x11°, Non Optic: 142°x134° Optic 4: 188Im (RGBWW at 10°) 50,000 hrs (L70@ 25°C / 77°F)

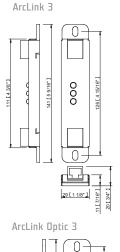
ArcControl range or any Third Party Controllers ArcPower Range

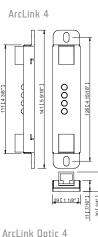
Inches: ArcLink 3- 5.55 x 0.79 x 1.14 / ArcLink 4- 5.55 x 0.79 x 1.14 Inches: ArcLink Optic 3- 5.55 x 0.95 x 1.14 / ArcLink Optic 4- 6.50 x 0.95 x 1.34 mm: ArcLink 3- 141 x 20 x 29 / ArcLink 4- 141 x 20 x 29 mm: ArcLink Optic 3- 141 x 24 x 29 / ArcLink Optic 4- 165 x 24 x 34 lbs: 0.11. 0.13 kg: 0.05, 0.06 Aluminium ArcLink Patch Cable RJ45 Mounting Holes IP20 Convection -20°C / +40°C (-4°F / +104°F) +50°C @ Ambient +25°C (+122°F @ Ambient +77°F)

ETL / cETL, CE, RoHS

ArcLink Patch Cable 10cm, x 5 (included) RJ45 Termination Plug x 1 (Included)

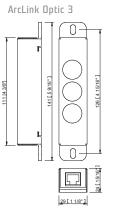
DIMENSIONS mm (in):





11143/8"

33[51/4"]



151 [5 15/16"

34 [1 5/16"] 24 [15/16"]

ArcCove[™] Standard, Rail Mount, Low Profile

Anolis ArcCove™ cleverly combines both high light output intensity with energy efficient LED technology to achieve a lighting product that offers a genuine alternative to traditional linear incandescent or fluorescent cove lighting systems.

ArcCove[™] has a streamlined profile and various mounting options meaning greater flexibility for a wider variety of applications. The latest LED chip technology combined with a plug and play set up process insures that incredible effects are simple to create.



TECHNICAL SPECIFICATIONS:

ELECTRICAL

Input Voltage Typical Power Consumption

OPTICAL

Light Source Colour Variants

Beam Angle Lumen Output Delivered

Projected Lumen Maintenance

CONTROL

Control System Power Supply

PHYSICAL

Width x Height x Depth

Weight

Housing Cables / Connections Mounting Method Adjustability Protection Factor Cooling System Operating Ambient Temperature Operating Temperature

CERTIFICATION

Listings

ACCESSORIES

24V DC

5W (Standard Power Mode), 10.8W (High Power Mode)

10 x 1W MC LEDs

RGB, PW (2700K, 6500K), SW (2700-6500K) Red / Green / Blue, Pure White, Smart White Non-optic 1711m (RGB, non-optic, High Power Mode), 951m (RGB, non-optic, Standard Power Mode)

50,000 hrs (L50@ 50°C / 122°F)

ArcCove DataBox (Optional Wireless Control) ArcCove Power MW (Optional Accessories)

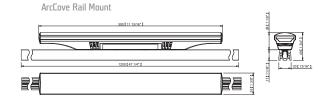
Inches: 11.81 x 1.38 x 2.14, 1.77, 1.38 mm: 300 x 35 x 54.3, 45, 35 Ibs: 0.33 kg: 0.15 Moulded Plastic and Transparent Cover 5 Wire Flat Ribbon Cable: UL2468 AWG 18/5C - In and Out Connectors Standard Adjustable Tilt / Rail Mount / Low Profile +/-90° (Standard version only) IP20 Convection -20°C / +40°C (-4°F / +104°F) +65°C @ Ambient +40°C (+149°F @ Ambient +104°F)

ETL / cETL, CE, RoHS

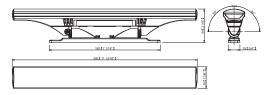
Allen Key (Included) Cable Patch ArcCove 10cm (Included)



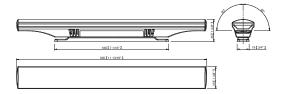
DIMENSIONS mm (in):



ArcCove Standard, Adjustable Tilt



ArcCove Straight, Low Profile



PG 2018 | www.anolis.eu

ArcCove[™] DataBox, ArcCove Power MW

To provide power and control to the ArcCove[™], the ArcCove[™] DataBox and ArcCove[™] Power MW are combined. Together they have very low power consumption yet are capable of powering up to 17 ArcCove[™] fixtures with control over 34 individual segments (2 zones per fitting), allowing creative dynamic white and colour change effects to be produced.



CE VIERS

TECHNICAL SPECIFICATIONS:

ELECTRICAL

Input Voltage Typical Power Consumption OutPut Voltage Rated Current Power Factor Protection

PHYSICAL Width y H

ArcCove Power

Width x Height x Depth

Weight Number of Led Output

Number of Led Output Zones Maximum Load Per Zone Max Cable Length

Input connection LED Output Connection Mounting Method Protection Factor Cooling System Operating Ambient Temperature

CONTROL

Control Connection Wireless DMX (Option)

PHYSICAL

ArcCove DataBox

Width x Height x Depth Weight Protection Factor

CERTIFICATION

Listings

100-277V AC 50/60 Hz

96W 24V DC 4A >95 Short Circuit, Overload, Over Voltage, Over Temperature

Inches: 7.9 x 2.8 x 1.4 mm: 200 x 70.5 x 35 Ibs: 1.15

kg: 0.52 1

 17x ArcCove (Standard Mode), 8x ArcCove (High Power Mode)

 100m Depending on number of ArcCoves

 20m From ArcCove Power to first ArcCove

 20m between ArcCoves

 3-wire cable 18AWG 3C, Length 310mm

 2-wire cable 18AWG 2C, Length 310mm

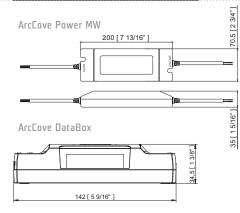
 2-wine to first Provide the second s

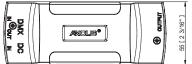
4-Digit LED display, 4 buttons DMX and Power Connection Block Lumen Radio CRMX Technology

142 x 55 x 34.5mm (5.59 x 2.17 x 1.36 in) 0.15 kg / 0.33 lbs IP20

ETL / cETL, CE, RoHS







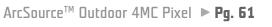
ACCESSORIES

Cable connecting ArcCove 1m Cable connecting ArcCove 2m Cable connecting ArcCove 10m Cable Patch ArcCove 10cm Cable Patch ArcCove 15cm Cable Patch ArcCove 15cm, 90° Cable Patch ArcCove 12cm, 90° Cable Patch ArcCove 15cm, 90° Mounting Rail ArcCove 1.2m Mounting Rail ArcCove 2.4m



Media Solutions







ArcSource[™] Outdoor 16MC Pixel ► **Pg.62**



Data Configurator[™] ► Pq. 57

ArcLine[™] Outdoor DVP Integral ► Pg. 56 600/900/1200



ArcDot[™] ▶ **Pg. 59**







ANOLIS Media Server™ ▶ Pg. 64



MiniMe[™] ► Pq. 65

ArcLine[™] Outdoor DVP Integral 600/900/1200

An exceptional direct view pixel controlled linear lighting solution is the latest addition to the range of media solutions from Anolis. ArcLine[™] DVP has the high IP ratings associated with all Anolis outdoor products and is manufactured to the same exacting standards. Available in a variety of lengths, all with easy to install daisy chain power and data connections, the ArcLine[™] Outdoor DVP makes an excellent choice for building highlighting and dramatic media effects.

TECHNICAL SPECIFICATIONS:

ELECTRICAL

Input Voltage Typical Power Consumption

OPTICAL Light Source

Colour Variants

Beam Angle Lumen Output (Without Diffuser) Projected Lumen Maintenance

CONTROL

Interface Protocol Control System

Power Supply

PHYSICAL

Weight

Housing Finish Options Cables / Connections Mounting Method Protection Factor IK Ratino: Cooling System **Operating Ambient Temperature**

CERTIFICATION

Listings

ACCESSORIES

100-277V AC 50/60 Hz 21W (600mm), 32W (900mm), 42W (1200mm), +/-10%

24x (600mm) / 36x (900mm) / 48x (1200mm) Mid Power RGB MultichipLEDs RGB Red/Green/Blue Non-Optic, Approx. 105° (Without Diffuser) 254lm (600mm), 381lm (900mm), 508lm (1200mm) 60.000 hrs (L70@ 25°C / 77°F)

USITT DMX512, RDM, ArtNet Anolis Data Configurator, ArcControl range Individial Control Of Each LED Integrated

Width x Height x Depth (w/out Diffuser) 600 / 900 / 1200 x 82 x 43 mm (23.62 / 35.43 / 47.24 x 3.29 x 1.69 inches) 2 kg / 4.4 lbs (600mm), 2.5kg / 5.5lbs (900mm), 2.7kg / 5.95 lbs (1200mm) Extruded Aluminum, Clear Polycarbonate Cover Silver (Aluminum) Li9YC11Y - 3xAWG16+1 (2xAWG24), IP Connectors Wall Mount, Recessed (Optional) IP66, Suitable For Wet Locations IK08 (w/out Diffuser), IK07 (w/ Diffuser) Convection -20°C / +40°C (-4°F / +104°F)

ETL / cETL, CE, RoHS pending

Wall Mount Adaptor (included) Diffuser Opal Round (optional) Diffuser Opal Flat (optional) Connection Cables, Custom Length (optional)

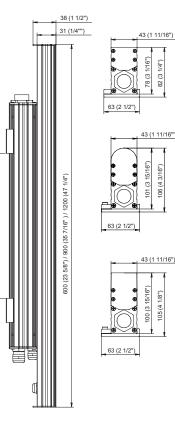


1/4")

82 (3 78 (3

43 (1 11/16"")

43 (1 11/16")



240 (9 7/16")

lax.

PG 2018 | www.anolis.eu

Data Configurator™

Designed to bring to life the media capabilities of ArcLine[™] DVP, the Anolis Data Configurator[™] is the heart of the system. Providing both power and data, the Data Configurator[™] allows you to connect up to 48m of ArcLine[™] DVP. The Data Configurator[™] has both DMX in/out and Ethernet in/out, allowing maximum compatibility with high specification media control systems. With the high IP rating associated with all Anolis exterior products, the Data Configurator[™] can be installed with confidence in virtually all environmental conditions.



TECHNICAL SPECIFICATIONS:

ELECTRICAL

Input Voltage Typical Power Consumption Max. Output Voltage

CONTROL

Interface Protocol Wireless DMX (Option) Display

PHYSICAL

Width x Height x Depth Weight Number of Outputs Total Max. Load Ethernet Connection In/Out DMX Connection In/Out Power Input Connection Output Connection Mounting Method Protection Factor IK Rating Cooling System Operating Temperature Range

CERTIFICATION

Listings

100-277V AC 50/60 Hz 1600W , +/-10% 29.5V

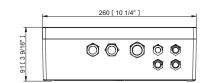
USITT DMX512, RDM, ArtNet Yes Two Row LCD Display & 4 Control Buttons

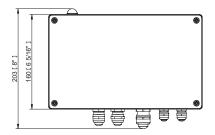
260 x 91 x 203mm (10.24 x 3.584 x 7.99 inch) 2.9 kg / 6.4 lbs 2 Max. 40x ArcLine Outdoor DVP Terminal Block Terminal Block Terminal Block 2x Power/Data Combined Out 4 Mounting Holes IP66 / Suitable For Wet Locations IK10 Convection -20°C / +40°C (-4°F / +104°F)

ETL / cETL, CE, RoHS pending



DIMENSIONS mm (in):





57

ArcPix[™]

Utilizing a high efficient Mid power LED chip ArcPix[™] is a compact RGB LED node suitable for both interior and exterior applications, plug and play electronics allow for complex pixel mapping and media effects to be achieved on structural surfaces and building facades. Up to 400 units can be combined with a single ArcPixel[™] Power unit

providing the flexibility to create dramatic visual effects.

€ C E S IP67 SEARS

TECHNICAL SPECIFICATIONS:

ELECTRICAL

Input Voltage Typical Power Consumption

OPTICAL

Light Source Colour Variants

Beam Angle Lumen Output Delivered Projected Lumen Maintenance

CONTROL

Control System Power Supply

PHYSICAL

Width x Height

Weight

Housing

Cables / Connections Mounting Method Protection Factor Impact Rating Cooling System Operating Ambient Temperature Operating Temperature

CERTIFICATION

Listings

ACCESSORIES

48V DC 0.8W

1 x MC Mid Power LED RGB Red, Green, Blue Non-optic 24Im (RGB, non-optic) 50,000 hrs (L50@, 50°C / 122°F)

Media Server ArcPixel Power

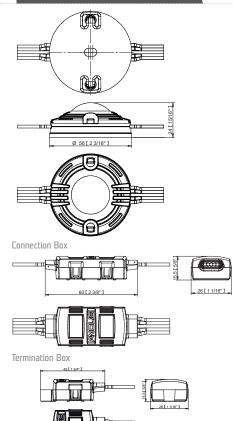
Inches: Ø2.21 x 0.95 (0.83 w/out mounting plate) mm: Ø56 x 24 (21 w/out mounting plate) lbs: 0.44 kg: 0.2 Moulded Plastic Polycarbonate Cover 5 Wire Flat Cable AWM 295720AWG - Factory Fitted Connector Mounting Plate or Direct fixing IP67 IK09 Convection -20°C / +50°C (-4°F / +122°F) +50°C @ Ambient +40°C (+122°F @ Ambient +104°F)

ETL / cETL, CE, RoHS

Connection Cable (In meters) Connection Box Termination Box (1 Per Run)

DIMENSIONS mm (in):

The second



PG 2018 | www.anolis.eu

ArcDot™

The Anolis ArcDot[™] is RGBW multichip-based high-powered multicoloured LED fixture. The unit's high light output can be pixel mapped and therefore control large scale matrix applications, as well as individual illuminating needs. It features an integrated intelligent electronic control system that guarantees flicker-free driving, thermal protection. Together with remote addressing, calibration and status messaging with the power supply unit, it ensures easy remote maintenance and long-term reliability. IP67 rated precision turned aluminum housing with frosted UV stable polycarbonate dome allows flexible solutions to both interior and exterior environments.



TECHNICAL SPECIFICATIONS:

ELECTRICAL

Input Voltage Typical Power Consumption

OPTICAL

Light Source

Colour Variants Beam Angle Lumen Output Delivered Projected Lumen Maintenance

CONTROL

Control System Power Supply

PHYSICAL

Width x Height

Weight

Housing

Finish Options Cables / Connections Mounting Method Adjustability Protection Factor IK Rating Cooling System Operating Ambient Temperature Operating Temperature

CERTIFICATION

Listings

48V DC 5.5W

1v 1

1x 10W MC LED RGBW (W=CW-6500K), PW (3200K, 6500K), SW (2700-6500K) RGBW, Pure White, Smart White Non-optic 74Im (RGBCW, non-optic, Opal Polycarbonate Dome) 50,000 hrs (L70g) 25°C / 77°F)

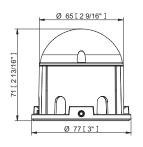
Media Server ArcPixel Power

Inches: Ø3.03 x 2.80 mm: Ø77 x 71 Ibs: 0.44 kg: 0.2 Cast Aluminium Polycarbonate Dome Silver (STD), Black/White/custom RAL [cost option] Li9Y11Y 2xAWG16+1xAWG20 - Chogori IP67 Connector Mounting Back Plate N/A IP67 IK07 Convection -20°C / +50°C [-4°F / +122°F] +45°C @, Ambient +40°C [+113°F @, Ambient +104°F]

CE, RoHS, ETL / cETL



ArcDot CONNECTION:







ACCESSORIES

Cable Connection ArcDot 2.5m Cable Connection ArcDot 20m Cable Connection ArcDot 25m Cable Connection ArcDot 2m Cable Connection ArcDot 30cm Cable Connection ArcDot 4m Cable Connection ArcDot 88m other lengths on request Terminator Active for ArcDot Terminator Passive for ArcDot Connector CGRBB-03BrFA-SL8001 (connector Male) Connector CGRBB-03303FFM-TS (T-connector)

ArcDot[™] Flash

Dramatic true strobe flash style effects can be created with the extremely bright ArcDot[™] Flash, with a flash output equivalent to a 10 Joule Xenon flash this product has to be seen to be believed. Housed in the same compact footprint as the ArcDot[™] RGBW, the ArcDot[™] Flash utilises the latest LED chip technology meaning much greater efficiency, reliability and lamp life than traditional strobe flash solutions. If a more serene effect is required the ArcDot[™] Flash also offer a continuous on operation as well a full range dimming via DMX. Building highlighting and dramatic media effects can be realised when combined with Anolis ArcPixel[™] Power.

TECHNICAL SPECIFICATIONS:

ELECTRICAL

Input Voltage Current Consumption: Average Power Consumption Temperature Protection:

OPTICAL

Light Source Flash Energy Beam Angle Projected Lumen Maintenance

CONTROL

Control System Power Supply Flash Number Of Flashes Per Minute Flash Length Synchronous Flash (all 100 units) Continuous Lit (no flashing) Individual Addressing Of Each ArcDot Flash

PHYSICAL

Width x Height x Depth

Weight

Housing Finish Options Cables / Connections Mounting Method Protection Factor IK Rating Cooling System Operating Ambient Temperature Operating Temperature

48V DC

114 mA (average), 2A/100mSec. (max.) 5.5 W Internal Chip Protection Against Overheating

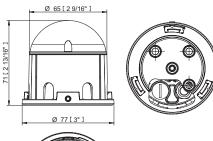
8 x White LED multichip Equivalent Of 10 Joule Xenon Flash Non-Optic 70% @ 50.000 hours

ArcPixel Power ArcPixel Power Random Flash (Factory Setting) 22-28 100W, Z5ms 25W, Z5ms 5W, Continuous Yes (Optional)

inches: Ø3.03 x 2.80 mm: Ø77 x 71 lbs: 0.44 kg: 0.2 Cast Aluminium, Polycarbonate Dome Silver, Black/White/Custom RAL (cost option) Li9Y11Y 2xAWG16+1xAWG20 - Chogori IP67 Connectors Mounting Back Plate IP67 IK07 Convection -20°C/+50°C +40°C @ Ambient +25°C [+104°F @ Ambient +77°F]



DIMENSIONS mm (in):





CERTIFICATION

Listings

ETL / cETL, CE, RoHS

ACCESSORIES

Terminator Active for ArcDot Terminator Passive for ArcDot 1m Connection Cable Chogori Male/Female 3-pin 5m Connection Cable Chogori Male/Female 3-pin 10m Connector CGRBB-03BMMA-SL8001 (Male) 3-pin Connector CGRBB-03BFFA-SL8001 (Female) 3-pin T-Connector CRGBA 3-pin 3-wire ArcDot cable

ArcSource[™] Outdoor 4MC Pixel

The ArcSource™ Outdoor 4MC Pixel features all the benefits of the highly popular ArcSource™ Outdoor 4MC, high light output, the latest multichip technology, precision optics, high IP Rating and versatile mounting. The stirrup now combined with Anolis' excellent pixel control electronics makes this product even more versatile.

Individual colour/dimming control of each ArcSource[™] Outdoor 4MC Pixel is now possible when connected to the ArcPixel[™] Power. Dynamic media style effects can be created and added to your landscape or facade installations.



TECHNICAL SPECIFICATIONS:

ELECTRICAL

Input Voltage Typical Power Consumption

OPTICAL

Light Source

Colour Variant Beam Angle Projected Lumen Maintenance

CONTROL

Control System Power Supply

PHYSICAL Dimensions (W x H x D)

Weight

Housing

Finish Options Cables / Connections Mounting Method Adjustability Protection Factor Cooling System Operating Ambient Temperature Operating Temperature

CERTIFICATION

Listings

48V 5.5W/48V

1x 15W RGBW MultichipLED RGBCW (CW-6300K), PW (6300K), SW (2700-7100K) Red/Green/Blue/White, Pure White, Smart White 7°, 24°, 34°, 42°x7°, 7°x42° 50,000 hrs (L70@ 25°C / 77°F)

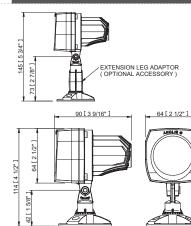
ArcPixel Power ArcPixel Power

Inches: 2.52 x 4.49 (5.71) x 3.54 mm: 64 x 114 (145) x 90 Ibs: 1.37 kg: 0.62 High Pressure Die-Cast Aluminum Body Tempered Glass Silver, Black/White/Custom RAL (cost option) Li9Y11Y, 2xAWG16+1xAWG 20 Mounting Plate (3 Fixing Holes), Spike Option +/-60° (+80° /-90° with Adaptor Plate) IP 65 Convection -20°C / +45°C (-4°F / +113°F) +75°C @ Ambient +50°C (+167°F @ Ambient +122°F)

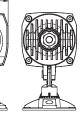
ETL / cETL, CE, RoHS



DIMENSIONS mm (in):



_Ø 62[27/16"]



ACCESSORIES

Adaptor Stand (included) Allen Key (Included) Screw M5x45 (Included) Land Spike Single (100mm) Land Spike Twin (100mm) Land Spike Single (500mm) Land Spike Twin (500mm) Lano Soike Triple (500mm) Connector Chooori CGRBDU-03BFFA (Female) IP67 Connector Chogori T Piece 3-pin Connector Waterproof Cap (Male) Cable Chooori (Female) - Chooori (Male) 3m other lengths on request Active Terminator (for ArcDot) Passive Terminator (for ArcDot) Ferrite GTFC 16-8-16 (for ArcDot) - CE only

Media Solutions

ArcSource[™] Outdoor 16MC Pixel

Combining all the features of the ArcSource[™] Outdoor 16MC, with the excellent Anolis pixel driving system, brings the ArcSource™ Outdoor 16MC Pixel into a whole new range of applications. Suitable for a variety of installations including landscape, facade and structural illumination, the ArcSource™ Outdoor 16MC Pixel can be supplied in various beam angle and colour configurations.

TECHNICAL SPECIFICATIONS:

ELECTRICAL

IInput Voltage Typical Power Consumption

OPTICAL

Light Source Colour Variants

Beam Angle Lumen Output Delivered Projected Lumen Maintenance 60,000 hrs (L70@ 25°C / 77°F)

CONTROL

Control System Power Supply

PHYSICAL

Width x Height x Depth Weight Housing

Finish Options Cables / Connections Mounting Method Adiustability **Protection Factor** IK Rating Coolina System Operating Temperature

CERTIFICATION Listings

ACCESSORIES

38W

48V (CE), 28V (US)

4 x High Power Multichip LEDs Red/Green/Blue/White. Pure White. Smart White RGBCW (CW-6300K), PW (6300K), SW (2700-7100K) 7º, 24º, 34º, 42ºx7º, 7ºx42º 1271 lm (RGBW at 7°, 700mA)

ArcPixel Power, DRS (Pixel) ArcPixel Power, DRS (Pixel)

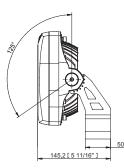
179 x 214 x 145 mm (7.0 x 8.4 x 5.7 inches) 4.5 kg (9.9 lbs) High Pressure Die-Cast Aluminium Body Tempered Glass Silver (STD), Black/White/Custom RAL (cost option) Li9Y11Y, 2xAWG16+1xAWG 20 -0.5m Long (1.64ft), Chogori IP Connector Yoke, Floor Stand (Optional) +35° / -90° IP67 / Suitable For Wet Locations IKOE Convection Operating Ambient Temperature -20°C / +45°C (-4°F / +113°F) Max. +70°C @ Ambient +45°C (+158°F @ Ambient +113°F)

ETL / cETL, CE, RoHS pending

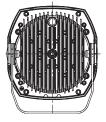
Top Hat (optional) Half Top Hat (optional) Floor Stand (optional) Tenon Adaptor (optional) Pole Clamp -single, double (optional) Land Spike (optional)



DIMENSIONS mm (in):



179 [7 1/16"] -187,1 [7 3/8" 214,3 [8 7/16"] 50[115/16"]



ACCESSORIES

Active Terminator (for ArcDot) (optional) Passive Terminator (for ArcDot) (optional) Connector Chogori T Piece 3-pin (optional) Connector Waterproof Cap (Male) (optional) Cable Chogori (Female) - Chogori (Male) 3m (optional) other lengths on request

ArcPixel[™] Power

ArcPixel[™] Power is the highly versatile power supply required for the range of pixel controlled products like ArcDot[™], ArcPix[™] and ArcSource[™] Outdoor 4MC Pixel. Multiple outputs allow a high quantity of products to be connected, while auto addressing makes installation and set up easy to facilitate. Compatible with both DMX and ArtNet protocols, integration with the media servers allows complex media programming to be achieved, giving dynamic pixel control. The ArcPixel[™] Power includes built-in web interface allowing quick overview of its settings and connected dots and also their settings via a connected PC. When a project demands pixel control ArcPixel[™] Power provides the most effective and simple solution.



TECHNICAL SPECIFICATIONS:

ELECTRICAL

Input Voltage Typical Power Consumption

CONTROL

Interface Protocol Display

PHYSICAL

Width x Height x Depth

Weight

Number of Led Output Zones Maximum Load Per Zone

Total Load

Max Cable Length

LED Output Connection

DMX Connection ArtNet Connection Power Connection: Mounting Method Protection Factor IK Rating Cooling System Operating Temperature Rangi

CERTIFICATION

Listings

ACCESSORIES

100-240V AC 50/60 Hz 650 W (+/- 10%), US version 420 W (+/- 10%)

USITT DMX512, ArtNet 4 Digit LED

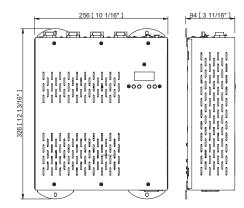
h	inches: 12.8 x 10.1 x 3.7 mm: 326 x 256 x 94 Ibs: 7.5 kg: 3.4
: Zones ne	4 [ArtNet], 3 (DMX) ArcDot (RGBW)/ArcDot Flash/ArcSource Outdoor 4MC Pixel: CE - 35 (typically 25), US - 16, ArcPix (RGB): CE -100, US - 65, ArcSource Outdoor 16MC Pixel: CE - 3, US - 2 ArcDot (RGBW)/ArcDot Flash/ArcSource Outdoor 4MC Pixel: CE - 100, US - 64, ArcPix (RGB): CE - 400, US - 260, ArcSource Outdoor 16MC Pixel: CE - 12, US - 8 ArcDot/ArcDot Flash/ArcSource Outdoor 4MC Pixel: CE - 100m @ 25 units per output (or 65m @ 35 Dots), US - 100m @ 16 units per output, ArcPix: CE - 100m @ 100 ArcPixes per output, US - 100m @ 65 ArcPixes per output. ArcSource Outdoor 16MC Pixel: CE - 100m @ 3 units per output, US - 100m @ 2 units per output
	ArcDot/ArcDot Flash/ArcSource Outdoor 4MC/16MC Pixel: Chogori IP67, 3-pin (Female) ArcPix: Sauro CGF 050 M5 3 Pin Male / Female XLR (In and Out) RJ45 Panel connector IEC C14 (socket) 4 Mounting Holes IP20 n/a Convection
e Range	-10°C / +40°C (14°F / +104°F)

ETL / cETL, CE, RoHS

Power cord IEC C13 (included) Screw terminal board Sauro CGM 050 M5 (included) Items needed for installation (quantity depends on size and type of installation), CE only: Ferrite GTFC 16-8-16 (for ArcDot/Flash, ArcSource Outdoor 4MC Pixel) Ferrite CSA19/9.4/29-4S60-EN (for ArcPix)



DIMENSIONS mm (in):



ANOLIS Media Server™

Modern media facades and Architectural media installations require advanced control solutions, in order to bring to life the dramatic effects required by today's ever more complex lighting design schemes. Anolis Media Server[™] is a DMX controllable digital media server, with a built-in 32-bit Graphics Engine able to utilise Linux and DirectX application programming interfaces to provide extensive image control of Anolis pixel controlled products such as ArcPix[™], ArcDot[™] and ArcSource[™] Dutdoor 4MC Pixel. The Anolis Media Server[™] uses DMX512 protocol to control media capabilities including loading images and movies. The graphics engine allows you manipulate position, scale, rotation, apply visual effects and colour mix each image, allowing designers to create impressive schemes for large building facade applications and control of multiple zone installations.

TECHNICAL SPECIFICATIONS:

ELECTRICAL

Input Voltage

Typical Power Consumption Power Factor

CONTROL

Display Protocol Other

HARDWARE

Motherboard Processor Memory Graphics Card Video Capture Card Hard Disc

SOFTWARE

Operation System

CONNECTIONS

Video Input

Video Output

USB DMX Data In/Out ArtNet AC Power Input 100-120V/ 200-240V AC, 50/60 Hz Auto-Switching Power Supply 100W (120VA) @ 230V 0.86

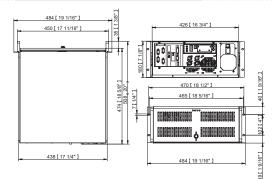
5" TFT LCD Display & Robe Navigation System USITT DMX 512, ArtNet Web Access For Total Control Of Fixture (User Library Management) Media Content Synchronization In Web Interface RDM Support 148 Control Channels Support of CITP/MSEX Protocol

Supermico C7875-0 Intel Core 13-3220 BOX (3.3GHz, LGA1155, VGA) RAM Kingston 2GB DDR3-1600MHz GIGABYTE GT630 -16 (128activ 2xDHDsD3) AVerMedia DVD EZMaker Gold HDD 2,5" 500 GB Seagate Momentus 7200.4 G-Force Gigabit Ethernet

Linux OS

Standard: 1 x S-Video (Mini Din 4 pin), 1 x Composite Video (RCA) Optional: 1 x DVI-D, 1 x VGA (Mini D-sub 15 pin) or 1 x SDI/ASI (BNC) 1x Parallel Video Output Splitted With 4 Full HD Layers Available Via 4 VGA Outputs, (4 x VGA; 15-pin HD Connectors) 6 x USB 2.0 (Series A) Locking 3-pin and 5-pin XLRs RJ45 1.5 m Power Cord With Plug

DIMENSIONS mm (in):



PHYSICAL

Width x Height x Depth

Weight Protection Factor Operating Temperature Range Maximum Housing Temperature Other

CERTIFICATION

Listings

ACCESSORIES

USB 2.0 Flash Drive With A System Recovery Utility (included) Capture Card DVI/DGA: Ncast DDC 3.1 Capture Card ASI/SDI In+Out: DTA-145-SBD Cable VGA –BNC; Male-Female Flight Case

inch: 17.24 (19.06) x 7.13 x 18.43 (19.76) mm: 438 (484) x 180 x 468 (502) lbs: 35.3 / kg: 16 IP20

0°C /+35°C (+32°F / +95°F)

CE. RoHS

40°C (+104°F) 19" Rackmount Eurocase IPC 4U 500 Removable and Washable Air Filter Lockable Front Doors

MiniMe DV™

Based on the standard MiniMe[™] fixture but in a new modern and elegant design. The Minime DV[™] is an effects lighting luminaire with the addition of full video output. This small, neat, fast moving fixture is LED driven with 20,000 hour lifetime source. Colours, gobos and beam shapes are all digitally generated by the on-board micro-media server. Custom artwork, still photographs and video can also be simply uploaded for projection, while live video can be streamed through the High Definition Multimedia Interface input. Thanks to these features bar, club and retail lighting has taken another step into the digital future.



TECHNICAL SPECIFICATIONS:

ELECTRICAL

Input Voltage Typical Power Consumption

OPTICAL

Light Source Hardware LED Life Expectancy Light Output

CONTROL

Interface Protocol Content

Ethernet Port Operating System Display

PHYSICAL

Width x Height x Depth Weight Finish Options

Control Channels Cable Connection USB Connection DMX Connection ArtNet Connection Mounting Method Protection Factor Cooling System Operating Ambient Temperature Operating Temperature Graphic Engine 100-240V AC 50/60 Hz 100W, +/-10%

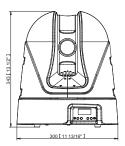
RGB LED Device Raspberry Pi Model B 512MB RAM 20,000 Hrs Comparable with 300 ANSI Lumen Fixtures

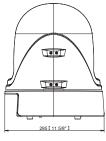
USITT DMX512, RDM, ArtNet, WIRELESS CRMX (DPTIONAL) Uploadable from USB Live Input from HDMI ArtNet Ready for CAN Linux OS Two Row LCD Display and 4 Buttons

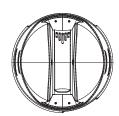
290 x 343 x 295mm (11.41 x 13.5 x 11.61 in) 6 kg / 13.2 lbs Black (matte), Black (glossy), White (glossy), Traffic Blue (glossy), Luminous Yellow (glossy), Mint Green (glossy), Traffic Red (glossy), Traffic Purple (glossy) 74 External HDMI 2 x USB 2.0 DMX In/Out - Locking 5-Pin XLR RJ45 Mounting Points - 1 Pair 1/4 Turn Locks IP70 Fan Cooled 0°C / +40°C (32°F / +104°F) +60°C @ Ambient +25°C (+140°F @ Ambient +77°F) Aspect Ratio 16:10; Throw Ratio: 3,5:1; Video speed control; Contrast Ratio: 700:1; Display Colours: 16.7; 234 Colours preprogramed including 8000k white; Digital Zoom; Resolution: WXGA (1280x800) RGB or CMY Colour Mixing: Graphic Engine: Digital gobo wheel with rotating and indexing; Built-in effects including transitions and fades; Million Horizontal and Vertical Key Stoning, Smooth Dimmer; Image Format: JPG, Video Format: MPEG4, H264.

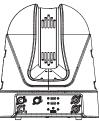


DIMENSIONS mm (in):









ETL / cETL, CE, RoHS

CERTIFICATION

Listings

ACCESSORIES

Wide Angle Lens 1:1.5 Mounting Bracket Mains PowerCon In/Open End 2m Mains PowerCon In/Schuko 2m Mains PowerCon In/CEE 16A 2m Mains PowerCon In/US 2m Daisy Chain PowerCon In/Out EU 2m Daisy Chain PowerCon In/Out EU 2m

MiniMe™

The MiniMe[™] is a unique product combining a moving head effects lighting luminaire with the addition of full video output. This compact, LED fixture is capable of producing a huge range of lighting effects combined with full video projection capabilities. The onboard micro-media server digitally generates colours, Gobos and beam shapes. Custom artwork, still photographs and video can also be simply uploaded for projection, while live video can be streamed through the HDMI input. The MiniMe[™] is a truly versatile product for architectural illumination, retail POS visuals as well as corporate logo projection.

E C E S ROHS

TECHNICAL SPECIFICATIONS:

ELECTRICAL

Input Voltage Typical Power Consumption

OPTICAL

Light Source Hardware LED Life Expectancy Light Output

CONTROL

Interface Protocol Content

Ethernet Port Operating System Display

PHYSICAL

Width x Height x Depth

Weight

Control Channels Cable Connection USB Connection DMX Connection ArtNet Connection Mounting Method Protection Factor Cooling System Operating Ambient Temperature Operating Temperature Aspect Ratio: 16:10

Resolution: WXGA (1280x800) Throw Ratio: 3,5:1 Contrast Ratio: 700:1 Display Colours: 16.7 Million 100-240V AC 50/60 Hz 100W, +/-10%

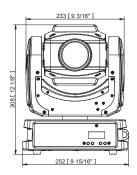
RGB LED Device Raspberry Pi Model B 512MB RAM 20,000 Hrs Comparable with 300 ANSI Lumen Fixtures

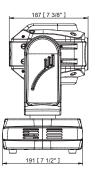
USITT DMX512, RDM, ArtNet, WIRELESS CRMX (OPTIONAL) Uploadable from USB Live Input from HDMI ArtNet Ready for CAN Linux OS Two Row LCD Display and 4 Buttons

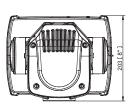
Inches: 9.8 x 13.6 x 7.52 mm: 249 x 345 x 191 lbs: 12.6 kq: 5.7 24 External HDMI 2 x USB 2.0 DMX In/Out - Locking 5-Pin XLR R145 Mounting Points - 1 Pair 1/4 Turn Locks IP20 Fan cooled 0°C / +40°C (32°F / +104°F) +60°C @ Ambient +25°C (+140°F @ Ambient +77°F) Graphic Engine - Digital gobo wheel with rotating and indexing, Video speed control RGB or CMY Colour Mixing, Digital Zoom 234 Colours preprogramed including 8000k white Built-in effects including transitions and fades Horizontal and Vertical Key Stoning, smooth dimmer Image Format: JPG, Video Format: MPEG4, H264

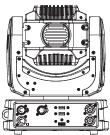


DIMENSIONS mm (in):









CERTIFICATION


Listings

ETL / cETL, CE, RoHS

ACCESSORIES

Wide Angle Lens 1:1.5 (White) Mounting Bracket (White) Mains PowerCon In/Open End 2m Mains PowerCon In/CEE 16A 2m Mains PowerCon In/LEE 16A 2m Mains PowerCon In/US 2m Daisy Chain PowerCon In/Dut EU 2m Daisy Chain PowerCon In/Dut US 2m





ArcPar



ArcPar™ S1 ► **Pg. 70**



ArcPar[™] SB1 ► **Pg. 71**



ArcPar[™] 100 ► **Pg. 72**

ArcPar[™] S1

ArcPar

The ArcPar[™] S1 incorporates a powerful single source LED module and high performance reflector, designed specifically to provide the highest quality of light. Available in a range of different colour temperatures to suit the application and combining high resolution DMX dimming and a native 23° output, make it suitable for a wide variety of applications. Designed and built entirely at our Czech facility from lightweight composite material finished in either silver or white. Supplied complete with gel frame, detachable barn door set and swivel floor stand/hanging bracket. Competitively priced and offered with a full compliment of additional cost options including: beam diffusers and plug-in wireless DMX module.

E C E S ROHS

TECHNICAL SPECIFICATIONS:

ELECTRICAL

Input Voltage Typical Power Consumption Power Supply

OPTICAL

Light Source Colour Variants

Beam Angle Lumen Output Delivered CRI Projected Lumen Maintenance

CONTROL

Interface Protocol Wireless DMX (Dption) Control System Dimmer Stand Alone Control DMX Channels DMX Modes Built in Programs Editable Programs

PHYSICAL

Width x Height x Depth Weight Finish Options Fixture Connections

Mounting Method Adjustability Protection Factor Cooling System Operating Ambient Temperature Maximum Surface Temperature

CERTIFICATION Listings

tings

100-240V, 50/60 Hz 150W @ 230V, +/-5% Electronic Auto-Ranging

130W COB LED Pure White PW (2700K, 3000K, 4000K, 5800K) 12°, 23° (Dptional Diffusers Available) 7072lm (2700K @ 23°), 8127lm (5800K @ 23°) 96 (2700K), 93 (3000K), 80 (4000K), 82 (5800K) 60,000 hrs (L70@ 25°C / 77°F)

USITT DMX512, RDM

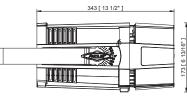
Lumen Radio CRMX Technology 2-Row LCD Display & 4 Buttons High Resolution Dimmer 0-100% Yes 1, 2, 3 3 Yes 3 [Up to 40 Steps Each]

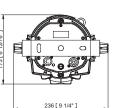
236 x 173 x 343 (449)mm (9.29 x 6.81 x 13.50 (17.68) in) 4.5 kg (9.92 lb) Silver, White Data In/Out: Locking 5-Pin XLR Power Connector: Neutrik PowerCon In/Out U-Bracket 360° IP20 Silent Fan Cooling Max. +40° C (+104° F) 80°C (176°F) @ LED Heat Sink

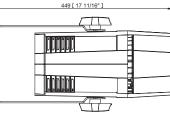
ETL / cETL, CE, RoHS



DIMENSIONS mm (in):









ACCESSORIES

Diffuser 28° for ArcPar S1 (included) Accessory Frame Adaptor (included) Gel Frame (included) Barn door for ArcPar S1 (aperture 90x90mm) (included) Wireless CRMX-LB100 Barn door for ArcPar S1 (aperture 157x157 mm) Diffuser 40° for ArcPar S1 Diffuser 50° for ArcPar S1 Diffuser 62°x 46° for ArcPar S1 Diffuser 70°x 48° for ArcPar S1 Mains Cable PowerCon In/open ended, 2m Mains Cable PowerCon In/Schuko, 2m Mains Cable PowerCon In/CEE 16A, 2m Mains Cable PowerCon In/US, 2m Daisy Chain PowerCon In/Out. EU. 2m Daisy Chain PowerCon In/Out, US, 2m

20

ArcPar™ SB1

The ArcPar[™] SB1 utilises the same high quality LED lamp source as the ArcPar[™] S1, however in instead of remote digital dimming control, the unit features a simple jog dial and button for smooth high resolution dimming adjustment and setting of required light output level. A range of different colour temperatures to suit the application with a native 23° output, makes it universally appealing. Designed and built entirely in our state of the art manufacturing facility in the Czech Republic from a lightweight composite material in silver or white finish and supplied complete with gel frame, detachable barn door set and swivel floor stand/hanging bracket. Competitively priced and offered with a full complement of additional cost options including multiple beam diffusers.

TECHNICAL SPECIFICATIONS:

ELECTRICAL

Input Voltage

Typical Power Consumption Power Supply

OPTICAL

Light Source Colour Variants

Beam Angle Lumen Output Delivered CRI Projected Lumen Maintenance

CONTROL

Setting/Control Dimmer

PHYSICAL

Width x Height x Depth Weight Finish Options AC Connection Mounting Method Adjustability Protection Factor Cooling System Operating Ambient Temperature Maximum Surface Temperature

CERTIFICATION

Listings

100-240V, 50/60 Hz (CE version), 100-277V, 50/60 Hz (US version) 150W @ 230V, +/-5% Electronic Auto-Ranging

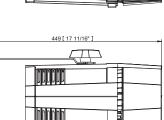
130W COB LED Pure White PW (2700K, 3000K, 4000K, 5800K) 12°, 23° (Optional Diffusers Available) 7072lm (2700K @ 23°), 8127lm (5800K @ 23°) 96 (2700K), 93 (3000K), 80 (4000K), 82 (5800K) 60,000 hrs (L70@ 25°C / 77°F)

Jog Dial & Button Manual Dimmer 0-100%

236 x 173 x 343 (449)mm (9.29 x 6.81 x 13.50 (17.68) in) 4.5 kg (9.92 lb) Silver, White 3-Core Cable U-Bracket 360° IP20 Silent Fan Cooling Max. +40° C (+104° F) 80°C (176°F) @, LED Heat Sink

ETL / cETL, CE, RoHS





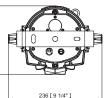
DIMENSIONS mm (in):

343 [13 1/2"



ACCESSORIES

Diffuser 28° for ArcPar SB1 (included) Accessory Frame Adaptor (included) Gel Frame (included) Barn door for ArcPar SB1 (aperture 90x90mm) (included) Barn door for ArcPar SB1 (aperture 157x157 mm) Diffuser 40° for ArcPar SB1 Diffuser 50° for ArcPar SB1 Diffuser 52°x 45° for ArcPar SB1 Diffuser 70°x 48° for ArcPar SB1



173[613/16"]

ArcPar[™] 100

The ArcPar[™] 100 is a focused beam LED light source in a traditional par can style housing fully manufactured in Europe. Key features include both CMY & RGBW colour control, tungsten emulation, selectable & variable colour temperatures and a really powerful 7° beam. The compact and lightweight moulded composite unit is complete with a combined hanging bracket/floor stand. Wireless DMX, clip-on diffusion filters and detachable barn doors, are available as additional cost options making the unit a truly flexible option for many retail, leisure and architectural applications.



TECHNICAL SPECIFICATIONS:

ELECTRICAL

Input Voltage Typical Power Consumption Power Supply

OPTICAL

Light Source Colour Variants Beam Angle Projected Lumen Maintenance

CONTROL

Interface Protocol Wireless DMX (Optional Accessory) Control System Dimmer Stand Alone DMX Channels DMX Modes Built in Programs Editable Programs

PHYSICAL

Width x Height x Depth Weight Finish Options Fixture Connections

Mounting Method Adjustability Protection Factor Cooling System Operating Ambient Temperature Maximum Surface Temperature

CERTIFICATION

Listings

100-240V, 50/60 Hz 200W @ 230V, +/-10% Electronic Auto-Ranging

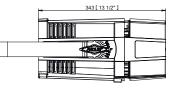
12x RGBW multichip RGBW (W=CW-6300K) 7° (10°, 20°, 40° With Optional Diffusers) 70 % @ 60.000 hours

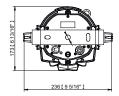
USITT DMX512, RDM Lumen Radio CRMX Technology 2-row LCD display & 4 buttons Smooth Dimmer 0-100% Yes 14, 9, 4, 30, 35, 4, 6 7 7 3 (Up to 40 Steps Each)

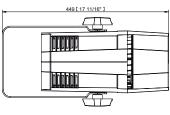
240 x 173 x 343 (449)mm (9.29 x 6.81 x 13.50 (17.68) in) 4 kg (8.8 lb) White Data In/Out: Locking 5-Pin XLR Power Connector: Neutrik PowerCon In/Out U-Bracket 360° IP20 Silent Fan Cooling Max. +40° C (+104° F) 80°C (176°F) @ LED Heat Sink

ETL / cETL, CE, RoHS

DIMENSIONS mm (in):









ACCESSORIES

Wireless CRMX-LB100 Accessory Frame Adaptor Gel Frame Barn door Diffuser 40° Diffuser 20° Diffuser 10° Mains Cable PowerCon In/Open ended, 2m Mains Cable PowerCon In/Schuko, 2m Mains Cable PowerCon In/CEE 16A, 2m Mains Cable PowerCon In/US, 2m Daisy Chain PowerCon In/Dut, EU, 2m





HRS ArcPower ArcPower Outdoor



- ArcPower[™] 48 ► **Pq. 83**
- ArcSplitter[™] 4, 2x12 **▶ Pg. 84**
- ArcPower[™] 36/K2, 72/K2 ▶ Pg. 85
 - ArcPower[™] 36/K2 SW ▶ **Pg. 86** ArcPower[™] 72/K2 SW
 - ArcPower[™] 24 Outdoor ▶ Pq. 87
 - ArcPower[™] 48 Outdoor ▶ Pg. 88
 - ArcPower[™] 192 Outdoor ► **Pq. 89**
 - ArcPower[™] 24MC (24V) ▶ Pg. 90



ArcPower[™] 70 DRS ► **Pq.76** ArcPower[™] 200 DRS ArcPower[™] 600 DRS



- ArcZone[™] DRS, ArcZone[™] DRS Pixel ▶ Pg. 78
 - ArcPower[™] Rack Unit ▶ Pg. 79 ArcPower[™] Rack Unit Pixel



ArcPower[™] 36, 72, 144, 360 **▶ Pg. 80**



ArcPower[™] 36 SW, 72 SW, 144 SW, 360 SW ▶ **Pg. 81**



ArcPower[™] 16x6 **▶ Pg. 82**

ArcPower[™] 70 DRS, ArcPower[™] 200 DRS, ArcPower[™] 600 DRS

The Anolis ArcPower[™] DRS (DIN RAIL SYSTEM) is a brand new range of products creating a system of both power supply and control for the extensive range of Anolis LED luminaries. By combining the latest LED driver technology and data protocols with the industry standard EN, IEC din rail mounting system, the ArcPower[™] DRS provides a truly flexible and efficient range of options for bringing to life both the most simple and most sophisticated of lighting schemes. Separate power supply, control and output modules allow systems to be built to meet the precise requirements of the specified products, leading to greater ease of installation and higher system efficiency.

CE Sohs

TECHNICAL SPECIFICATIONS:

ELECTRICAL

Input Voltage Max. Output Power Typical Power Consumption Max. Output Voltage

CONTROL

Control System

PHYSICAL Width x Height x Depth

Weight

Power ArcControl DRS Connection Mounting Method Protection Factor Cooling System Operating Ambient Temperature

CERTIFICATION

Listings

ACCESSORIES

ArcPower 200 DRS



100-277V AC 50/60 Hz 70W / 200W / 600W 80W / 220W / 650W, +/-10% 48V (CE), 28V, 48V (US)

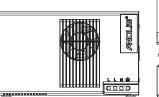
ArcControl DRS, ArcControl DRS Pixel


ArcPower 70 DRS: 161 x 128 x 83 mm (6.34 x 5.04 x 3.27 inch) ArcPower 200 DRS: 211 x 128 x 83 mm (8.31 x 5.04 x 3.27 inch) ArcPower 600 DRS: 266 x 128 x 83 mm (10.47 x 5.04 x 3.27 inch) ArcPower 70 DRS: 0.8 kg (1.76 lbs) ArcPower 200 DRS: 1.2 kg (2.65 lbs) ArcPower 600 DRS: 1.7 kg (3.75 lbs) Terminal Block (AWG 28-10) Plug-In Terminal Block Din Rail Lock IP20 / Suitable For Dry Locations Fan Cooled 0° / +50°C (+32°F / +122°F)

ETL / cETL, CE, RoHS pending

28 [5 1/16"] 25 [4 15/16"

DIN Rail Clamp (included) Cable Cover for ArcPower 70/200/600 DRS (optional) DIN Rail 35mm for DRS ArcPower DRS "DF" (Dust Filter) Version available

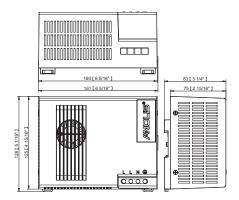




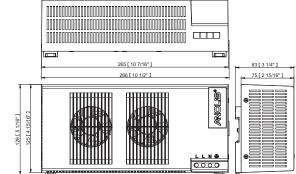


DIMENSIONS mm (in):

ArcPower 70 DRS



ArcPower 600 DRS



ArcControl[™] DRS, ArcControl[™] DRS Pixel

The Anolis ArcPower[™] DRS (DIN RAIL SYSTEM) is a brand new range of products creating a system of both power supply and control for the extensive range of Anolis LED luminaries. By combining the latest LED driver technology and data protocols with the industry standard EN, IEC din rail mounting system, the ArcPower™ DRS provides a truly flexible and efficient range of options for bringing to life both the most simple and most sophisticated of lighting schemes. Separate power supply, control and output modules allow systems to be built to meet the precise requirements of the specified products, leading to greater ease of installation and higher system efficiency.

TECHNICAL SPECIFICATIONS:

ELECTRICAL

Input Voltage Typical Power Consumption Max. Output Power

CONTROL

Interface Protocol **Operation Modes** Display

PHYSICAL

Width x Height x Depth Weight Number of LED Output Zones Max. Number of Connected ArcZones

Max. Load Per Channel Max. Load Per Output

ArcPower DRS/ArcZone DRS Connection LED Output (ArcControl DRS) LED Output (ArcControl DRS Pixel) DMX Connection In/Out Ethernet Connection Other

Mounting Method Editable Programs Protection Factor Cooling System Operating Ambient Temperature

CERTIFICATION

Listings

48V (CE), 28V, 48V (US) 4W (Without Connected LED Module) Max. Output Current (ArcControl DRS only) 350mA or 700mA (or Custom Setting 100mA-1000mA) ArcControl DRS: 134W ArcControl DRS Pixel: 150W

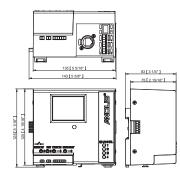
> USITT DMX512, ArtNet, MANet, MANet2, sACN DMX, Stand-Alone Graphic Touch Screen (50x40mm / 1.97x1.57 inch)

143 x 128 x 83 mm (5.63 x 5.04 x 3.27 inch) 0.5 kg (1.1 lbs) 1 ArcControl DRS: 15x ArcZone DRS or 8x ArcZone DRS Pixel ArcControl DRS Pixel: 7x ArcZone DRS Pixel or 16x ArcZone DRS ArcControl DRS (48V): Max. 12 LEDs ArcControl DRS Pixel (CE): 100x ArcPix or 35x ArcDot/ ArcSource Outdoor 4MC Pixel /ArcDotFlash/3x ArcSource Outdoor 16MC Pixel ArcControl DRS Pixel (US,48V): 65x ArcPix or 16x ArcDot/ ArcSource Outdoor 4MC Pixel /ArcDotFlash/2x ArcSource Outdoor 16MC Pixel Plug-In Terminal Block RJ45/Terminal Block (8-Pin) Terminal Blocks (3-Pin And 5-Pin) Terminal Block **RJ45** Trioger Input. Max. 5V DC (Terminal Block) 12V DC Output For DMX Controller Din Rail Lock 3 (Up To 40 Steps Each) IP20 / Suitable For Dry Locations Convection 0° / +50°C (+32°F / +122°F)

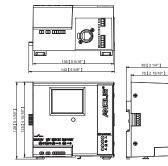
ETL / cETL, CE, RoHS pending

ArcControl DRS

DIMENSIONS mm (in):



ArcControl DRS Pixel



ACCESSORIES

ArcControl DRS: Terminal Block M. 8-Pin (included) ArcControl DRS Pixel: Terminal Blocks M, 3-Pin And 5-Pin (included) DIN Rail 35mm for DRS Terminal Block DRS, Screw Female (5-pin) Terminal Block DRS, Screw Male (5-pin) Cable Flat UL2468#AWG18 ArcZone DRS 0-10V, ArcZone DRS 0-10V (LV) ArcZone DRS RTC

ArcZone[™] DRS, ArcZone[™] DRS Pixel

The Anolis ArcPower[™] DRS (DIN RAIL SYSTEM) is a brand new range of products creating a system of both power supply and control for the extensive range of Anolis LED luminaries. By combining the latest LED driver technology and data protocols with the industry standard EN, IEC din rail mounting system, the ArcPower[™] DRS provides a truly flexible and efficient range of options for bringing to life both the most simple and most sophisticated of lighting schemes. Separate power supply, control and output modules allow systems to be built to meet the precise requirements of the specified products, leading to greater ease of installation and higher system efficiency.

CE SROHS

TECHNICAL SPECIFICATIONS:

ELECTRICAL

Input Voltage Typical Power Consumption Max. Output Current (ArcControl DRS only) Max. Output Power

CONTROL

Width x Height x Depth Weight Number of LED Output Zones Max. Load Per Channel Max. Load Per Output

ArcControl DRS/ArcZone DRS Connection LED Output (ArcZone DRS) LED Output (ArcZone DRS Pixel) Mounting Method Max. Cable Length (ArcControl DRS only) Protection Factor Cooling System Operating Ambient Temperature

CERTIFICATION

Listings

ACCESSORIES

48V (CE), 28V, 48V (US) 2W (Without Connected LED Module) 350mA or 700mA (or Custom Setting 100mA-1000mA) ArcZone DRS: 134W ArcZone DRS Pixel: 150W

38 x 128 x 83 mm (1.50 x 5.04 x 3.27 inch) 0.2 kg (0.44 lbs)

ArcControl DRS (48V): Max. 12 LEDs ArcControl DRS Pixel (CE): 100x ArcPix or 35x ArcDot/ ArcSource Outdoor 4MC Pixel /ArcDotFlash/3x ArcSource Outdoor 16MC Pixel ArcControl DRS Pixel (US,48V): 65x ArcPix or 16x ArcDot/ ArcSource Outdoor 4MC Pixel /ArcDotFlash/2x ArcSource Outdoor 16MC Pixel Plug-In Terminal Block RU45/Terminal Block (8-Pin) Terminal Blocks (3-Pin And 5-Pin) Din Rail Lock 80m (350mA), 20m (700mA) IP20 / Suitable For Dry Locations Convection 0° / +50°C (+32°F / +122°F)

ETL / cETL, CE, RoHS pending

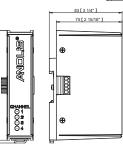
ArcZone DRS: Terminal Block M, 8-Pin (included) ArcControl DRS Pixel: Terminal Blocks M, 3-Pin And 5-Pin (included) DIN Rail 35mm for DRS Terminal Block DRS, Screw Female (5-pin) Terminal Block DRS, Screw Male (5-pin) Cable Flat UL2468#AWG18 ArcZone DRS 0-10V, ArcZone DRS 0-10V (LV) ArcZone DRS RTC



DIMENSIONS mm (in):

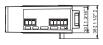
ArcZone DRS

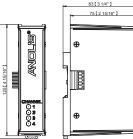




ArcZone DRS Pixel

28 5 1/16"





PG 2018 | www.anolis.eu

ArcPower[™] Rack Unit, ArcPower[™] Rack Unit Pixel

Continuing the success of the ArcPower[™] 384 Rack Mount, the NEW ArcPower[™] Rack Unit integrates the latest technology to offer even greater performance in terms of both efficiency and flexibility.





TECHNICAL SPECIFICATIONS:

ELECTRICAL

Input Voltage Typical Power Consumption Max. Output Current (Rack Unit only) Max Output Voltage

CONTROL

Interface Protocol Operation Modes Control System

PHYSICAL

Width x Height x Depth Weight Number of LED Output Zones Typical Max. Load Per Channel (48V) Typical Max. Load Per Output (Pixel, 48V)

LED Output

DMX Connection In/Out Ethernet Connection Other

Editable Programs Mounting Method Protection Factor Cooling System Operating Ambient Temperature Operating Temperature Total Heat Dissipation (calculated)

CERTIFICATION

Listings

ACCESSORIES

100-240V AC 50/60 Hz (CE), 100-277V AC 50/60 Hz (US) 1400W +/-10% 350mA, 700mA, custom 100mA-1000mA Per Channel 48V (CE), 28V, 48V (US)

USITT DMX512, ArtNet, MANet, MANet2, sAEN DMX, Master/Slave, Stand-Alone Graphic Touch Screen (50x40mm / 1.97x1.57 inch)

484 (432) x 90 x 321 (282) mm (19.05 (17.00) x 3.54 x 12.64 (11.10) inch) 6.5 kg / 14.3 lbs 8

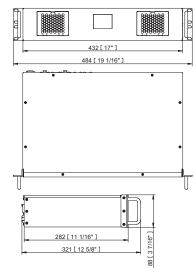
Max. 12 LEDs

(CE): 100x ArcPix or 35x ArcDot/ArcSource Outdoor 4MC Pixel /ArcDotFlash/3x ArcSource Outdoor 16MC Pixel (US,48V): 65x ArcPix or 16x ArcDot/ArcSource Outdoor 4MC Pixel /ArcDotFlash/2x ArcSource Outdoor 16MC Pixel Rack Unit: RJ45/Terminal Block (8-Pin) Rack Unit Pixel: Terminal Blocks (3-Pin And 5-Pin) Terminal Block (2x 3-Pin XLR) **RJ45** Trigger Input, Max. 5V DC (Terminal Block) 12V DC Output For DMX Controller 3 (Up To 40 Steps Each) Rack Mount IP20 / Suitable For Dry Locations Fan Cooled 0° / +40°C (+32°F / +104°F) +75°C @ Ambient +50°C (+167°F @ Ambient +122°F) 4770 BTU/h


ETL / cETL, CE, RoHS pending

Rack Unit: 8x Terminal Block M, 8-Pin (included) Rack Unit Pixel: 8+8 Terminal Blocks M, 3-Pin And 5-Pin (included)


DIMENSIONS mm (in):



ArcPower Rack Unit - rear panel



ArcPower Rack Unit Pixel - rear panel



ArcPower[™] 36, 72, 144, 360

The Anolis range of LED lighting fixtures is brought to life with power and control via the ArcPower[™] range. Manufactured from only the highest quality components the ArcPower[™] range produces both the performance and reliability required for modern lighting solutions. Using industry standard protocols such as DMX 512 and RS232 along with globally recognized RJ45 connectors the ArcPower[™] range is the lighting designer's perfect solution.

€ C E Sohs Lars

TECHNICAL SPECIFICATIONS:

ELECTRICAL

Input Voltage Typical Power Consumption Max Output Current

CONTROL

Interface Protocol Operation Modes Display

PHYSICAL

Width x Height x Depth

Weight

Number of Led Output Zones Maximum Load Per Zone

Total Load

DMX Channels

DMX Modes Built in Programs Editable Programs

Max Cable Length LED Output Connection DMX Connection RS232 Connection Mounting Method

Protection Factor Cooling System Operating Temperature Range

CERTIFICATION

Listings

100-240V AC 50/60 Hz 60W, 120W, 240W, 840W, +/-10% 350mA Per Colour

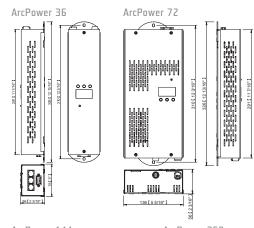
USITT DMX512, DyNet, RS232 DMX, Master/ Slave, Stand-Alone 3 Digit LED

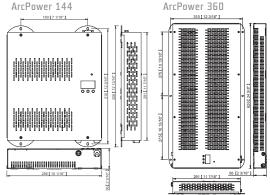
Inches: 36 - 12.84 x 2.21 x 2.99, 72 - 12.84 x 2.21 x 5.35, 144 - 12.84 x 2.21 x 10.08. 360 - 24.65 x 2.21 x 12.84 mm: 36 - 326 x 56 x 76, 72 - 326 x 56 x 136, 144 - 326 x 56 x 256, 360 - 626 x 56 x 326 lbs: 36 - 2.43, 72 - 4, 144 - 6.4, 360 - 13.9 kg: 36 - 1.1, 72 - 1.8, 144 - 2.9, 360 - 6.3 36 - 1, 72 - 2, 144 - 4, 360 - 10 RGB: 36 x 1W LEDs RGBW: 42 x 1W LEDs RGBW (MC): 10x MC LED's RGB: 36 x 1W LEDs. 72 x 1W LEDs. 144 x 1W LEDs. 360 x 1W LEDs RGBW: 42 x 1W LEDs, 84 x 1W LEDs, 168 x 1W LEDs, 420 x 1W LEDs RGBW (MC): 10 x MC LEDs, 20 x MC LEDs, 40 x MC LEDs, 100 x MC LEDs 36 - 3, 4, 6, 7, 4, 72 - 6, 8, 11, 4, 4, 144 - 12, 16, 19, 4, 4, 360 - 30, 40, 43, 4, 5 36 - 5, 72 - 5, 144 - 5, 360 - 5 36 - 10, 72 - 6, 144 - 6, 360 - 6 36 - 3 (Upto 50 Steps Each), 72 - 3 (Upto 50 Steps Each), 144 - 3 (Upto 50 Steps Each), 360 - 3 (Upto 30 Steps Each) 80m Max Per Zone **RJ45 RJ45** DE-9 (Male) 36 - 2 Mounting Holes, 72 - 2 Mounting Holes, 144 - 4 Mounting Holes 360 - 6 Mounting Holes IP70 Convection -10°C / +40°C (14°F / +104°F)

CE, RoHS, ETL / cETL



DIMENSIONS mm (in):





ACCESSORIES

Cable Joiner (included) RJ45 / DMX 3 Pin Adaptor RJ45 / DMX 5 Pin Adaptor

80

ArcPower[™] 36 SW, 72 SW, 144 SW, 360 SW

The ArcPower[™] 36, 72, 144 SmartWhite bring life to the Anolis SmartWhite range of LED lighting fixtures. Electronic dimming of the individual white channels allows smooth fading through a range of available colour temperatures, allowing for precise control of the colour rendering for the widest range of applications. Using industry standard protocols such as DMX 512 and RS232 along with alobally recognized RJ45 connectors the ArcPower[™] SmartWhite range is the lighting designer's perfect solution for variable white light applications.

E C E S ROHS

TECHNICAL SPECIFICATIONS:

ELECTRICAL

Input Voltage Typical Power Consumption

Max Output Current

CONTROL

Interface Protocol **Operation Modes** Display

PHYSICAL

Width x Height x Depth

Weight

Number of Led Output Zones Maximum Load Per 7one

Total Load

DMX Channels

DMX Modes Built in Programs Editable Programs

Max Cable Length LED Output Connection DMX Connection RS232 Connection Mounting Method

Protection Factor **Cooling System Operating Temperature Range**

CERTIFICATION Listings

100-240V AC 50/60 Hz 60W, 120W, 240W, 840W, +/-10%

350mA Per Colour

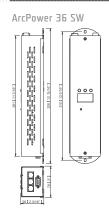
USITT DMX512. DvNet. RS232 DMX, Master/ Slave, Stand-Alone 3 Digit LED

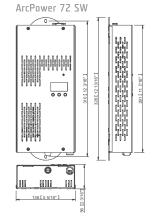
Inches: 36 - 12.84 x 2.21 x 2.99, 72 - 12.84 x 2.21 x 5.35, 144 - 12.84 x 2.21 x 10.08, 360 - 24.65 x 2.21 x 12.84 mm: 36 - 326 x 56 x 76, 72 - 326 x 56 x 136, 144 - 326 x 56 x 256, 360 - 626 x 56 x 326 lbs: 36 - 2.43, 72 - 4, 144 - 6.4, 360 - 13.9 kg: 36 - 1.1, 72 - 1.8, 144 - 2.9, 360 - 6.3 36 - 1, 72 - 2, 144 - 4, 360 - 10 SW: 36 x 1W LED's SW (MC): 10 x MC LEDs SW: 36 x 1W LEDs, 72 x 1W LED's, 144 x 1W LED's, 360 x 1W LEDs SW (MC): 36 - 10 x MC LEDs. 72 - 20 x MC LED's. 144 - 40 x MC LED's. 360 - 100 x MC LEDs 36 - 2, 1, 2, 4, 3, 72 - 4, 1, 3, 6, 3, 6, 144 - 8, 1, 5, 10, 3, 12, 360 - 20, 1, 11, 22 36 - 5, 72 - 6, 144 - 6, 360 - 4 36 - 2, 72 - 2, 144 - 2, 360 - 3 36 - 1 (up to 50 Steps Each), 72 - 1 (up to 50 Steps Each), 144 - 1 (up to 50 Steps Each), 360 - 1 (up to 30 Steps Each) 80m Max Per Zone **RJ45 RJ45** DE-9 (Male) 36 - 2 Mounting Holes, 72 - 2 Mounting Holes, 144 - 4 Mounting Holes 360 - 6 Mounting Holes IP20 Convection -10°C / +40°C (14°F / +104°F)

CE, RoHS, ETL / cETL



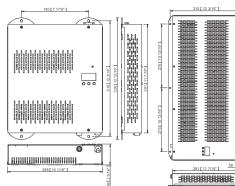
DIMENSIONS mm (in):





ArcPower 144 SW

ArcPower 360 SW



Cable Joiner (included) RJ45 / DMX 3 Pin Adaptor RJ45 / DMX 5 Pin Adaptor

56 2 3

ArcPower[™] 16x6

When individual fixture control is required the ArcPower[™] 16x6 comes into its own. With 16 separately DMX addressable outputs the ArcPower[™] 16x6 can be used to control complex patterns and matrixes. Each output is able to power up to 6 LEDs making this the perfect control option for ArcSource[™] 1MC, 4MC and ArcLink[™] products. With built-in programs and user editable programs the ArcPower[™] 16x6 can be linked to further units and operated in a master/slave configuration. The ArcPower[™] 16x6 can also be linked via DMX to the other ArcPower[™] units in the range.

CE VARS

TECHNICAL SPECIFICATIONS:

ELECTRICAL

Input Voltage Typical Power Consumption Max Output Current

CONTROL

Interface Protocol Operation Modes Display

PHYSICAL

Width x Height x Depth

Weight

Number of Led Output Zones Maximum Load Per Zone Total Load

DMX Channels DMX Modes Built In Programs Editable Programs Max Cable Length LED Dutput Connection DMX Connection Mounting Method Protection Factor Cooling System Operating Temperature Range

CERTIFICATION

Listings

ACCESSORIES

100-240V AC 50/60 Hz 120W (+/- 10%) 350mA Per Colour

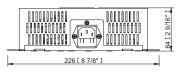
USITT DMX512 DMX, Stand-Alone 4 Digit LED

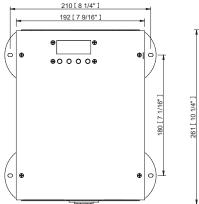
Inches: 10.28 x 2.52 x 8.9 mm: 261 x 64 x 226 lbs: 4.41 kq: Z RGB Mode - 16, RGBW Mode - 12 RGB - 6 x 1W LEDs, RGBW - 8 x 1W LEDs RGBW (MC) - 2 x MC LEDs RGB - 16 x 6 x 1W LEDs, RGBW - 12 x 8 x 1W LEDs, RGBW (MC): 12 x 2 x MC LEDs 3, 5, 48, 50, 4, 6, 48, 50 8 None 2 (up to 64 Steps Each) 20m Per Zone (Max. 80m Total Cable Lenoth on Zones 1-8 and 9-16) RJ45 RJ45 4 Mounting Holes IP20 Convection


-10°C / +40°C (14°F / +104°F)

CE, RoHS Cable Joiner (Included) RJ45 / DMX 3 Pin Adaptor RJ45 / DMX 5 Pin Adaptor

DIMENSIONS mm (in):







PG 2018 | www.anolis.eu

ArcPower[™] 48

The ArcPower[™] has been designed and manufactured to the same high standards as the ArcPower[™] 36 to bring to life the phenominal ArcPad[™] 48 range. Delivering the perfect balanced power to the ArcPad[™] 48's rebel LEDs the ArcPower[™] 48 means that ArcPads[™] are able to be seamlessly integrated into installations combining other Anolis products.

Multi connectivity including DMX, RS232, and Dynet via industry standard CAT5 connections means ArcPower™ 48 is easily interfaced with the widest variety of standard lighting control systems.

CE KOHS STRANS

TECHNICAL SPECIFICATIONS:

ELECTRICAL

Input Voltage Typical Power Consumption Max Output Current

CONTROL

Interface Protocol Operation Modes Display

PHYSICAL

Width x Height x Depth

Weight

Number of Led Output Zones Maximum Load Per Zone Total Load DMX Channels DMX Modes Built in Programs Editable Programs Max Cable Length LED Output Connection DMX Connection RS232 Connection Mounting Method Protection Factor Cooling System Operating Temperature Range

CERTIFICATION

Listings

ACCESSORIES

100-240V AC 50/60 Hz 60W +/-10% 700mA (White, Green, Blue) 420mA (Red)

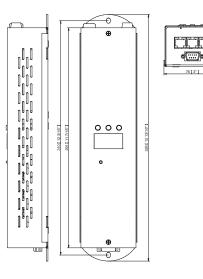
USITT DMX512, DyNet, RS232 DMX, Master/ Slave, Stand-Alone 3 Digit LED

Inches: 12.84 x 2.21 x 2.99 mm: 326 x 56 x 76 lbs: 2.43 kg: 1.1 1 RGBW - 48x 3W LED's RGBW - 48x 3W LED's 3, 4, 6, 7, 4, 2 6 1П 3 (up to 50 Steps Each) 40m Max Per Zone RJ45 RJ45 DE-9 (Male) 2 Mounting Holes IP20 Convection -10°C / +40°C (14°F / +104°F)

CE, RoHS

Cable Joiner (included) RJ45 / DMX 3 Pin Adaptor RJ45 / DMX 5 Pin Adaptor





83

ArcSplitter[™] 4, 2x12

CE, RoHS

The ArcSplitter[™] unit splits LED outputs of the ArcPower[™] drivers into several branches. The ArcSplitter[™] allows cabling of multiple LED modules to be easier and faster. Small and compact in design, mounting holes in the unit's housing allows easy installation without needing an extra PSU. All splitters are equipped with RJ45 sockets for data input/output. The ArcSplitter[™] 4 splits one LED output of the ArcPower[™] driver into 4 branches. The ArcSplitter[™] 2x12 splits two LED outputs of the ArcPower[™] driver into 12 branches each.



CE S BOHS

TECHNICAL SPECIFICATIONS:

PHYSICAL

Number of LED Outputs Width x Height x Depth

Weight

LED Connection Construction Mountina

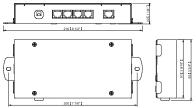
4, Zx1Z Inches: 8.50 x 1.26 x 3.74 (ArcSplitter 2 x 12 - 18.19 x 1.77 x 6.06) mm: 216 x 32 x 95 (ArcSplitter 2 x 12 - 462 x 45 x 154) lbs: 1.10 (ArcSplitter 2 x 12 - 4.19) kg: 0.5 (ArcSplitter 2 x 12 - 1.9) RJ45 Sheet Metal Housing 2 Mounting Holes (4 Mounting Holes) Rackmount version available for ArcSplitter 2 x 12

CERTIFICATION


Listings



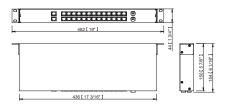
ArcSplitter 4







ArcSplitter 2x12 (with rack holders)



ArcPower[™] 36/K2, 72/K2

When high output Anolis products of 700mA range need power and control the ArcPower 36/K2[™] or ArcPower 72/K2[™] can be used to all effects. Utilizing industry standard CAT5 connectors along with DMX 512 and RS232 inputs the ArcPower 36/K2[™] and ArcPower 72/K2[™] include built-in programs as well as onboard programming which allows it to be integrated with ease into virtually any lighting control system.

CE SOHS

TECHNICAL SPECIFICATIONS:

ELECTRICAL

Input Voltage Typical Power Consumption Max Output Current

CONTROL

Interface Protocol Operation Modes Display

PHYSICAL

Width x Height x Depth

Weight

Number of Led Output Zones Maximum Load Per Zone

Total Load

DMX Channels DMX Modes Built in Programs Editable Programs Max Cable Length LED Output Connection DMX Connection RS232 Connection Mounting Method Protection Factor Cooling System Operating Temperature Range

CERTIFICATION

Listings

ACCESSORIES

100-240V AC 50/60 Hz 120W (36/K2) 240W (72/K2) +/-10% 700mA Per Colour

USITT DMX512, DyNet, RS232 DMX, Master/ Slave, Stand-Alone 3 Digit LED

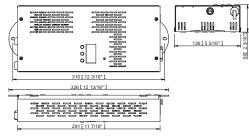
Inches: 36 - 12.84 x 2.21 x 5.35. 72 - 12.84 x 2.21 x 10.08 mm: 36 - 326 x 56 x 136. 72 - 326 x 56 x 256 lbs: 36 - 4, 72 - 6.4 ka: 36 - 1.8. 72 - 2.5 36 - 1.72 - 2 RGB: 36 - 36 x 3W LEDs, 72 - 36 x 3W LEDs RGBW: 36 - 42 x 3W LEDs. 72 - 42 x 3W LEDs RGBW (MC): 36 - 10 x MC LEDs, 72 - 10 x MC LEDs RGB: 36 - 36 x 3W LEDs, 72 - 72 x 3W LEDs RGBW: 36 - 42 x 3W LEDs. 72 - 84 x 3W LEDs RGBW (MC): 36 - 10 x MC LEDs. 72 - 20 x MC LEDs 36 - 3, 4, 6, 7, 4, 72 - 6, 8, 11, 4, 4 36 - 5, 72 - 5 36 - 10, 72 - 6 36 - 3 (Upto 50 Steps Each), 72 - 3 (Upto 30 Steps Each) 20m Max Per Zone RJ45, 72 RJ45 DE-9 (Male) 36 - 2 Mounting Holes, 72 - 4 Mounting Holes IP20 Convection -10°C / +40°C (14°F / +104°F)

CE, RoHS

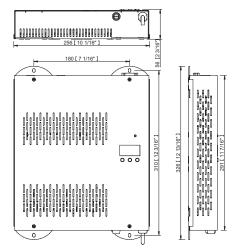
Cable Joiner (included) RJ45 / DMX 3 Pin Adaptor RJ45 / DMX 5 Pin Adaptor



ArcPower 36/K2



ArcPower 72/K2



DRS, ArcPower, ArcPower Outdoor

ArcPower™ 36/K2 SW, 72/K2 SW

The ArcPower[™] 36/K2, 72/K2 SmartWhite represent ideal drivers for Anolis 700mA LED modules. Specific property of the drivers – electronic dimming of the individual white channels - provides smooth fading through range of available colour temperatures allowing for precise control of the colour rendering for applications in the decorative and architectural lighting fields. Utilizing the industry standard CAT5 connectors, user-friendly programmability, DMX 512/RS232 inputs as well as support of DyNet protocol both drivers can be easily integrated with any lighting systems.



TECHNICAL SPECIFICATIONS:

ELECTRICAL

Input Voltage Typical Power Consumption Max Output Current

CONTROL

Interface Protocol Operation Modes Display

PHYSICAL

Width x Height x Depth

Weight

Number of Led Output Zones Maximum Load Per Zone

Total Load

DMX Channels DMX Modes Built in Programs Editable Programs Max Cable Length LED Dutput Connection DMX Connection RS232 Connection Mounting Method Protection Factor Cooling System Operating Temperature Range

CERTIFICATION Listings

ACCESSORIES

100-240V AC 50/60 Hz 120W (36/K2) 240W (72/K2) +/-10% 700mA Per Colour

USITT DMX512, DyNet, RS232 DMX, Master/ Slave, Stand-Alone 3 Digit LED

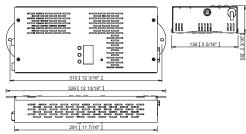
Inches: 36 - 12.84 x 2.21 x 5.35, 72 - 12.84 x 2.21 x 10.08 mm: 36 - 326 x 56 x 136. 72 - 326 x 56 x 256 lbs: 36 - 4, 72 - 6,4 kg: 36 - 1.8, 72 - 2.5 36 - 1.72 - 2 SW: 36 - 36 x 3W LEDs, 72 - 36 x 3W LEDs SW (MC): 36 - 10 x MC LEDs, 72 - 10 x MC LEDs SW: 36 - 36 x 3W LEDs, 72 - 72 x 3W LEDs SW (MC): 36 - 10 x MC LEDs, 72 - 20 x MC LEDs 36 - 2, 1, 2, 4, 3, 72 - 4, 1, 3, 6, 3, 6 36 - 5, 72 - 6 36 - 2, 72 - 2 36 - 1 (up to 50 Steps Each), 72 - 1 (up to 30 Steps Each) 20m Max Per Zone RJ45.72 RJ45 DE-9 (Male) 36 - 2 Mountina Holes. 72 - 4 Mountina Holes IP20 Convection -10°C / +40°C (14°F / +104°F)

CE, RoHS

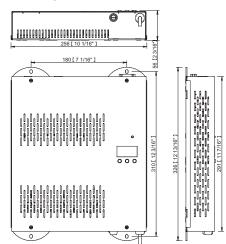
Cable Joiner (included) RJ45 / DMX 3 Pin Adaptor RJ45 / DMX 5 Pin Adaptor

DIMENSIONS mm (in):

ArcPower 36/K2 SmartWhite



ArcPower 72/K2 SmartWhite



oG 2018 | www.anolis.eu

ArcPower[™] 24 Outdoor

Robust durable construction and excellent IP rating brings the benefits of the Anolis ArcPower[™] to exterior installations in the toughest environmental conditions. Capable of operating in high ambient temperatures as well as sub-zero conditions, the ArcPower[™] Outdoor 24 maintains extreme reliability where it's needed most at the heart of the system. With a wireless control option available only line voltage is required at the point of installation.



TECHNICAL SPECIFICATIONS:

ELECTRICAL

Input Voltage Typical Power Consumption Max Output Current

CONTROL

Interface Protocol Operation Modes Display

PHYSICAL

Width x Height x Depth

Weight

Number of Led Output Zones Maximum Load Per Zone

Lighting Effects

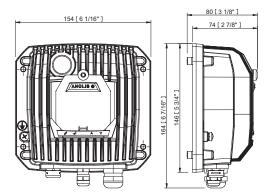
DMX Channels DMX Modes Editable Programs Max Cable Length LED Output Connection Finish Options Mounting Method Protection Factor IK Rating Cooling System Operating Temperature Range 100-240 VAC 50/60 Hz (CE), 120-277VAC 50/60 Hz (US)* 70W +/-10% 350mA or 700mA Per Colour

USITT DMX512, RDM, WIRELESS CRMX (DPTIONAL) DMX, Stand-Alone Two Row LCD and Control Buttons

Inches: 6.06 x 6.46 x 3.23 mm: 154 x 164 x 82 lbs: 3.1 kg: 1.4 1 RGBW MC - 6 x 10W MC RGBW RGBW - 24 x 1W/3W LEDs 700mA - 24 LEDs - Max. 6 LEDs Per Colour 350mA - 24 LEDs – Max. 6 LEDs Per Colour RGBW Colour Mixing Virtual Colour Wheel Adjustable Strobe Sequences White Colour Balance Adjusting 16-Bit Dimming 0-100% (RGBW) 2, 3, 4, 9 / (SW) 2, 2, 6 / (SC) 1, 3 (RGBW) 4 / (SW) 3 / (SC) 2 3 (Up to 40 Steps Each) 80m Max (350mA) 20m Max (700mA) LiYY 8xAWG22 - 1x 0.5m Long (1.64ft), Chogori IP67 Connector Silver, Black, White, Custom RAL (cost option) **4** Mounting Holes IP67 (IP66 Junction Box) N/A Convection +60°C @ Ambient +40°C (+140°F @ Ambient +104°F)

DIMENSIONS mm (in):

00 00



CERTIFICATION

Listings ACCESSORIES ETL / cETL, CE, RoHS pending

Junction Box (included) Gasket Cable Grommet M20 (Included) Connector Chogori CGRBDU-08BMMA-SL8001 (Male) IP67 (included)

ArcPower[™] 48 Outdoor

When working on larger scale installations the ArcPower[™] Outdoor 48 offers double the capacity of the ArcPower[™] Outdoor 24 while combined with the same robust durable construction and excellent IP rating. It brings the benefits of the Anolis ArcPower[™] to exterior installations in the toughest environmental conditions. Capable of operating in high ambient temperatures as well as sub-zero conditions, the ArcPower[™] Outdoor 48 maintains extreme reliability where it's needed most, at the heart of the system. With a wireless control option available only line voltage is required at the point of installation.

€ C E Sohs IP67 5

TECHNICAL SPECIFICATIONS:

ELECTRICAL

Input Voltage Typical Power Consumption Max Output Current

CONTROL

Interface Protocol Operation Modes Display

PHYSICAL

Width x Height x Depth

Weight

Number of Led Output Zones Maximum Load Per Zone

Lighting Effects

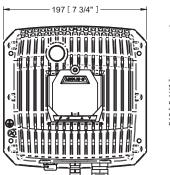
DMX Channels DMX Modes Editable Programs Max Cable Length LED Output Connection Finish Options Mounting Method Protection Factor Cooling System Operating Temperature Range 100-240 VAC 50/60 Hz (CE), 120-277VAC 50/60 Hz (US)* 130W +/-10% 350mA or 700mA Per Colour

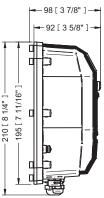
USITT DMX512, RDM, WIRELESS CRMX (DPTIONAL) DMX, Stand-Alone Two Row LCD and Control Buttons

Inches: 7.76 x 8.27 x 3.94 mm: 197 x 210 x 100 lbs: 8.82 kq: 4 1 RGBW MC - 12 x 10W MC RGBW RGBW - 48 x 1W/3W LEDs 700mA - 48 LEDs – Max. 12 LEDs Per Colour 350mA - 48 LEDs – Max. 12 LEDs Per Colour **RGBW** Colour Mixina Virtual Colour Wheel Adjustable Strobe Sequences White Colour Balance Adjusting 16-Bit Dimmina 0-100% (RGBW) 2, 3, 4, 9 / (SW) 2, 2, 6 / (SC) 1, 3 (RGBW) 4 / (SW) 3 / (SC) 2 3 (Up to 40 Steps Each) 80m Max (350mA) 20m Max (700mA) LiYY 8xAWG22 - 1x 0.5m Long (1.64ft), Chogori IP67 Connector Silver, Black, White, Custom RAL (cost option) 4 Mounting Holes IP67 (IP66 Junction Box) Convection +60°C @ Ambient +40°C (+140°F @ Ambient +104°F)



DIMENSIONS mm (in):





CERTIFICATION

Listings

ACCESSORIES

Junction Box (included) Gasket Cable Grommet M20 (Included) Connector Chogori CGRBDU-08BMMA-SL8001 (Male) IP67 (included)

ETL / cETL, CE, RoHS pending

PG 2018 | www.anolis.eu

ArcPower[™] 192 Outdoor

The latest addition to the highly succesful range of Anolis ArcPower[™] outdoor products is the ArcPower[™] 192 Outdoor, a 600 Watt DMX power supply with 4 individually controllable zones. IP67 means installation is possible in the widest variety of environments, both DMX and power can be daisy chained for easy installation. Optional CRMX wireless control is also available giving even more flexibility. With an optional input voltage range up to 277V ArcPower[™] 192 Outdoor can bring to life a huge range of landscape/cityscape and facade applications.





TECHNICAL SPECIFICATIONS:

ELECTRICAL

Input Voltage Typical Power Consumption Max Output Current

CONTROL

Interface Protocol Operation Modes Display

PHYSICAL Width y Height y

Width x Height x Depth

Weight

Number of Led Output Zones Maximum Load Per Zone

Total Load

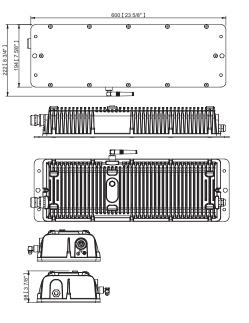
Lighting Effects

DMX Channels DMX Modes Editable Programs Max Cable Length LED Output Connection Finish Options: Mounting Method Protection Factor Cooling System Operating Temperature Range CE: 100-240 V AC 50/60 Hz, US: 100-277 V AC 50/60 Hz 600W +/-10% 350mA or 700mA Per Colour

USITT DMX512, RDM, WIRELESS CRMX (OPTIONAL) DMX, Stand Alone No Display

inches: 23.62 x 7.64 x 3.86 mm: 600 x 194 x 98 lbs: 19.84 kq: 9 Δ RGBW MC - 12 x 10W MC RGBW RGBW - 48 x 1W/3W LEDs 700mA - 48 LEDs – Max. 12 LEDs Per Colour 350mA - 48 LEDs – Max. 12 LEDs Per Colour RGBW MC - 48 x 10W MC RGBW RGBW - 192 x 1W/3W LEDs **RGBW** Colour Mixina Built-in colour macros White Colour Balance Adjusting 12,16,19,4,5 5 2 (Up to 68 Steps Each) 80m Max (350mA). 20m Max (700mA) LiYY 8xAWG22 - 4x 0.5m Long (1.64ft), Chogori IP67 Connector Silver, Black, White, Custom RAL (cost option) 4 Mountina Holes IP67 (IP66 Junction Box), Suitable for wet location Convection Max. +60°C @ Ambient +40°C (+140°F @ Ambient +104°F)

DIMENSIONS mm (in):



CERTIFICATION

Listings

ETL / cETL, CE, RoHS

ACCESSORIES

Junction Box (included) Gasket Cable Grommet M2O (Included) Connector Chogori CGRBDU-08BMMA-SL8001 (Male) IP67 (4pcs, included)

ArcPower[™] 24MC (24V)

Designed to bring to life ArcSource[™] 24MC Submersible lighting fixtures the ArcPower[™] 24MC (24V) uses DMX to provide the colour/dimming control, also with built-in programs accessible by the 4-way digital display allowing for stand alone operation. An IP rating of 66 allows installation in a wide variety of environments.

Multiple fixture installation is made simple as both power and data cabling can be daisy chained, cable runs to fixtures in excess of 50m mean easy location planning. Switchable between 350mA and 700 mA output allows for extra low power consumption if required.



TECHNICAL SPECIFICATIONS:

ELECTRICAL

Input Voltage Typical Power Consumption Max. Output Current LED Output Voltage

CONTROL

Interface Protocol Operation Modes Display

PHYSICAL

Width x Height x Depth

Weight

Number of Led Output Zones Maximum Load Per Zone Total Load Editable Programs Max Cable Length LED Output Connection DMX Connection Power Connection: Mounting Method Protection Factor IK Rating Cooling System Operating Temperature Range

CERTIFICATION

Listings

ACCESSORIES

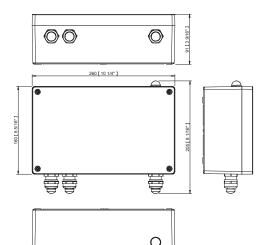
100-277V AC 50/60 Hz 75W (full mode) / 35W (eco mode), (+/- 10%) 700mA (full mode) / 350mA (eco mode) 24V DC

USITT DMX512 DMX, Stand Alone 4-Digit LED, 4 buttons

inches: 10.24 x 7.36 x 3.54 mm: 260 x 160 x 90 lbs: 6.4 kg: 2.9 1 1x ArcSource 24MC Submersible 1x ArcSource 24MC Submersible 3 (Up to 40 Steps Each) 50m (full mode), 100m (eco mode) **Connection Block** Connection Block Connection Block **4** Mounting Holes IP66 / Suitable for wet location IK10 Convection -20°C / +40°C [-4°F / +104°F]

ETL / cETL, CE, RoHS Gasket Cable Grommet M20 (included)











ArcControl



ArcControl[™] SU ► **Pg. 94**





ArcControl™ DU ► Pg. 95

ArcControl[™] 1 ► **Pg. 96**

ArcControl[™] SU

ArcControl[™] SU brings the dimmer switch into the 21st century. The simple glass touch interface is backed by world leading lighting control software which allows creative programming for all types of applications. With 8 built-in scenes and up to 36 dynamic or static scenes, the user can precisely control dramatic scenes. Programable via PC/Mac and connected directly via micro USB the ArcControl[™] SU[™] allows the user complete flexibility. The sleek glass touch interface is both aesthetically pleasing as well as intuitive and easy to use. Via DMX, ArcControl[™] SU is ready to connect to all Anolis systems, keeping the user in complete control. Applications include Architectural, Retail, Domestic, Leisure and Entertainment.

TECHNICAL SPECIFICATIONS:

ELECTRICAL

Input Voltage

CONTROL

Interface Protocol Operation Modes Display

PHYSICAL Width x Height x Depth

Weight

SPECIFICATION PC Requirement

Software Memory Face Colour Mounting Connections DMX Channels Built-In Programs Compatibility Effect Protection Factor

Operating Ambient Temperature

CERTIFICATION

Listings

ACCESSORIES

5-10V DC 0.6A

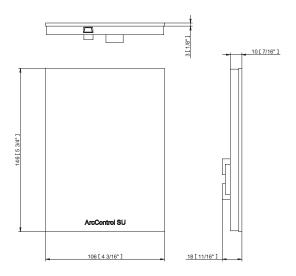
DMX512 Stand-Alone 12 Touch Sensitive Buttons

inch: 5.75 x 4.17 x 0.39 mm: 146 x 106 x 10mm lbs: 0.44 kg: 0.2

Windows, Mac On USB Built-in Rlash Black Wall Mount 8 Dry Contact Trigger Ports, Micro USB 512 Max. 8 Scenes and 170 RGB Fixtures Up To 36 Dynamic or Static Scenes Compatible With Any DMX Fixture or DMX Led Driver Color Changing Effects, Specific Colors IP20 32°F / +113°F (0°C / +45°C)

CE, RoHS 5-10v AC/DC Power Supply





ArcControl DU™

ArcControl[™] DU brings the dimmer switch into the 21st century. The simple glass touch interface is backed by world leading lighting control software which allows creative programming for all types of applications. Multi-room control with 500 scenes and 10 zones allow the user to precisely control dramatic scenes. Programable via PC/Mac and connected directly via micro USB/Ethernet, the ArcControl[™] DU allows the user complete flexibility. The sleek glass touch interface is both aesthetically pleasing as well as intuitive and easy to use. Via DMX, ArcControl[™] DU is ready to connect to all Anolis systems, keeping the user in complete control. Applications include Architectural, Retail, Domestic, Leisure and Entertainment.



TECHNICAL SPECIFICATIONS:

ELECTRICAL

Input Voltage

CONTROL

Interface Protocol Display

PHYSICAL

Width x Height x Depth

Weight

SPECIFICATION

PC Requirement Software Memory Face Colour Mounting Connections DMX Channels Built-In Programs Compatibility Effect Protection Factor Operating Ambient Temperature

CERTIFICATION Listings

ACCESSORIES

6V DC 0.6A

DMX512 (x2) Graphical Color Display, Touch Sensitive Buttons

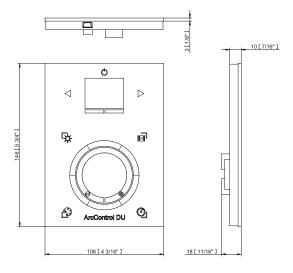
inch: 5.75 x 4.17 x 0.39 mm: 146 x 106 x 10mm lbs: 0.55 kq: 0.247

Windows, Mac On USB MicroSD Card Black, White Wall Mount 8 Dry Contact Ports, Micro USB, Ethernet, RS232, Clock 1024 Max. Up To S0D Scenes, 10 Zones Compatible With Any DMX Fixture or DMX Led Driver Color Changing Effects, Specific Colors, Clock And Calendar IP20 32°F / +113°F (0°C / +45°C)

ETL / cETL, CE, RoHS 6v AC/DC Power Supply



DIMENSIONS mm (in):



PG 2018 | www.anolis.eu

ArcControl[™] 1

The ArcControl[™] 1 is a standard wall mounted playback 512 DMX controller. The compact component size of the electronic heart of the ArcControl[™] 1 means it can be mounted to any standard back box UK/European or USA. LED back-lit front panel with 12 buttons offers adaptable 7 colours colour mixing, dimmer control, and together with 2 built-in programs it provides an easy and convenient controlling option for architectural and small venue installations. Ideal for multipoint controlling environments such as hotel rooms, hallways or stairways.



CE SOHS

TECHNICAL SPECIFICATIONS:

ELECTRICAL

Input Voltage Power Supply

CONTROL

Interface Protocol Control Pre-Set Colours

PHYSICAL

Width x Height x Depth

Weight

SPECIFICATION

Power Connection DMX Connection Built In Programs Mounting

CERTIFICATION

Listings

12V DC 15mA (From ArcPower Drivers) ArcPower Range (Except Rackmount 384)

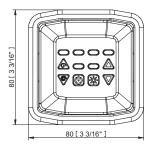
USITT, DMX 512, Dynet 12 Buttons 7 - Red, Green, Blue, Cyan, Magenta, Yellow, White Light Intensity Control

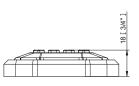
Inches: 3.17 x 3.17 x 0.72 mm: 80.5 x 80.5 x 18.4 lbs: 0.44 kq: 0.2

Self Locking Terminals Self Locking Terminals 2 KU 68 Universal Box

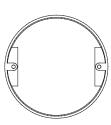
CE, RoHS


DIMENSIONS mm (in):





Universal Box KU 68







Divine 160 RGBW



10980357 Top Hat Divine 160 silver



10980363 C-Clamp Adaptor Divine silver





10980360 Top Hat Divine 60 UV silver



10980363 C-Clamp Adaptor Divine silver



10980358 Half Top Hat Divine 160 silver



10980378 Barn door Module for Divine 160, silver



10980361 Half Top Hat Divine 60 UV silver



10980371 Set of Rubber Feet silver



10980359 Wire Guard/Anti-Glare Divine 160 silver



10980371 Set of Rubber Feet silver



10980362 Wire Guard/Anti-Glare Divine 60 UV silver



10980344 Adaptor incl. Black Glass for Divine UV, silver

PG 2018 | www.anolis.eu

ArcPad Xtreme:



1098 0081 Barn Door Module for ArcPad Xtreme (2 pcs in 1 box)

ArcPad 94 Integral:



1098 0097 Barn Door Module for ArcPad 94 Integral



1098 0087 Top Hat ArcPad Xtreme silver (2 pcs in 1 box)



1098 0088 Half Top Hat ArcPad Xtreme silver (2 pcs in 1 box)



1098 0098 Top Hat Module for ArcPad 94 Integral



1098 0099 Half Top Hat Module for ArcPad 94 Integral

ArcSource 96 Integral:



1098 0094 Barn Door Module for ArcSource 96

1098 0079

Top Hat ArcSource 96 silver



1098 0080 Half Top Hat ArcSource 96 silver



1098 0070 Mounting plate ArcSource 96 Integral silver



ArcPad 48 / Integral:

1098 0090 Barn Door Module for ArcPad 48



1098 0139 Top Hat ArcPad 48 /Integral



1098 0140 Half Top Hat ArcPad 48 /Integral

ArcSource Outdoor 16MC / Integral / Pixel - ArcSource Outdoor 24MC / Integral:



1098 0290 Top Hat ArcSource Outdoor 16MC



1098 0291 Half Top Hat ArcSource Outdoor 16MC



1098 0279 Floor Stand ArcSource Outdoor 16MC



1098 0171 Top Hat ArcSource Outdoor 24MC



1098 0333 Land Spike for ASD 16/24MC



1098 0325 Pole Clamp for ASO 16/24MC, 63-80 mm



1098 0172 Half Top Hat ArcSource Outdoor 24MC



Floor Stand ArcSource Outdoor 24MC

 1098 0329
 1098 0330

 Tenon Adaptor for ASD 16/24MC, 64-80 m
 Tenon Adaptor for ASD 16/24MC, 80-106 mm

1098 0175



1098 0326 Pole Clamp for ASO 16/24MC, 80-105 mm



100

ArcSource Outdoor 48MC / Integral:



1098 0173 Top Hat ArcSource Outdoor 48MC

ArcPad Zoom 48MC:





1098 0174

1098 0235 Floor Stand ArcPad Zoom 48MC



Half Top Hat ArcSource Outdoor 48MC

10980278 Half TopHat ArcPad Zoom 48MC

1098 0176

Floor Stand ArcSource Outdoor 48MC

ArcSource Outdoor 4MC, ArcSource Out 4MC Pixel:

1098 0180 Land Spike 1 ASO 4MC 500mm 1098 0181 Land Spike 2 ASO 4MC 500mm 1098 0183 Land Spike 3 ASO 4MC 500mm 1098 0178 Land Spike 1 ASO 4MC 100mm 1098 0179 Land Spike 2 ASO 4MC 100mm





ArcSource Outdoor 4MC, ArcSource Out 4MC Pixel:



1098 0273 Top Hat ArcSource Outdoor 4MC



1098 0253 Half Top Hat ArcSource Outdoor 4MC



1098 0267 Pipe Clamp for ArcSource Outdoor 4MC, fits 1/2 inch pipe



1098 0294 Floor Stand for Land Spike (flat stand only)

Ambiane RGBW, Ambiane TW, TD, PW



10980386 Anti-Glare Ring Ambiane



for ASO 4MC

10980387 Diffuser GlassFrosted IP54 Ambiane

1098 0258 Adaptor Stand 10 cm



1098 0410 Twin Wall Cover for ASO 4 MC, flat



10980388 Adaptor Ring 230-255mm Ambiane

ArcSource Out 4MC Pixel, ArcDot, ArcDot Flash:



1305 1562 Connector CGRBB-03BMMA-SL8001 (Male)



1305 1563 Connector CGRBB-03BFFA-SL8001 (Female)



1305 1564 Connector T- CGRBA (3-pin)



1006 2330 Terminator Active for ArcDot

102

ArcDot, ArcDot Flash:



1006 2331 Terminator Passive for ArcDot

1305 2264 Cable Connection ArcDot 1m **1305 2179** Cable Connection ArcDot 5m **1305 2105** Cable Connection ArcDot 10m ...other lengths on request



ArcSource 1MC, ArcSource Outdoor 4MC, 24MC, 48MC, ArcLine Outdoor /Optic, ArcLine Mini:

1305 1966 Extension cable CGR8-F/RJ45, L0,25m **1305 1630** Extension cable CGR8-F/RJ45, L3m **1305 1631** Extension cable CGR8-F/RJ45, L7m **1305 1682** Extension cable CGR8-F/RJ45, L15m **1305 1829** Extension cable CGR8-F/RJ45, L20m ...other lengths on request

H5, L0,25m H5, L3m H5, L7m H5, L15m H5, L20m **1305 2187** Extension cable CGR8 F/M, L1m **1305 1630** Extension cable CGR8 F/M, L3m **1305 2084** Extension cable CGR8 F/M, L7m **1305 2059** Extension cable CGR8 F/M, L10m **1305 2156** Extension cable CGR8 F/M, L20m ...other lengths on request





1305 1601 Connector CGRBDU-08BFFA-SL8001



1305 1950 Connector Waterproof cap (fits 1305 1601)



1305 1602 Connector CGRBDU-08BMMA-SL8001



1305 2451 Connector Waterproof cap (fits 1305 1602)

ArcLine Indoor, ArcSource 4MC, ArcSource 12:



1305 0690 Cable splitter 1 to 2, RJ45 (serial conn.)



1305 0691 Cable joint 1-1, RJ45

38

1305 1938 T-Connector Chogori, 8-pin, Screw





1098 0244 Optional Diffuser 50° for ArcPar S1, SB1



1098 0245 Optional Diffuser 62°x46° for ArcPar S1, SB1



1098 0246 Optional Diffuser 70°x48° for ArcPar S1, SB1



1098 0206 Barn door for ArcPar S1, SB1 (white) aperture 157x157mm

ArcPar S1:

1098 0222



Wireless CRMX white

1305 1724

In/Schuko, 2m



Mains Cable PowerCon



Mains Cable PowerCon In/open ended, 2m



1305 1727 Daisy Chain PowerCon In/Out EU, 2m



Mains Cable PowerCon

In/Out US, 2m

1305 1725 Mains Cable PowerCon In/CEE 16A, 2m











1098 0206 Barn door for ArcPar 100 Accessory frame (white)



(white)

1098 0207 Gel Frame for ArcPar 100 (white)



1098 0222 **ROBE Wireless CRMX** white

ArcPar 100:



1098 0217 Diffuser 10° for ArcPar 100 (white)

1098 0218 Diffuser 10° for ArcPar 100 6 pcs (white)



1098 0213 Diffuser 20° for ArcPar 100 (white)

1098 0214 Diffuser 20° for ArcPar 100 6 pcs (white)



1098 0215 Diffuser 40° for ArcPar 100 (white)

1098 0216 Diffuser 40° for ArcPar 100 6 pcs (white)

ArcPix:





1006 2551 Termination Box ArcPix 10

1006 2550 Connection Box ArcPix

ArcCove:





1305 1982 Cable patch ArCove 10cm

1305 2029 Cable patch ArcCove 30cm ...other lengths on request

ArcLink 3 /Optic, ArcLink 4 /Optic:



1305 0860 Connector RJ45 / Termination plug ArcLink 3, grey



1305 0983 Connector RJ45 / Termination plug ArcLink 4, black



1305 1116 Cable patch/10cm - ArcLink **1305 1139** Cable patch/20cm - ArcLink **1305 1140** Cable patch/30cm - ArcLink

ArcLine Outdoor / Optic / Double Outdoor:



1098 0202 Shield for ArcLine Outdoor 1200mm



1098 0231 Shield for ArcLine Outdoor 800mm



1098 0232 Shield for ArcLine Outdoor 600mm

Anolis - Summary sheet of ArcPower™

Туре		Maximum output current per one channel	Maximum load-total	Zones	Maximum load-per zone	Control	Maximum cable lenght
ArcPower		350mA	36LEDs/RGB 42LEDs/RGBW 10 multichips RGBW	1	36LEDs/RGB 42LEDs/RGBW 10 multichips RGBW	DMX 512 / DyNet / RS232	80m
		350mA	72LEDs/RGB 84LEDs/RGBW 20 multichips RGBW	Z	36LEDs/RGB 42LEDs/RGBW 10 multichips RGBW	DMX 512 / DyNet / RS232	80m
	144	350mA	144LEDs/RGB 168LEDs/RGBW 40 multichips RGBW	4	36LEDs/RGB 42LEDs/RGBW 10 multichips RGBW	DMX 512 / DyNet / RS232	80m
	360	350mA	360LEDs/RGB 420LED s/RGBW 100 multichips RGBW	10	36LEDs/RGB 42LEDs/RGBW 10 multichips RGBW	DMX 512 / DyNet / RS232	80m
ArcPower SmartWhite		350mA	36LEDs/white 10 multichips white	1	36LED´s/white 10 multichips white	DMX 512 / DyNet / RS232	80m
		350mA	72LEDs/white 20 multichips white	2	36LED´s/white 10 multichips white	DMX 512 / DyNet / RS232	80m
	144	350mA	144LEDs/white 40 multichips white	4	36LED´s/white 10 multichips white	DMX 512 / DyNet / RS232	80m
	360	350mA	360LEDs/white 100 multichips white	10	36LED´s/white 10 multichips white	DMX 512 / DyNet / RS232	80m
ArcPower-K2		700mA	36LEDs ^{3₩} /RGB 42LEDs ^{3₩} /RGBW 10 multichips RGBW	1	36LEDs [™] /RGB 42LEDs [™] /RGBW 10 multichips RGBW	DMX 512 / DyNet / RS232	20m
		700mA	72LEDs ^{3₩} /RGB 84LEDs ^{3₩} /RGBW 20 multichips RGBW	Z	36LEDs ^{3₩} /RGB 42LEDs ^{3₩} /RGBW 10 multichips RGBW	DMX 512 / DyNet / RS232	20m
ArcPower-K2, SmartWhite		700mA	36LEDs ^{3₩} /white 10 multichips white	1	36LEDs ^{3W} /white 10 multichips white	DMX 512 / DyNet / RS232	20m
		700mA	72LEDs ^{3₩} /white 20 multichips white	Z	36LEDs ^{3W} /white 10 multichips white	DMX 512 / DyNet / RS232	20m
ArcPower 16x6		350mA	16x6LEDs RGB	16	6LEDs RGB	- DMX 512	max 20m per zone, total max 80m on zone 1-8 and max 80m on 9-16
			12x8LEDs RGBW, 12x2 multichips RGBW	12	8LEDs RGBW, 2 multichips RGBW		
ArcPower Rack Unit		350mA	288LED's/RGB 384LED's/RGBW	8	36LED's/RGB 48LED's/RGBW	DMX 512-RDM (remote device mana- gement) / DyNet / ArtNet / RS232	80m
		700mA	288LED's ^{3W} /RGB 384LED's ^{3W} /RGBW	8	36LED´s ^₃ W/RGB 48LED´s ^₃ W/RGBW		20m
ArcPower 48 (for ArcPad 48 only)		420mA-Red 700mA-GBW	48LED´s ^₃ ₩	1	48LED´s ^{₃w}	DMX 512 / RS232	40m
ArcPower 24 Outdoor		350mA	24LEDs (max 6LEDs per colour 6 multichips RGBW	1	24LEDs (max 6LEDs per colour) 6 multichips RGBW	DMX 512	80m
		700mA	24LEDs [™] (max 6LEDs per colour 6 multichips RGBW	1	24LEDs ^{3W} (max 6LEDs per colour) 6 multichips RGBW	DMX 512	20m
ArcPower 48 Outdoor		350mA	48LEDs (max 12LEDs per colour) 12 multichips RGBW	1	48LEDs (max 12LEDs per colour) 12 multichips RGBW	DMX 512	80m
		700mA	48LEDs ^₃ W (max 12LEDs per colour) 12 multichips RGBW	1	48LEDs ^{₃w} (max 12LEDs per colour) 12 multichips RGBW	DMX 512	20m
ArcPower 192 Outdoor		350mA	192LEDs (max 12LEDs per colour) 48 multichips RGBW	4	48LEDs (max 12LEDs per colour) 12 multichips RGBW	DMX 512	80m
		700mA	192LEDs3W (max 12LEDs per colour) 48 multichips RGBW	4	48LEDs3W (max 12LEDs per colour) 12 multichips RGBW	DMX 512	20m
ArcPower 24MC (24V) (for ArcSource 24MC Submersible only)		350mA	6 multichips RGBW	1	6 multichips RGBW	DMX 512	100m
		700mA	6 multichips RGBW	1	6 multichips RGBW	DMX 512	50m

All information subject to change without notice. (*) ETL listing is pending. Fixture currently at US listing laboratory.





ANOLIS is an architectural division of ROBE

HQ: Anolis, Hážovice 2090, 756 61 Rožnov pod Radhoštěm, Czech Republic Factory: Anolis, Palackého 416, 757 01 Valašské Meziříčí, Czech Republic, Tel: +420 571 751 500, Fax: +420 571 626 337, E-mail: info@anolis.eu

North America: Anolis Lighting, 12349 SW 53rd Street, Suite 202, Cooper City, Florida 33330, USA, Tel.: 1-844-426-6547, Email: info@anolislighting.com UK: Anolis UK, 3 Spinney View, Stone Circle Road, Round Spinney Industrial Estate, NN3 8RF, Northampton, United Kingdom, Tel.: 01604 741000, Email: info@anolis.co.uk France: Anolis France | ZI Paris Nord 2 | Bâtiment Euler | 33, rue des Vanesses | 93420 Villepinte | Tel.: +33 1 48 63 84 81 | Fax: +33 1 48 63 84 87 | E-mail: info@robelighting.fr Germany: Anolis Germany, Carl-Zeiss-Ring 2185737, Ismaning, Germany, Tel.: +49 89 9993 9090, Fax: +49 89 9993 9091, E-mail: info@robelighting.de Asia and Pacific: Anolis Asia Pacific, 12 New Industrial Road, #02-05 Morningstar Centre, S-536202, Singapore, Tel.: +55 6280 8558, Email: asiapacific@anolis.eu Middle East: Anolis Middle East, Al Asmawi Building DIP, Office Nbr 507 5th floor, Po Box: 391 898, Dubai, UAE, Tel.: +971 4 885 3223, Email: middleeast@anolis.eu

March 2018

anolis.eu | anolislighting.com